Risk Assessment:

•••••

ACACIA SALIGNA

Prepared by: Etienne Branquart (1), Vanessa Lozano (2) and Giuseppe Brundu (2)

(1) [ebranquart@gmail.com]

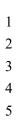
(2) Department of Agriculture, University of Sassari, Italy [gbrundu@uniss.it]

Date: first draft 01st November 2017

Subsequently Reviewed by 2 independent external Peer Reviewers: Dr Rob Tanner, chosen for his expertise in Risk Assessments, and Dr Jean-Marc Dufor-Dror chosen for his expertise on *Acacia saligna*.

Date: first revised version 04th January 2018, revised in light of comments from independent expert Peer Reviewers.

Approved by the IAS Scientific Forum on 26/10/2018





10	Contents	
11	Summary of the Express Pest Risk Assessment for Acacia saligna	4
12	Stage 1. Initiation	6
13	1.1 - Reason for performing the Pest Risk Assessment (PRA)	6
14	1.2 - PRA area	6
15	1.3 - PRA scheme	6
16	Stage 2. Pest risk assessment	7
17	2.1 - Taxonomy and identification	7
18	2.1.1 - Taxonomy	7
19	2.1.2 - Main synonyms	8
20	2.1.3 - Common names	8
21	2.1.4 - Main related or look-alike species	8
22	2.1.5 - Terminology used in the present PRA for taxa names	9
23	2.1.6 - Identification (brief description)	9
24	2.2 - Pest overview	9
25	2.2.2 - Habitat and environmental requirements	10
26	2.2.3 Resource acquisition mechanisms	12
27	2.2.4 - Symptoms	12
28	2.2.5 - Existing PRAs	12
29	Socio-economic benefits	13
30	2.3 - Is the pest a vector?	14
31	2.4 - Is a vector needed for pest entry or spread?	15
32	2.5 - Regulatory status of the pest	15
33	2.6 - Distribution	17
34	2.7 - Habitats and where they occur in the PRA area	22
35	2.8 - Pathways for entry	24
36	2.9 - Likelihood of establishment in the natural environment in the PRA area	25
37	2.10 - Likelihood of establishment in managed environment in the PRA area	26
38	2.11 - Spread in the PRA area	26
39	2.11.1 - Natural spread	26
40	2.11.2 - Human-mediated spread	27
41	2.12 Impact in the current area of distribution	28
42	2.12.1 - Impacts on biodiversity	28
43	2.12.2 - Impact on ecosystem services	29
44	2.12.3 - Socio-economic impact	31
45	2.13. Potential and actual impact in the PRA area	32
46	2.14 Identification of the endangered area	34
47	2.15 Climate change	34

48	2.15.1 - Define which climate projection is being used from 2050 to 2100	35
49	2.15.2 - Components of climate change considered most relevant for A. saligna	36
50	2.15.3 - Influence of projected climate change scenarios on A. saligna	36
51	2.16 - Overall assessment of risk	37
52	Uncertainty	38
53	Remarks	38
54	2.21 – REFERENCES	39
55	Appendix 1. Relevant illustrative pictures (for information)	51
56	Appendix 2. Biological traits and soil factors for Acacia saligna subspecies	55
57	Appendix 3. Impact of Australian acacias on ecosystem functioning and services	57
58	Appendix 4. Projection of climatic suitability for Acacia saligna establishment	59
59	4.1 - Aim	59
60	4.2 - Data for modeling	59
61	4.4 – Results: current climate	63
62	4.5 – Results: future climate projection	63
63		

- 64
- 65

66 Acknowledgements

67

The authors are enormously grateful to Daniel Chapman who shared his experience and modelling skills in order to define the area suitable for *Acacia saligna* establishment in Europe under current and future climates. They also want to thank Brian van Wilgen and Jean-Marc Dufour-Dror for the information they provided concerning the impact, the public perception and the management of this exotic tree in South Africa and Israel, respectively. Useful comments and suggestions were also provided on a previous version of this text by Robert Tanner and two anonymous peer reviewers.

15

76

Summary of the Express Pest Risk Assessment for Acacia saligna

79

80 **PRA area:** European Union excluding outermost territories

81

82 Main conclusions

83 The results of the PRA show that A. saligna poses a high risk to the endangered area within the European 84 Union under current climate (i.e. significant parts of the Mediterranean Biogeographical region, but also 85 countries along the Atlantic and the Black sea coasts for the 'pruinescens' subspecies), with a low 86 uncertainty (figure 5 in Appendix 4). Impacts in the current introduced range are high, and although the 87 risk of further introduction in the European Union is considered as low, there is a moderate perceived risk of spread from established populations, facilitated by water and movements of soils contaminated by 88 89 seeds or fragments of root suckers. Furthermore, the endangered area is likely to increase a lot during the 90 coming decades due to climate change (figure 6 in Appendix 4).

91 Entry and establishment

92 A. saligna is already established in the endangered area within the European Union. It is a widespread IAS in the coastal areas of Cyprus, Italy, Portugal and Spain; it is also recorded from 93 Croatia, France, Greece and Malta, but on a more sporadic basis. A. saligna is still absent from 94 Bulgaria, Slovenia and Romania, although appropriate climatic conditions and habitats are 95 encountered. The risk of further entry into the region as seeds and plant for planting is considered low 96 97 with a low uncertainty. The potential for establishment in both the natural and managed environment is 98 high with a low uncertainty. This potential is known to be favoured by fire and soil disturbance that create 99 suitable conditions for germination (breaking seed dormancy) and establishment of seedlings of A.

100 saligna.

101 **Potential impacts in the PRA area**

102 Impacts on biodiversity are likely to be similar in the PRA area as to those documented in the current area 103 of distribution (high with a low uncertainty). In Cyprus, Italy, Malta and Portugal, *A. saligna* forms 104 extensive dense stands which can exclude most native plant species and change community composition, 105 especially in coastal sand dune and riparian ecosystems. Impacts on several Red Data Book species in the 106 EU are expected such as for *Aegilops bicornis, Anchusa crispa* subsp. *maritima* and *Anthyllis hermanniae* 107 subsp. *brutia*.

- 108 Impacts on ecosystem services will be similar to those seen in the current area of distribution (high with a 109 moderate uncertainty). *A. saligna* persistently transforms ecosystems and their disturbance regime 110 through reinforcing feedback processes. It affects provisioning (reduction of surface runoff and soil water 111 reserves), regulating and supporting (modification of nutrient cycling and soil properties) and cultural
- 112 services (reduction of aesthetic and recreational landscape quality). It may also increase fire intensity and 113 frequency under extreme climatic conditions.
- Socio-economic impacts will be similar in the PRA area as to those seen in the current area of distribution (high with moderate uncertainty), due e.g. to the very high costs caused by a strong hydrological impact
- 116 (loss of water provision) and its long-term management.

117 Climate change

- 118 Climate change scenario RCP8.5 is predicted to increase suitability dramatically and to cause a strong
- 119 expansion of the endangered area within the European Union. Major parts of the Mediterranean, Black
- 120 Sea, Atlantic and Continental biogeographical regions will be at risk for all the different subspecies; it is
- 121 also predicted that the '*lindleyi*' and the '*pruinescens*' subspecies will be able to establish in a wider
- 122 range, including a larger part of the Continental biogeographical region and most of the Pannonian
- 123 biogeographical region (see figure 6 in Appendix 4). Climate change is also expected to alter the

- 124 geographic distribution of wildfire, a process that could promote further establishment of Acacia saligna
- 125 close to plantations and invaded sites.

126 Socio-economic benefits

While the plant is traded as an ornamental, as forestry species or for other uses including honey production, the value it currently generates within the European Union is limited and benefits it produces are unlikely to exceed the cost of negative impacts it causes. Moreover, alternative species are available. Future profits generated by biomass production on marginal soils are expected to be limited due to suboptimal growth conditions and accompanied by high profitability uncertainty.

132 Phytosanitary risk for the *endangered area*: HIGH

133 Level of uncertainty of assessment: LOW

134 *Other recommendations:*

With the exception of South Africa, very limited efforts have been conducted in the invaded range and in the European Union to distinguish among the different subspecies or variants described for *Acacia saligna*. Other Australian acacia species (e.g. *A. dealbata, A. longifolia, A. mearnsii* and *A. melanoxylon*) are introduced and planted for various purposes within the European Union and some of them are reported to colonise natural environments. An accurate assessment of their invasiveness should be conducted before further use.

Express Pest Risk Assessment

143ACACIA SALIGNA144Prepared by: Etienne Branquart (1), Vanessa Lozano (2) and Giuseppe Brundu (2)145(1) [ebranquart@gmail.com]146(2) Department of Agriculture, University of Sassari, Italy [gbrundu@uniss.it]147Date: first draft 01st November 2017148Date: first revised version 04th January 2018149

Stage 1. Initiation

150 **1.1 - Reason for performing the Pest Risk Assessment (PRA)**

Acacia saligna (Labill.) H.L.Wendl s.l.¹, (Coojong wattle) is considered the most widely planted non-151 timber woody species for multiple purposes including afforestation/reforestation, ornamental use and soil 152 153 protection, but also for fuelwood, charcoal, fodder, tannin and biomass production and other uses (Maslin 154 and McDonald, 2004; Griffin et al., 2011; Kull et al., 2011). This evergreen species covers an estimated 155 600,000 hectares worldwide and has been widely cultivated within and outside its native range also in 156 Australia (Maslin and McDonald, 2004; Griffin et al., 2011). However, it is considered an invasive alien species in several regions in the world characterized by Mediterranean-type climate, such as parts of 157 Australia, Algeria, Chile, Cyprus, Israel, Italy, Kenya, Morocco, Portugal, South Africa and Spain where 158 159 it causes strong and persistent impacts on biodiversity and ecosystem services (e.g., Thompson et al., 2015). Similarly, within the European Union, A. saligna has been introduced in a significant number of 160 Member States. It is often considered invasive and many LIFE projects are actively promoting local 161 eradication and control of A. saligna in protected areas to restore native plant communities or endemic 162 and endangered native species. Therefore, the present PRA aimed to collect and analyse information on 163 164 the invasive risk of further introduction and spread of A. saligna in the PRA area, i.e. in the European Union as defined in the framework of the Regulation (EU) No. $1143/2014^2$. 165

166 **1.2 - PRA area**

167 The PRA area being assessed is the European Union, as defined in the framework of the Regulation (EU)168 No. 1143/2014.

169 **1.3 - PRA scheme**

This Express Pest risk assessment document follows EPPO Standard PM 5/5(1) Decision-Support 170 Scheme for an Express Pest Risk Analysis, with modification and integrations for section 12 and section 171 172 15, to take into account the criteria for risk assessment required by the Reg. (EU) No. 1143/2014 (see Roy 173 et al. 2014, Invasive alien species – framework for the identification of invasive alien species of EU 174 concern. ENV.B.2/ETU/2013/0026 and Roy et al., 2017). This amended scheme has been utilised during 175 the LIFE project IAP-RISK (http://www.iap-risk.eu/) on sixteen alien plants; it is not yet an EPPO 176 standard, but it is under consideration to be formally approved as such. The authors of this PRA consider this scheme as reliably suitable to fulfil all the requirements of the Reg. (EU) No. 1143/2014. The 177 biogeographical regions are herewith considered according to the official delineations used in the Habitats 178 Directive (92/43/EEC) and for the EMERALD Network set up under the Convention on the Conservation 179 180 of European Wildlife and Natural Habitats (Bern Convention).

 $^{^{1}}$ (*s.l.* = sensu lato - in the broad sense), *Cf.* sections 2.1.1 – 2.1.5 for details.

² Regulation (EU) No. 1143/2014 of the European Parliament and of the Council of 22 October 2014 on the prevention and management of the introduction and spread of invasive alien species.

Stage 2. Pest risk assessment

183

- 184 **2.1 Taxonomy and identification**
- 185

186 **2.1.1 - Taxonomy**

187

Kingdom	Plantae	
Subkingdom	Tracheobionta (Vascular plants)	
Superdivision	Spermatophyta (Seed plants)	
Division	Magnoliophyta (Flowering plants)	
Class	Eudicotyledons	
Subclass	Fabids	
Order	Fabales Bromhead, Edinburgh New Philos. J. 25: 126. (1838)	
Family	Fabaceae Lindl., Intr.Nat.Syst.Bot. Ed. 2: 148 (1836), nom. cons. = Leguminosae Juss., nom. cons Leguminosae, LPWG (2017)	
Subfamily	umily <i>Caesalpinoideae – Acacia</i> clade, LPWG (2017)	
Genus	Acacia Mill. s.l, Gard. Dict. Abr. ed. 4 (1754), nom. et typ. cons.	

188

189 Acacia saligna (Labill.) H.L.Wendl., Comm. Acac. Aphyll. 26. 1820 (Family Leguminosae, LPWG, 190 2017) is a native (endemic) Western Australian very polymorphic species (Maslin, 1974) with a 191 widespread but naturally patchy distribution currently circumscribed by four to five informal subspecies 192 (Millar et al., 2010; WorldWideWattle ver. 2, 2017). The accepted name is based on Mimosa saligna Labill., Nov. Holl. Pl. 2: 86, t. 235. 1806 (basionym). The lectotype for the name was selected by B.R. 193 194 Maslin (1974) among the samples collected by Labillardiere and stored at the herbarium of Florence, Italy 195 (FI). The specimen selected as lectotype represents the taxon later described as *Acacia cyanophylla* Lindl. 196 (Edwards's Botanical Register 25 1839 Misc. 45, Misc. 45, No. 64) which is therefore a taxonomic 197 synonym (homotypic synonym) of A. saligna.

198 As a result of its polymorphism, four genetic lineages or subspecies have been described, consistent with 199 the morphological groupings of the species complex: Acacia saligna (Labill.) H.L.Wendl. subsp. saligna 200 (autonym), Acacia saligna (Labill.) H.L.Wendl. subsp. stolonifera M.W.McDonald & Maslin ms, Acacia 201 saligna (Labill.) H.L.Wendl. subsp. pruinescens M.W.McDonald & Maslin ms [and Acacia saligna (Labill.) H.L.Wendl. subsp. lindleyi (Meisn.) M.W.McDonald & Maslin ms (Maslin et al., 2006; 202 203 https://florabase.dpaw.wa.gov.au/). These four subspecies can be distinguished by a combination of morphological differences including phyllode appearance, the shape of the inflorescence bud, the length 204 of racemes and the diameter, colour and number of flower heads (M. McDonald personal communication, 205 206 in Millar et al. 2011). According to this morphological grouping of the species complex, each subspecies is geographically associated with a particular ecological habitat as described in the pest overview section 207 208 (Section 2.2) (Thompson et al., 2011, 2015). The taxonomy and nomenclature of Acacia saligna s.l. is 209 under ongoing revision in Australia. At the same time, the concept of 'variant' is found in the scientific

- 210 literature and in technical reports, or in provenance trials. Importantly, (1) subsp. *lindleyi* is also referred
- to as the 'typical' variant; (2) subsp. *pruinescens* is referred to as the 'Tweed River' variant; (3) subsp. saligna is referred to as the 'cyanophylla' variant and (4) subsp. stolonifera is referred to as the 'forest'
- 213 variant (Maslin *et al.* 2011) (Table 2, Section 2.2.2).
- 214 Genetic divergence is evident between these subspecies (Millar *et al.*, 2012 and references cited therein),
- 215 which encompass a wide range of morphological variation and show a high degree of morphological
- 216 plasticity. Natural hybridization is uncommon in Australia due to the disjunct distribution of populations
- and limited areas of natural sympatry of the subspecies but has been confirmed in mixed plantations using
- 218 molecular markers (Millar *et al.*, 2012 and references cited therein). The *A. saligna* subspecies can be 219 distinguished by a combination of morphological differences including phyllode appearance, the shape of
- the inflorescence bud, the length of racemes and the diameter, colour and number of flower heads (Millar
- *et al.*, 2008b and references cited therein); however, these characteristics can only be assessed when
- 222 plants are suitably mature and only while plants are developing buds or flowering (Millar et al., 2008b
- and references cited therein). The subspecies of *A. saligna* display variation in key traits, such as seed set,
- fecundity and suckering (Millar *et al.*, 2008b and references cited therein) that are all important aspects to consider both for the identification and for assessing the invasion risk and the phytosanitary measures.
- These four informal subspecies were recently and tentatively reclassified into three major subspecies lineages: subsp. *lindleyi*, 'subsp. *pruinescens* + subsp. *saligna*' and subsp. *stolonifera* (Maslin *et al.*, 2011; Millar *et al.*, 2011;). However, according to the inflorescence characters Maslin *et al.* (2011), have proposed also only two-groups ('subsp. *pruinescens* + subsp. *saligna*' and 'subsp. *lindleyi* + subsp. *stolonifera*'). As a result, the identification of *A. saligna* subspecies is challenging (Le Houerou and Pontanier, 1987; Maslin and McDonald, 2004; Millar *et al.*, 2008b; Millar *et al.*, 2011).
- 232 Finally, Acacia provincialis was described from cultivated material and was said by its original authors to
- 233 represent a hybrid between A. retinodes and A. cyanophylla (= A. saligna); having inspected these
- 234 original specimens Maslin & McDonald (2004) state that they appear to be A. retinodes 'swamp' variant;
- these authors in fact consider very unlikely that hybrids between *A. retinodes* and *A. saligna* would
 naturally occur.
- 237

238 **2.1.2 - Main synonyms**

- 239 The main synonyms have been retrieved from the web site "The Plant List³", as follows:
- 240 Mimosa saligna Labill., Nov. Holl. Pl. 2: 86, t. 235 (1807) (basionym);
- 241 Acacia bracteata Maiden & Blakeley, Roy. Soc. W. Australia 13: 18, t. 10, figs 7–11 (1928);
- 242 Acacia cyanophylla Lindl., Edward's Bot. Reg. 25: Misc. 45 (1839);
- 243 Acacia lindleyi Meissner, in J.G.C.Lehmann, Pl. Preiss. 1: 14 (1844);
- 244 Racosperma salignum (Labill.) Pedley, Austrobaileya 2: 355 (1987).
- 245

246 **2.1.3 - Common names**

- Coojong wattle, golden-wreath wattle, orange wattle, blue-leafed wattle, Port Jackson willow; Acacia
 azul (Spanish) Akacja (Maltese); Acacia saligna (Italian); Mimosa bleuâtre (French).
- 249

250 2.1.4 - Main related or look-alike species

A. saligna has no known close relatives in the European Union, but it resembles, superficially, a number of other introduced *Acacia* species including *A. pycnantha* (Maslin, 1974), however the latter is distinguished by its stouter raceme axes and peduncles, its prominently tapered phyllode bases, it smaller pulvinus, and its smaller glands. In its growth habit, phyllode morphology, glabrous raceme, and large

³ http://www.theplantlist.org/tpl1.1/record/ild-591 [Accessed 15 December 2017].

255 flower heads, A. saligna superficially resembles A. amplices B.R.Maslin; however, the flowers, legumes,

and seeds of these two species are quite different. Finally, *A. saligna* can be occasionally confused with *A.*

microbotrya Benth. and *A. rostellifera* Benth. (Maslin, 1974). It might also be superficially confused with *Acacia retinodes* Schltdl. Importantly, *A. pycnantha* (native to Australia) is considered invasive in many

259 Acacta retinodes Schildi. Importantly, A. pychanina (native to Adstrand) is considered invasive in many 259 Mediterranean countries, including Italy (e.g., Giovanetti et al., 2015) thus it should not be considered as

- 260 a substitute species.
- 261

262 2.1.5 - Terminology used in the present PRA for taxa names

In the present PRA the terms "*Acacia saligna*" and/or "*Acacia saligna* s.l." (s.l. = *sensu lato* - in the broad sense) (also abbreviated as *A. saligna*) both indicate the species complex, i.e. the whole group of subspecies (or lower taxa, such as, e.g. cultivated varieties, cultigens and provenances) that have been described for the entity *Acacia saligna* (Labill.) H.L.Wendl., Comm. Acac. Aphyll. 26. 1820⁴. Whenever the PRA refers to a subspecific entity (*cf.* section 2.1.1), its full name is reported. The present PRA addresses the risk posed by *Acacia saligna* s.l.

269

270 **2.1.6 - Identification (brief description)**

271 The following description has been retrieved from the web site "Flora of Australia On Line"⁵.

Evergreen bushy shrub or tree mostly 2–6 (10) m high. Bark grey. Branchlets often pendulous, normally 272 slightly flexuose, often pruinose (especially when young), glabrous. Phyllodes often pendulous, variable 273 274 in shape and size, linear to lanceolate, straight to falcate, 7-25 cm long, (2-) 4-20 mm wide, often larger 275 towards base of plant, green to glaucous, glabrous, with prominent midrib, finely penninerved (absent on 276 very narrow phyllodes); gland \pm disciform, 1–2 mm wide, 0–3 mm above pulvinus; pulvinus mostly 1–2 mm long, coarsely wrinkled. Inflorescences mostly 2-10-headed racemes, enclosed when young by 277 278 imbricate bracts, with bract scars evident at anthesis; raceme axes mostly 3-30 mm long, glabrous; 279 peduncles 5-15 mm long, glabrous; heads globular, mostly 7-10 mm diam. at anthesis and 25-55-280 flowered, golden. Flowers 5-merous; sepals c. 4/5-united. Pods linear, flat, shallowly constricted between seeds, 8–12 cm long, 4–6 mm wide, thinly coriaceous, glabrous. Seeds longitudinal, oblong to slightly 281 282 elliptic, 5–6 mm long, shiny, dark brown to black; aril clavate.

283

284 **2.2 - Pest overview**

285 **2.2.1 - Introduction**

286 Acacia saligna is an evergreen shrub or small tree which grows to a height of 2-6 (10) m (Maslin, 1974; Degen et al., 1995; Virtue and Melland, 2003), native and endemic to Western Australia. It is a fast-287 288 growing species characterized by both clonal propagation and sexual reproduction; it is well adapted to semiarid environments and is fire-resilient. A. saligna has a mixed mating system, preferential 289 290 outcrossing, but also with a certain level of selfing (George et al., 2008). Under cultivation, it tends to 291 have a short lifespan: typically, less than 10 years and in some instances less than 5 years in Australia 292 (World Wide Wattle 2017⁶). However, an average lifespan of 30-40 years has been reported for South 293 Africa (Milton and Hall, 1981 as reported in Wood and Morris, 2007) The age of the flowering is two-294 three years. A. saligna has bright and dense yellow, globular flowerheads with a generalist floral 295 morphology. Flowers are visited most frequently by bees, wasps, flies and beetles (Gibson et al., 2013). 296 Actually, the fundamental floral morphology shared by all Australian acacias identifies a generalist 297 entomophilous pollination syndrome as it provides accessible floral rewards to almost any insect visitor 298 (Gibson et al., 2011).

⁴ Acacia saligna was described by Wendland, Heinrich Ludwig, in 1820 in "Commentatio de Acaciis Aphyllis. Hannoverae", vol. 4, pp. 26-27.

⁵ http://www.anbg.gov.au/abrs/online-resources/flora/redirect.jsp

⁶ http://worldwidewattle.com/infogallery/projects/saligna.php [Accessed 19 December 2017].

299 *A. saligna* s.l. flowers from (August) September to October (November) in the native range (Henderson, 2001; Australia Florabank 2017^7). Flowering periods in the invaded range are reported in the following

- 300 2001;301 table:
- 302
- 303 Table 1: Flowering periods reported from the invaded range of *Acacia saligna*.
- 304

Location	Flowering period	Source
Chile (alien range)	July - October	Perret <i>et al.</i> (2001)
Italy, Sicily (alien range)	March - May	http://www.dipbot.unict.it/orto-botanico/scheda.aspx?i=356
Spain (alien range)	March - May	Flora Iberica – Paiva (1999)
South Africa (alien range)	August - September	Milton and Moll (1981)

305 Field observations in Portugal reported more hermaphrodite and male flowers which are easily identified

306 by the presence or absence of a well-developed pistil. A. saligna showed lower investment in flower head

307 production (despite the higher number of flowers per flower head) and the fecundity of all ovules in a

308 flower is rare (e.g. mostly had only one seed per pod) (Correia *et al.*, 2014).

309 The maximum recorded value of annual seed rain of Acacia saligna in the invaded range (South Africa) is

310 5,443 seeds/m² (Milton and Hall, 1981 as reported by Richardson and Kluge, 2008). The vast majority of

311 the seeds are added to the seed bank where they remain dormant until the testa is damaged or weathered

sufficiently to be permeable to water and germinate (Milton and Hall, 1981). As a result, the maximum

recorded value of seed bank of *A. saligna* in South Africa is 46,000 seeds/m² (Holmes *et al.*, 1987 as

reported by Richardson and Kluge, 2008). In **Cyprus**, as reported in the final Report of the project LIFE12 NAT/CY/000758⁸, several samples (25 x 25 cm) were taken from soil in three layers. The

average number of seeds per square meter at the soil surface was estimated to be 1,648 seeds, at 0-10 cm

depth was 2,160 seeds and at 10-20 cm was 400 seeds.

As for many *Acacia* species, seed biology syndromes are largely shaped by fire driven ecosystems that are present throughout much of Australia and the introduced range (Mediterranean-type climate regions). Fire-adaptive traits include: production of large quantities of hard-coated, heat-tolerant and long-lived seeds with the capacity for long dormancy in the soil (even for decades); stimulation of germination by heat and/or smoke; seed dispersal and burial by ants (Holmes, 1989, 1990b; Richardson and Kluge, 2008;

323 Le Maitre *et al.*, 2011; Dufour-Dror, 2012).

324 Fire is a key part of the life cycle of A. saligna. Fire stimulates seed germination in several invasive

acacias such as *A. melanoxylon*, *A. dealbata* and *A. saligna* (García *et al.*, 2007; Lorenzo *et al.*, 2010a;
Wilson *et al.*, 2011). On the contrary, the plant itself is absolutely fire sensitive, although resilient thanks

327 to vegetative resprouts.

328

329 2.2.2 - Habitat and environmental requirements

330 In the native range *Acacia saligna* s.l. is widespread and often locally abundant and occurs principally in 331 dry sclerophyll forest or temperate woodlands (Hall and Turnbull, 1976). In south-east Australia, A.

saligna s.l. has established in coastal scrublands, grassy woodlands, heathlands, warmer moist forests and

333 riparian areas (Muyt, 2001). However, according to the morphological groupings of the species complex

⁷ http://www.florabank.org.au/lucid/key/species%20navigator/media/html/Acacia_saligna.htm [Accessed 22 December 2017].

⁸ Final Report Covering the project activities from 01/09/2013 to 28/02/2017, Reporting Date, 28/02/2017, LIFE-RIZOELIA: Improving the conservation status of the priority habitat types *1520 and *5220 at the Rizoelia National Forest Park (http://www.life-rizoelia.eu/).

- 334 (see table 2), each subspecies is geographically associated with a particular habitat type: *A. saligna* subsp.
- *lindleyi* (watercourses, sand dunes, coastal plains), subsp. *pruinescens* (deep soil in swamp-like areas), A.
 saligna subsp. *saligna* (coastal plains) and A. *saligna* subsp. *stolonifera* (watercourses and forest-like areas) (Thompson et al., 2011).
- 338
- Table 2. An assessment of traits considered important from a domestication perspective for the *Acacia saligna* variants, based on observations from natural populations in native range (McDonald *et al.*, 2007).
- 341

	A. saligna subsp. lindleyi	A. saligna subsp. pruinescens	A. saligna subsp. saligna	A. saligna subsp. stolonifera
Variants	'Typical'	'Tweed River'	'Cyanophylla'	'Forest'
Size	Low-tall	Low-tall	Tall	Low-tall
Biomass production	Poor-good	Fair-good	Excellent	Poor-good
Coppicing ability	Poor-good	Fair	Excellent	Fair
Suckering ability	Weak-moderate	Strong	Weak-moderate	Strong
Lowest minimum t°	0 °C	-5 °C	-4 °C	-4 °C

343 As noted by Doran and Turnbull (1997) and Hobbs et al. (2009), A. saligna s.l. occurs on many soil 344 types, especially deep poor and calcareous sands, but also on moderately heavy clays. In its natural 345 habitat, the species is normally found near water courses and other wet areas. It mainly grows on coastal sand plains but extends to a wide variety of situations from swampy sites and river banks to small or 346 347 rocky hills (often granitic) (Groves, 1994). Simmons (1981) reported that A. saligna tolerates alkaline and 348 saline soils and a grows under a wide range of soil water regimes. However, its ability to fix nitrogen and 349 its growth performances are greatly reduced by drought (< 350 mm annual precipitation), water-logging 350 and shading (Nakos, 1977; NAS, 1980a; Maslin and McDonald, 2004; Hobbs et al., 2009).

351 In its natural range within south-western Australia, *A. saligna* grows under a Mediterranean climate type,

352 with a mean annual temperature range between 11 and 23 °C, minimum temperature range between 2 and

353 10 °C and maximum temperature range between 25 and 35 °C. The long-term average rainfall is 580 mm,

with a range of 240 to 1160 mm, falling mostly in the winter months (Maslin and McDonald, 2004;

355 Hobbs *et al.*, 2009).

In its introduced range, *A. saligna* is reported as established (i.e., naturalised⁹) in many semi-natural habitats within Mediterranean-type regions all over the world, such as riparian habitats, shrublands, fynbos (South Africa), forests, grasslands and sand dunes (Le Maitre *et al.*, 2000; Hadjikyriakou and Hadjisterkotis, 2002; Lorenzo *et al.*, 2010a; Del Vecchio *et al.*, 2013; Hernández *et al.*, 2014; Lazzaro *et al.*, 2014; Celesti-Grapow *et al.*, 2016: Souza-Alonso *et al.*, 2017).

Soil and climatic preferences observed in the introduced range are close to those described from the native range (Hobbs *et al.*, 2009; Thompson *et al.*, 2011). It has however been often planted in more arid conditions that those encountered in its native range, as it is the case in North Africa. In those conditions, *A. saligna* is reported to have a lower capacity to sucker and make dense thickets; its invasiveness and

365 competitiveness are reduced by suboptimal growth conditions and possibly also absence of fire

 $^{^{9}}$ Naturalised = capable of establishing a viable population and spreading in the environment under current conditions and in foreseeable climate change conditions at least in one biogeographical region shared by more than two Member States (*sensu* Art. 4.3.b., Reg. EU No. 1143/2014).

- 366 perturbation (Tiedeman and Johnson, 1992; Le Houerou, 2000; Derbel et al., 2009; Amrani et al., 2010;
- 367 Reubens *et al.*, 2011; Wilson *et al.*, 2011).
- 368

369 2.2.3 Resource acquisition mechanisms

370 A. saligna is especially competitive because of faster root and shoot growth amongst the group of Australian acacia species (Witkowski, 1994; Atkin et al., 1998). In South African fynbos and in 371 Australian drylands, it was shown to grow taller and faster than native vegetation due to very efficient 372 373 resource acquisition mechanisms. It develops horizontal roots up to 12 m long as well as vertical roots 374 that reach depths of 3.5 m, and up to 16 m in sandy habitats; its roots penetrate earlier and deeper in the soil profile than most other plants (Witkowski, 1991a; Musil, 1993; Dufour-Dror, 2012; Knight et al., 375 2002). It also has efficient mycorrhizal and N_2 -fixing symbioses that allows it to easily colonise nutrient 376 377 poor soils (Hoffman and Mitchell, 1986; Musil, 1993; Stock et al., 1995). Furthermore, sclerophylly and plant ability to remobilize limiting nutrients enable efficient nutrient conservation (Witkowski, 1991b; 378 379 Morris *et al.*, 2011).

Field observations and laboratory experiments suggest that *A. saligna* also releases persistent allelopathic compounds in the soil from fallen leaves and flowers, plant leachates or root exudates (e.g. low vegetation cover and strong decrease of *Artemisia monosperma* plants in the vicinity of the tree) as also observed for

383 other acacia species (El-Bana 2008, Abd El-Gawad and El-Amier, 2015).

384 2.2.4 - Symptoms

385 One of the primary symptoms of A. saligna in the non-native ranges is the tendency to make dense and 386 persistent thickets and to cause a reduction in the species richness, native species cover, and changes in community structure (e.g., Holmes and Cowling, 1997; Richardson et al., 1989). In many cases, the 387 formation of dense stands occurs close to existing plantations with A. saligna, or can be the result of 388 389 wildfires (Musil, 1993; Holmes and Cowling, 1997) or even prescribed fires. A. saligna not only 390 outcompetes indigenous plant species by growing faster and taller, but it also transforms the environment 391 by creating shady canopy cover and by altering soil properties through a combination of fixing nitrogen 392 and its high input of leaf litter (Witkowski 1991; Holmes and Cowling, 1997). Dense litter layers under 393 acacias also prevent native seed contact with the soil (Appendix 1, Figure 7). With a smaller proportion of 394 seeds in the seed bank, many native species might regenerate poorly after a fire in comparison to A. 395 saligna.

396

2.2.5 - Existing PRAs

398 Australia: Melland and Virtue (2002) applied the Animal and Plant Control Commission (APCC) Weed 399 Assessment Scoresheet (Virtue, 2000) was used to rank the potential weed threats of A. saligna to native vegetation in the seven regions of South Australia. Scoresheet consists of a series of multiple choice 400 401 questions, grouped into three criteria; Invasiveness, Impacts and Potential Distribution. Scores for the 402 criteria (each ranging from 0 to 10) are then multiplied to give a Weed Importance score. On a state-wide 403 scale, A. saligna scored a very high weed risk to native vegetation. More precisely, A. saligna poses a 404 very high weed risk in the Eyre, Northern Agricultural Districts, Mt. Lofty Ranges/Metro and South East 405 regions. The species poses a high weed risk in the Murray Darling Basin, and a negligible risk in the other 406 regions, due to poor climate matches. In addition, A. saligna features among the most invasive garden 407 plants in each state, territory and the whole of Australia that were available for sale in NSW in 2006 408 according to Coutts-Smith and Downey (2006). In Australia, 43 native acacias are naturalised beyond 409 their native range (Adair, 2008).

- 410 France: Using the risk assessment system developed by Weber and Gut (2004) for central Europe (W-G -
- 411 WRA), A. saligna has been identified as priority for a national PRA. A. saligna scored 31 out of 39
- 412 highlighting a high risk to the Mediterranean biogeographical region of France (Fried, 2010).

- 413 Hawaii: Pacific Island Ecosystems at Risk (PIER)¹⁰. This risk assessment predicts the likelihood of
- 414 invasions of species in Hawaii, and the high islands of the Pacific. The risk assessment for Hawaii scored
- 415 *A. saligna* as 17, indicating that the species poses a high risk of invasion.
- 416 Italy: Crosti et al. (2010) used a modified version of the Australian Weed Risk Assessment (A-WRA)
- 417 adapted for the Mediterranean region of Central Italy, to assess the risk for a number of invasive alien
- 418 plants in Lazio (Italy, Mediterranean biogeographical region). A. saligna scored 12, resulting in a "reject"
- 419 decision according to the A-WRA.
- 420 Spain: Gassó et al. (2010) applied the Australian Weed Risk Assessment scheme (A-WRA) of Pheloung
- 421 *et al.* (1999), modified for Spain, to 100 invasive and 97 casual¹¹ species in Spain. *A. saligna* scored 22,
- 422 indicating a high risk and rejecting its import.
- 423

424 Socio-economic benefits

425 Introduction and use of A. saligna within the European Union mostly occurred in the past for reafforestation, firewood production, erosion control, soil stabilisation and protection purposes, especially 426 427 in coastal dune ecosystems in the Mediterranean region and islands (Hadjikyriakou and Hadjisterkoti, 428 2002; Celesti-Grapow et al., 2010; Marchante and Marchante, 2014), honey production and other 429 secondary uses. Since recent years, its introduction for biomass production (short rotation coppicing 430 systems) in marginal soil conditions under Mediterranean climates is under investigation in the European 431 Union (Crosti et al., 2010; Facciotto and Nervo, 2011) as in the rest of the world (Goslin and McDonald, 2006; Hobbs et al., 2009; Griffin et al., 2011). 432

433 So far, few studies have specifically quantified both the resprouting capacity and the impact of nutrient 434 and water availability on the biomass yields of the different subspecies of A. saligna (Maslin and Mc 435 Donald, 2004; Hobbs et al., 2011). However, it is known that their growth rates and biomass production 436 can vary markedly between and even within sites (Hobbs et al., 2011). Field trials conducted in Chile 437 (Perret et al., 2001), in Israel (Zegada-Lizarazu et al., 2007) and in Italy (Faccciotto and Nervo, 2011) 438 suggest that water is an important limiting factor to the growth of A. saligna and that irrigation and 439 potentially also fertilization will have to be applied to guarantee a high sustained yield in short rotation 440 coppicing systems under Mediterranean climates. As in the cases of Jatropha curcas, Robinia 441 pseudoacacia and other energy woody crops (Gasol et al., 2010; Dauber et al., 2012; Blanco-Canqui, 2016), it may be expected that A. saligna may not provide substantial economic benefits as a bioenergy 442 443 crop due to limited growth and high installation costs in these conditions.

444 Similarly, A. saligna was widely planted for drift sand control and tannin production following its 445 introduction to South Africa's Cape Floristic Region (CFR) in the 19th century. Mayer (1995) reports that 446 the massive introduction of A. saligna took place in sand dune areas under the direction of the local 447 Forestry Administration, with the initial aim of stopping the sand from moving. However, it has been also 448 observed that Australian acacias often fail to adequately prevent soil erosion in several regions because of 449 topsoil loss when harvesting as a consequence of absence of herbaceous vegetation beneath them; 450 plantations for dune stabilisation may also destabilise the coastline and trigger massive beach erosion 451 (Lubke, 1985; Carruters et al., 2011; Low, 2012). In South Australia, it is also planted with other deep-452 rooted perennial plant species to reverse or control salinity in dryland habitats (Bennett and Virtue, 2005, 453 Hobbs et al., 2009).

454 More in general, *Acacia saligna* has a long history of **multi-purpose use** in Australia and overseas. Of 455 the 25 most exported Australian acacias, this medium-sized tree is the most widely planted non-timber

455 the 25 most exported Australian acachas, this medium-sized tree is the most where planted non-timber 456 species covering 600,000 ha worldwide (Griffin *et al.*, 2011; Thompson *et al.*, 2015). Under cultivation

- 457 this species is capable of developing into a robust woody shrub or small tree, growing on a wide range of
- 458 soils and producing a large quantity of woody biomass, foliage, (green) pods and seeds. Since the past it
- 459 has been used for soil protection and desalination, mine site rehabilitation, revegetation, agroforestry,

¹⁰ http://www.hear.org/pier/wra/pacific/Acacia_saligna.pdf

¹¹ Casual = Alien plants that may flourish and even reproduce occasionally in an area, but which do not form self-replacing populations, and which rely on repeated introductions for their persistence (from Richardson *et al.*, 2000).

- amenity plantings, firewood, windbreaks and shade and as a fodder plant for livestock (Crompton, 1992; 460 461 Le Houerou, 2000; Maslin et al., 2006; Maslin and McDonald., 2007; Griffin et al., 2011; Carruthers et 462 al., 2011; Kull et al., 2011; Reubens et al., 2011). In its natural range, A. saligna is considered a successful farm tree for reduction of water tables and mitigation of salinity, provision of shelter and 463 reduction in farm nutrient run-off (Bennett and George, 1993; Hobbs et al., 2009). In the semiarid 464 Coquimbo Region, Chile, Acacia saligna is used particularly where reforestation has been promoted 465 466 with the objective of recovery of degraded soils, production of fodder for livestock, fuelwood and erosion 467 control. This alien species also has potential use as an important source of human food, because the seeds 468 of the trees are harvested and processed for the production of breads and biscuits with nutraceutical 469 properties (Rojas et al., 2016).
- The primary reason for planting *A. saligna* in Libya and Ethiopia was related to the **production of fuelwood/charcoal** and as a minor uses site rehabilitation (Griffin *et al.*, 2011). Over 200,000 ha of *A. saligna* have been planted in north Africa and a few thousand ha in West Asia and southeast Spain where the species is highly valued as food for sheep and goats (El-Lakany, 1987; Crompton, 1992; Le Houerou, 2002). Fuelwood may be produced at a rate of up 3.5 t dry wood 1/ha 1/year on deep sandy-loam (El-Lakany, 1987 in Midgley and Turnbull, 2003).
- 476 The phyllodes of *A. saligna* are used as a source of **fodder**, particularly for small ruminant production; 477 the tree is often integrated into agroforestry systems in dry environments or degraded rangeland as in 478 Kenya, Algeria (Droppelmann et al., 2000; Boufennara et al., 2013) and Chile (Meneses et al., 2012). 479 However, the food intake and the digestibility of dry matter (DM), organic matter (OM) and energy 480 contents of fresh A. saligna has been reported to be generally low mainly due to presence of anti-481 nutritional factors, such as tannins whose contents range from 47 to 55 g/kg DM. It means that the shrub could not be used as a sole dietary source for small ruminant in spite of some potential as a supplementary 482 483 fodder due to its high crude protein content (Degen et al., 1995; Ben Salem et al., 1997 as reported by 484 Tamir and Asefa, 2009).
- *A. saligna* seeds are edible after heat treatment or cooking and can be used as a **source of human food** to
 combat hunger in semi-arid lands. Seeds are easily harvested and processed into flour using simple,
 existing local technologies; the flour can be incorporated into local dishes and in 'non-traditional' foods
 such as spaghetti, bread and biscuit (Rinaudo *et al.*, 2002; Maslin and McDonald, 2004).
- 489

490 **2.3 - Is the pest a vector?**

491 YES: Xylella fastidiosa, a xylem-limited fastidious bacterium (EPPO A1 list, quarantine pathogen), is the 492 recognized agent of a large number of diseases including Pierce's disease of grapevine, citrus variegated 493 chlorosis (CVC), plum leaf scald, phony peach, pear leaf scald, alfalfa dwarf and coffee, almond, and 494 oleander leaf scorch. Until few years ago, the presence of this bacterium was confined to the American 495 continent, except for few sporadic reports of interception on commodities in some Asian and European 496 countries (EFSA, 2015, 2016). As first report in the European and Mediterranean region, X. fastidiosa 497 was associated to the severe olive quick decline syndrome (OQDS) in Lecce province (Apulia, southern 498 Italy), where it is rapidly spreading (Saponari et al., 2013). The Apulian X. fastidiosa isolate was 499 identified as a strain of the subspecies *pauca*, to which the name Codiro was assigned (Cariddi *et al.*, 500 2014; Elbeaino et al., 2014)¹².

Besides olive (*Olea europaea*), *Xylella fastidiosa* subsp. *pauca* - Codiro strain can infect several other plant species, i.e., *Polygala myrtifolia*, *Westringia fruticosa*, and *Acacia saligna* (Saponari *et al.*, 2013; Yaseen *et al.*, 2015). Entry of the pathogen into EU territory by the movement of plants for planting is considered to be the most important pathway, since *Xylella fastidiosa* has approximately 300 reported host plant species, which include *Acacia saligna* (EFSA, 2015). Importantly, *Olea europaea* and *Acacia saligna* are very commonly closely cultivated or planted in the Mediterranean region in the European Union (e.g., Perrino and Calabrese, 2014).

¹² https://ec.europa.eu/food/sites/food/files/plant/docs/ph biosec legis emergency db-host-plants update09.pdf

509 2.4 - Is a vector needed for pest entry or spread?

- 510 NO
- 511

512 **2.5 - Regulatory status of the pest**

513 Australia

Although this species is native only in one part of Australia, it is not declared or considered noxious by any state or territory government in Australia¹³. "*It cannot be made a proclaimed plant under the APC Act as this specifically excludes "native plants" as defined in the National Parks and Wildlife Act, 1972.*" In this latter Act the following actions are recommended: implement weed management strategies to control existing infestations and discourage the use of *A. saligna* for revegetation and landscaping (Virtue

519 and Melland, 2003).

520 Europe

521 In Malta, the "Trees and Woodland Protection Regulations, 2011" (LN 200 of 2011) lists a number of

521 In Walta, the Trees and Woodiand Trocection Regulations, 2011 (ERV200 of 2011) has a humber of 522 species of trees deemed to cause damage to biological diversity of trees or woodlands in Malta, or to the 523 natural environment in general. The propagation, sowing, planting, import/export, transport and selling of 524 these 24 species (incl. *A. saligna*) are hence prohibited (MEPA 2013).

Importantly, due to the fact that besides olive (*Olea europaea*), *Xylella fastidiosa*-Codiro strain can infect *Acacia saligna* (as detailed above), there are ongoing restrictions on the movement of *A. saligna* in Europe and in the European Union. For example, in the **Republic of Montenegro**, pursuant to Article 12, paragraph 5 of the Law on Plant Health Protection ("Official Gazette of the Republic of Montenegro", number 28/06 and "Official Gazette of Montenegro", number 2 8/11 and 48/15), the Ministry of

530 Agriculture and Rural Development passed the Order on prohibition of introduction of a list of plant

- 531 (including Acacia saligna) for the purpose of preventing the introduction and spreading of Xylella
- 532 fastidiosa.

In **Portugal** *Acacia saligna* is listed in the annex I of Decreto-Lei n. 565/99, of the 21st December 1999 (under the name of *Acacia cyanophylla* Lindley). This law regulates the introduction of non-native species and lists the non-native species in Portugal, indicating which are considered invasive and prohibiting the introduction of new species (with some exceptions). Furthermore, the legislation prohibits the possession, cultivation, growing and the trade of species that are considered invasive or of ecological risk.

539 In Cyprus, in an effort to minimise the impacts of invasive plant species on biodiversity, the Department

540 of Forests has banned the use of known invasive species (i.e. *Acacia saligna, Ailanthus altissima,* 541 *Dodonaea viscosa*) in all kinds of plantations, including those in inhabited areas and disturbed sites 542 (Tsintides and Christou, 2011).

543 Israel

Acacia saligna is considered to be an invasive species in Israel and is included in a recent list of "Israel's
Least Wanted Alien Ornamental Plant Species". Although this "black list" does not currently appear to
have any legislative basis, it is being used by the Israel Ministry of Environmental Protection to advise

547 planners on non-native species to avoid in planting schemes (Dufour-Dror, 2013b).

548 South Africa

549 South Africa has several regulations on invasive alien species. In particular, the art 70 of the National 550 Environmental Management: Biodiversity Act, 2004 (Government Gazette, Republic of South Africa,

- 551 Vol. 467, 7 June 2004 No. 26436) required the Minister to publish a national list of invasive species
- bis which require a range of control measures, including monitoring, removal and permits if these plants are
- 553 found on private property. On the basis of the Biodiversity Act, and according to the Conservation of

¹³ https://keyserver.lucidcentral.org/weeds/data/media/Html/acacia saligna.htm

- 554 Agriculture Resources Act 1983 (Act 43 of 1983) Acacia saligna is listed as "CARA 2002 Category 2
- 555 NEMBA¹⁴ Category 1b"¹⁵.
- 556

¹⁴ Invader plants may be grown under controlled conditions in permitted zones. No trade in these plants.

¹⁵ http://www.invasives.org.za/component/k2/item/209-port-jacksons-willow-acacia-saligna - **Category 1b**: invasive species that may not be owned, imported into South Africa, grown, moved, sold, given as a gift or dumped in a waterway. Category 1b species are major invaders that may need government assistance to remove. All Category 1b species must be contained, and in many cases, they already fall under a government sponsored management programme.

2.6 - Distribution

Continent	Distribution	General comments on the pest status in the different countries where it occurs according to the cited references	References
Africa	Algeria	Introduced in the 1870s, widely planted/cultivated and naturalized	El Lakany (1987); Le Houerou (2000); Amrani <i>et al.</i> (2010); Boufennara <i>et al.</i> (2013); Thompson <i>et al.</i> (2015)
	Angola	Introduced, only-planted	Rejmánek et al. (2017)
	Botswana	Introduced, Naturalised and Invasive	Mmolotsi et al. (2013)
	Cape Verde	Introduced in 1988 for provenance trials	Sandys-Winsch and Harris (1992)
	Egypt	Introduced and Invasive	El Lakany (1987); El Shaer (2000); Abd El-Gawad and El- Amier (2015)
	Ethiopia	Introduced in 1870	Tamir and Asefa, (2009); Thompson <i>et al.</i> (2015)
	Kenya	Introduced around 1934, recorded still surviving in 1962 in the Nairobi Arboretum	Street (1962); Lehmann <i>et al.</i> (1999); Droppelman <i>et al.</i> (2000) as reported by Thompson <i>et al.</i> (2015)
	Libya	Introduced in 1870, widely cultivated and Naturalised, but not considered Invasive	Le Houerou (2000); Thompson <i>et al.</i> (2015)
	Могоссо	Introduced, cultivated and Naturalised. By 1926 about 500,000 plants were planted to stabilise dunes near Mogador.	Jaccard (1926) as reported by Pavari and De Philippis (1941); Le Houerou (2000); Chambouleyron (2012).
	Somalia	Introduced	Bowen (1988); Thulin (1993)
	South Africa	Introduced to South Africa since 1833 and on at least five further separate occasions between 1845 and 1922, with over 200 million seeds introduced during this period. Naturalized and Invasive.	Poynton (2009) as reported by Thompson <i>et al.</i> (2011, 2015)
	Tanzania	Introduced for forest trials but not successfully established in Zanzibar with seeds from Cyprus and South Africa	Streets (1962); Kessy (1987)
	Tunisia	Introduced in the 1930s, widely cultivated and Naturalised, but not considered Invasive	Tiedeman and Johnson (1998); Le Houerou
			(2000); Derbel et al. (2009)
	Uganda	Introduced and cultivated/planned in the savannah zone and dry north-eastern lands	Dale (1953); Streets (1962)

			Christodoulou (2003); Gutierres et al. (2011); Hand et al. (2011); The Administration is the civil
	Cyprus (EU)	Introduced, Naturalised and Invasive	Unwin (1926) reported by Pavari and De Philippis (1941); Streets (1962); Meikle (1977);
European Union	Croatia (EU)	Introduced, cultivated, becoming casual	Flora Croatica Database, as reported by Giovanetti <i>et al.</i> (2014)
Europe	Albania	Introduced and Naturalised	Rakaj <i>et al.</i> (2013)
	Saudi Arabia	Introduced and Naturalised	Fadl <i>et al.</i> (2015)
	Jordan	Introduced and Invasive	Odat <i>et al.</i> (2011)
	Israel	Introduced in 1920 and Invasive	Thompson <i>et al.</i> (2015); Cohen and Bar (2017)
	Iraq	Introduced and Invasive	Ministry of Environment, Republic of Iraq (2014)
	Iran	Introduced and Naturalised	Irian <i>et al.</i> (2013)
Asia & Middle East	Turkey	Introduced and Naturalised	Uludağ <i>et al.</i> (2017)
	Chile	Introduced in 1908, Naturalised and Invasive	Perret <i>et al.</i> (2001); Rojas <i>et al.</i> (2011); Gutierres <i>et al.</i> (2011); CABI (2017)
	Brazil	Introduced in 1883	Albuquerque (1889)
South America	Bolivia	Introduced and cultivated/planted	Killeen et al. (1993)
Central America	Mexico	Introduced in forest trials and plantations in 1919 and in the period 1934-1940	Carabias <i>et al.</i> (2007); CONABIO (2008)
	Hawaii	Introduced in 1959-1960 in the Waiakea Arboretum	Richmond (1963)
	Florida	Introduced, only cultivated	Atlas of Florida Plants, at: http://florida.plantatlas.usf.edu/Pl ant.aspx?id=4383
	California	Introduced and Naturalised	http://www.hear.org/pier/wra/pac ific/Acacia_saligna.pdf
North America	Arizona	Introduced, only cultivated	Ebinger and Seigler (2014)
	Zimbabwe	Introduced for reclamation of mine dumps and as ornamental	Biegel (1977); Gwaze (1987)

			government of the Sovereign Base Areas (SBBA, 2017); Pescott et al. (2018)
	France (EU) including the island of Corsica	Introduced, Naturalised and Invasive	Fried (2012); http://www.gt- ibma.eu/espece/acacia-saligna/ For Corsica: Jeanmonod (2015)
	Greece (EU) including the islands of Crete; Kithira and Rhodes	Introduced and Naturalised	Arianoutsou <i>et al.</i> (2010), <i>cf.</i> Galanos (2015) for Rhodes, for Yannitsaros (1998) for Kithira
	Italy(EU)includingtheislandsofSardinia&Sicily andmanyothersmallislands	Introduced since 1827 and later on widely planted for reforestation and dune stabilization (e.g. in Sardinia), Naturalised and Invasive	Maniero (2000); Celesti-Grapow <i>et al.</i> (2009, 2010); Bazan and Speciale (2002); Del Vecchio <i>et</i> <i>al.</i> (2013): for small Italian islands see Domina and Mazzola (2008); Celesti-Grapow <i>et al.</i> (2016)
	Malta (EU)	Introduced and Invasive	Shine <i>et al.</i> (2008)
	Portugal (EU) including Azores and Madeira	Introduced in 1869, Naturalized becoming Invasive	Gutierres <i>et al.</i> (2011); Thompson <i>et al.</i> (2015) For Madeira Menezes (1914) as reported by Da Silva Vieira (2002).
	Spain (EU) including Balearic Islands. & Canary Islands	Introduced in the XIX century, Naturalized and Invasive	San-Elorza <i>et al.</i> (2004); Gutierres <i>et al.</i> (2011); For Mallorca: http://herbarivirtual.uib.es/cas- uv/especie/4142.html For Canary Islands see, e.g., Kukel (1969); García Gallo <i>et al.</i> (2008)
Oceania	Australia (Western) Australia (New South Wales, Queensland, Tasmaania and Victoria)	Native/endemic Translocated, Naturalised and Invasive.	Maslin (1974); Virtue and Melland (2003); Maslin <i>et al.</i> (2006)
	New Zealand	Introduced and Naturalised	Heenan <i>et al.</i> (2004); Thompson <i>et al.</i> (2015); (GBIF, 2017)

562 **2.6.1 Distribution: generalities**

Acacia saligna is native (endemic) to Western Australia. It has been introduced in many other regions of
the world and has naturalised mostly in Mediterranean basin, in South Africa and California (USA)
(CABI, 2017). It is one of the most invasive woody species in Spain (Sanz-Elorza *et al.*, 2004), in Israel
(Dufour-Dror, 2013a, b), in Cyprus and Portugal, invading sand dunes (Marchante and Marchante, 2005).

- 567 A. saligna was exported from Australia on a few occasions in the 1800s, but widespread dissemination
- only occurred with the formation of the Australian Tree Seed Centre in 1962 (Griffin *et al.*, 2011). The
- 569 global distribution of *A. saligna* was ascertained from a wide variety of sources as reported in the table.
- 570 Additional information on its distribution outside the European Union can be retrieved also from the
- 571 GIASIPartnership¹⁶ web site.

572 Africa

It was introduced in North Africa (e.g., in 1870 in Algeria), in other African countries and in the Middle East and largely used for stabilizing dunes, for combating desertification (Amrani *et al.*, 2010) and for agroforestry, due to its ability to thrive on sand and soils of high pH and in dry areas (Midgley and Turnbull, 2003). It is considered invasive or potentially invasive only in parts of North Africa (e.g. Algeria and Morocco) and Kenya (Thompson *et al.*, 2015). In the driest regions, such as Egypt, small plantations or trials/experimental fields are occasionally irrigated.

Acacia saligna was introduced to South Africa on at least five separate occasions between 1845 and 1922, with over 200 million seeds introduced during this period (Cronk and Fuller, 1995; Poynton, 2009; Thompson *et al.*, 2011) but it might have been introduced even earlier, around 1833, according to Cronk and Fuller (1995). It is now considered as one of the most important invasive alien plant species in the Cape Fynbos floristic region of South Africa (Thompson *et al.*, 2011, 2015).

584 Asia and the Middle East

585 Acacia saligna was introduced to many Countries both in Asia and the Middle East. The introduction of 586 A. saligna from Australia into Israel was started by the British at the beginning of the twentieth century and continued by the Jewish National Fund's (JNF) forestation department for about 50 years. Due to its 587 rapid growth rate over a broad ecological range, it was chosen for preventing soil erosion, stabilisation of 588 589 mobile dunes and as a legume fodder plant in semi-arid and arid regions (Leher et al., 2011). Since being 590 planted in Israeli coastal sand dunes, A. saligna has spontaneously spread rapidly. This has caused 591 significant undesired changes, from the biodiversity and conservation point of views, to the entire features 592 of the ecosystem and to the regional biodiversity as a whole (Leher et al., 2011 and reference cited 593 therein).

594 Europe and the European Union

595 Acacia saligna was introduced in the coastal areas of several European countries (e.g., Pescotte et al., 596 2018), mainly for sand dunes stabilisation, and for afforestation, in the Mediterranean biogeographical 597 region. It is considered naturalised and, in many cases, also invasive, for example in sand dune habitats 598 (e.g., Gutierres et al., 2011; Arrigoni, 2010; Meloni et al., 2013). The distribution for the European Union 599 is provided in the above table (Cf Table 2.6). There is available information for 8 Member States (over 600 28). Importantly, the information on the presence and distribution herewith reported is in accordance with 601 the Euro+Med PlantBase (The information resource for Euro-Mediterranean Plant Diversity)¹⁷. 602 According to the available literature, we can exclude (with low uncertainty) the presence of 603 naturalised populations of A. saligna in the following 20 EU Member states: Austria, Belgium, 604 Bulgaria, Czech Republic, Denmark, Estonia, Finland, Germany, Hungary, Ireland, Latvia, Lithuania, 605 Luxemburg, Netherlands, Poland, Romania, Slovakia, Slovenia, Sweden and United Kingdom. However, 606 we cannot exclude, for these 20 countries, the presence of A. saligna in confined environment (Botanic 607 Gardens, Arboreta etc.), or in forest trials or for other purposes.

- 608 In the Mediterranean region, two apparently different 'morphs' of A. saligna were recognized by Le
- Honerou (2002), i.e. an arborescent form with broad phyllodes and a form with a bushy habit and narrow
- 610 phyllodes, but in the lack of further investigations these can simply be two forms of *A. saligna* subsp.
 - 611 saligna.

612 North, Central and South America

¹⁶ http://giasipartnership.myspecies.info/en

¹⁷ http://ww2.bgbm.org/EuroPlusMed/PTaxonDetail.asp?NameId=20743&PTRefFk=8500000 [Acessed 28 October 2017].

- 613 As reported in the table, A. saligna has been introduced in many States in the American continent. In
- particular, according to Mora *et al.* (2010) the Chilean governmental agencies have projected a potential
- 615 surface of more than a million hectares for plantations with this species; most of them susceptible to be
- 616 covered with the Law Decree 701 for forest foster (Mora and Meneses, 2004).

617 Oceania

- 618 *Acacia saligna* is native (endemic) to Western Australia, and has been translocated to southern and 619 eastern Australia, and is now naturalized and locally invasive from South Australia and Victoria to
- 620 Queensland (Stanley and Ross, 1983).

621

624 2.7 - Habitats and where they occur in the PRA area

Habitat type (main)	EUNIS/HD habitat types	Status of habitat (e.g. threatened or protected)	Is the pest present in the habitat in the PRA area (Yes/No)	Comments (e.g. <i>major/minor</i> <i>habitats</i> in the PRA area)	Reference
Coastal habitat	 B1: Coastal dunes and sandy shores (Partly threatened) Code HD 2130*: Fixed coastal dunes with herbaceous vegetation (grey dunes) Code HD 2150*: Atlantic decalcified fixed dunes (Calluno-Ulicetea) Code HD 2230: Malcolmietalia dune grasslands Code HD 2250*: Coastal dunes with Juniperus spp Code HD 2260: Cisto-Lavenduletalia dune sclerophyllous scrubs Code HD 2270*: Wooded dunes with Pinus pinea and/or Pinus pinaster 	Annex I of EU Habitats Directive (92/43/EEC): 2130, 2250 and 2230. (Particularly vulnerable to disturbance and habitat modification) 2130, 2150 and 2250 are considered a priority habitat for conservation.	Yes	Common habitat type within PRA area	Gutierres <i>et al.</i> (2011); Del Vecchio <i>et al.</i> (2013); Stanisci <i>et al.</i> (2014); Farris <i>et</i> <i>al.</i> (2013) For Portugal: Marchante and Marchante (2005)
Heathlands Scrub	EUNIS F5 (Maquis, arborescent matorral and thermo-Mediterranean brushes) Code HD 5140*: <i>Cistus palhinhae</i> formations on maritime wet heaths Code HD 5220*: Arborescent matorral with <i>Zyziphus</i> Code HD 1520*: Gypsum steppes, <i>Gypsophiletalia</i> Code HD 5410; West Mediterranean clifftop phryganas (<i>Astragalo-Plantaginetum subulatae</i>)	Annex I of EU Habitats Directive (92/43/EEC): 1520, 5140, 5220 and 5410. 1520, 5140 and 5220 are considered a priority habitat for conservation.	Yes	Common habitat type in the PRA Area	Hadjikyriakou and Hadjisterkotis (2002); Fried (2010), Manolaki <i>et al.</i> (2017); For Portugal: Marchante and Marchante (2005)

Riparian wetlands and salt marshes	Code HD 1310: Salicornia and other annuals colonizing mud and sand Code HD 1410 Mediterranean salt meadows (Juncetalia maritimi) Code HD 1420: Mediterranean and thermo- Atlantic halophilous scrubs (Sarcocornetea fruticosi)	Annex I of EU Habitats Directive (92/43/EEC): 1310, 1410 and 1420.	Yes	Common habitat type in the PRA Area	Hadjichambis (2005); Peyton and Mountford (2015)
---	--	--	-----	---	--

627

629 HD habitats (* = priority habitat): Council Directive 92/43/EEC of 21 May 1992 on the conservation of 630 natural habitats and of wild fauna and flora. Codes in the table follow The Interpretation Manual of 631 European Union Habitats - EUR 28 (April 2013)¹⁸. Information about the EUNIS classification can be 632 found at: http://eunis.eea.europa.eu/about.

633

As summarised in the above table, a wide range of habitat types are currently invaded and threatened by

635 *A. saligna* within the PRA area, such as coastal dunes, heatlands, scrub formations, riparian wetlands and

salt marshes (see e.g Hadjikyriakou and Hadjisterkotis, 2002; Christodoulou, 2003; Gutierres *et al.*, 2011;

- 637 Del Veccchio et al., 2013; Souza-Alonso et al., 2017).
- 638

¹⁸ http://ec.europa.eu/environment/nature/legislation/habitatsdirective/docs/Int_Manual_EU28.pdf

641 **2.8 - Pathways for entry**

Possible pathway	Pathway: Plants for planting
Short description explaining why it is considered as a pathway	<i>Acacia saligna</i> is commonly available on the market (and on-line) as seeds and live plants in pots. It is used in the PRA area as an ornamental species and for other purposes and therefore often planted also in the environment. According to the CBD terminology (UNEP/CBD/SBSTTA/18/9/Add.1, 26 June 2014) this pathway (plants for planting) can therefore be linked both to escape and release.
	For example (plants for planting):
	http://www.murgiavivai.it/ita/piante-flora-mediterranea.asp
	http://www.jardin-du-sud.com/
	http://site.plantes-web.fr/cavatore/785/notre_histoire.htm
	No documented evidence and quantitative data of recent (last 10 years) imports of <i>Acacia</i> saligna from Australia to the European Union was found. However, as documented by Griffin <i>et al.</i> (2011), the Australian Tree Seed Centre (ATSC) had and still has a very important role in the international dissemination of Australian acacias. The ATSC despatched samples of 322 taxa (or roughly a third of <i>Acacia</i> species native to Australia) between 1980 and 2010 to 149 countries ¹⁹ . According to Griffin <i>et al.</i> (2011), in the period 1980-2010 the ATSC despatched 29 seeds lots of <i>Acacia saligna</i> to Europe and North America , and 56 to the Mediterranean region and Middle East, thus, very likely, also to Member States of the European Union.
	In addition, on the web, such as in internet <i>fora</i> of garden hobbyists, in many cases, information of direct imports of seed from Australia to the European Union is found. A plethora of Australian nursery do sell on-line <i>Acacia saligna</i> seeds, for example:
	https://www.nindethana.net.au/Product-Detail.aspx?p=274
	http://www.australiannativenursery.com.au/
	http://www.australianplants.com/plants.aspx?id=1501
	http://australianseed.com/shop/item/acacia-saligna
	https://www.austrahort.com.au/shop/product/233-acacia-saligna
	http://www.csiro.au/ATSCOrdering/AvailableSeedlots.aspx?SpeciesId=314
Is the pathway prohibited in the PRA area?	In some Meber States Yes, as reported in section 2.5.
Has the pest already intercepted on the pathway?	Yes
What is the most likely stage associated with the pathway?	Seeds and plants.
What are the important factors for association with the pathway?	Acacia saligna is commonly available on the market (and on-line) as seeds and live plants in pots.

¹⁹ Among those 149 countries, the following EU Member States imported *Acacia* spp. seeds: Austria, Cyprus, Belgium, Denmark, Italy, France, Germany, Hungary, Ireland, The Netherlands, Portugal, Spain, Sweden and United Kingdom.

Is the pest likely to survive transport and storage along this pathway?	Yes, seeds will easily survive transport and storage
Can the pest transfer from this pathway to a suitable habitat?	Yes. The species is often planted close to or inside natural habitats where the species can establish.
Will the volume of movement along the pathway support entry?	<i>Acacia saligna</i> is already introduced and established in significant part of the PRA area. There is only limited available information on the quantity of germplasm (mostly seeds) that is presently imported in the EU from the native range. Importantly, very likely, and due to its old introduction, <i>A. saligna</i> is mostly propagated within the PRA area. However, new provenances, new cultivated varieties or intra-specific hybrids might be introduced in the PRA in the near future, e.g., for bioenergy related purposes.
Will the frequency of movement along the pathway support entry?	Yes (we consider herewith "further entry" as <i>A. saligna</i> is already introduced and established in significant part of the PRA area).

Pathways for entry: Plants for planting			
Rating of the likelihood of entry for the pathway, plants or seeds for planting	LOW	Moderate	High
Rating of uncertainty	LOW	Moderate	High

643

644 2.9 - Likelihood of establishment in the natural environment in the PRA area

645 *Acacia saligna* has already established and has been described as invasive in different natural ecosystems 646 within the Mediterranean biogeographical region of the European Union as detailed in sections 2.6-2.7, 647 especially in **Cyprus**²⁰, **Italy**, **Portugal** and **Spain**. Establishment in coastal dunes, heatlands, scrub 648 formations, riparian wetlands and salt marshes is well documented (e.g., Hadjikyriakou and 649 Hadjisterkotis, 2002; Christodoulou, 2003; Gutierres *et al.*, 2011; Del Veccchio *et al.*, 2013; Souza-650 Alonso *et al.*, 2017). In addition, many LIFE projects are dedicated to *A. saligna* local eradication or 651 control in protected areas.

Domina and Mazzola (2008) studied the ornamental flora of the islands surrounding Sicily (Italy). They
reported the presence of *Acacia saligna* as cultivated species in the following islands: Ustica, Alicudi,
Filicudi, Salina, Lipari, Vulcano, Panarea, Stromboli, Linosa, Lampedusa, Pantelleria, Marettimo,
Favignana and Levanzo. In particular, *Acacia saligna* was recorded as naturalised over 8 of the 14
investigated islands (highlighted in bold). Similarly, Celesti-Grapow *et al.* (2016), showed that *Acacia saligna* was one of the most widespread non-native vascular plant species in a set of 37 Italians small
islands, being recorded as naturalised or invasive on 16 of those islands.

The present establishment in the PRA area is due to *A. saligna* specific characteristics, such as adaptability to many environmental conditions, high seed production, large seed bank, vegetative propagation, resiliency to fires, rapid growth rates, ornamental value and many other uses that certainly promote a higher propagule pressure (Maslin and McDonald, 2004). The increase in fire frequency and intensity in the Mediterranean biogeographical region (Jolly *et al.*, 2013)²¹ is likely to reinforce its

²⁰ *Cf.* e.g., the Fourth National Report to the United Nations Convention on Biological Diversity, dated 2010, prepared by the Cyprus Department of Environment, Ministry of Agriculture, Natural Resources and Environment (https://www.cbd.int/doc/world/cy/cy-nr-04-en.pdf).

²¹ According to the study of Jolly *et al.* (2013), the European Mediterranean forests are susceptible to significant changes: the inner-quartile range of fire weather season length trends indicated a lengthening of 12 to 19 days, with

- 664 populations. There is a high likelihood of further establishment in the environment in the Southern part of
- the European Union; it is however unlikely to establish in northern Europe because it is unlikely to grow
- 666 in areas that regularly experience temperatures below freezing (Hobbs *et al.*, 2009).
- 667

Rating of the likelihood of establishment in the natural environmer PRA area			
Rating of the likelihood of establishment in the natural environment	Low	Moderate	HIGH
Rating of uncertainty	LOW	Moderate	High

669 **2.10** - Likelihood of establishment in managed environment in the PRA area

670 *Acacia saligna* has also established and become invasive in managed environments within the European 671 Union, including in tree plantations, in agricultural fields, in dunes and along road verges, where it has 672 been planted e.g. for windbreak, soil protection and landscaping functions (Hadjikyriakou and 673 Hadjisterkotis, 2002; Christodoulou, 2003; Guttieres *et al.*, 2011, del Vecchio *et al.*, 2013).

As for other Australian acacias, periodic soil disturbances by man from road and other infrastructure works are assisting *A. saligna*'s establishment by breaking dormancy, scaryfing the hard seed coat, providing an ideal substrate for seedling establishment and promoting re-sprouting. In managed environment, soil disturbance by man play a role similar to periodic disturbance from a natural fire regime (Spooner *et al.*, 2004; Hobbs *et al.*, 2009).

679

Rating of the likelihood of establishment in the managed environ PRA area			
Rating of the likelihood of establishment in the managed environment	Low	Moderate	HIGH
Rating of uncertainty	LOW	Moderate	High

680

681 **2.11 - Spread in the PRA area**

682

683 **2.11.1 - Natural spread**

684 A. saligna can flower within 2-3 years and set profuse seed crops from 6 years; it is extremely fecund, with an annual seed-fall exceeding 2,000 seeds/m² in dense infestations (Holmes, 1990b; Virtue and 685 Melland, 2003; McDonald *et al.*, 2007)²². The vast majority of seeds are rapidly shed underneath parent 686 trees and declines rapidly when moving away from the canopy; they are adapted to dispersal by ants that 687 carry them over a few meters and bury them in subterranean nests generating soil-stored seed banks 688 689 (Milton and Hall 1981, O'Dowd and Gill, 1986; Holmes, 1990a, b; French and Major, 2001). Seeds may 690 also be transported over longer distances by water due to buoyant pods, as highlighted by rapid invasion 691 of riparian areas. Rodents and birds (e.g., starlings and doves) may also play some role in plant dispersal

a maximum increase of nearly a month (29 days) from 1979 to 2013. This is consistent with a lengthening of the fire weather season in Spain during 2012 where fires burned more area than any year in the previous decade.

²² The maximum recorded value of annual seed rain of *Acacia saligna* in the invaded range (South Africa) is 5,443 seeds/m² (Milton and Hall, 1981 as reported by Richardson and Kluge, 2008).

692 (Cronk and Fuller, 1995; Mehta, 2000; Muyt, 2001). Pods with seeds might be dispersed by wind (Danin,693 2000).

694 A. saligna also reproduces vegetatively. Following cutting, fire and soil disturbance, it resprouts 695 vigorously from stump and produces root suckers that could trigger the establishment of large and dense clonal stands (Virtue and Melland, 2003; Gibson et al., 2011; Souza-Alonso et al., 2017) [Figure 4 -696 697 Appendix 1]. However, the suckering capacity is highly dependent on subspecies. Clonal reproduction via 698 root suckering is exhibited most strongly in A. saligna subsp. stolonifera and A. saligna subsp. 699 pruinescens; reproduction predominantly via seed production and low propensity for root suckering are 700 traits associated with A. saligna subsp. saligna and A. saligna subsp. lindleyi (see Table 1). As a result, 701 there may be little evidence of clonal reproduction in some naturalised populations such as those found in 702 the Fleurieu peninsula in South Australia originating from A. saligna subsp. saligna Eastern populations 703 (Maslin et al., 2006; McDonald et al., 2007; Millar and Byrne, 2012).

704

705 **2.11.2 - Human-mediated spread**

The spread of *A. saligna* is strongly enhanced by both deliberate and accidental introduction by humans. Long-distance movements mostly result from intentional plantations for soil protection, amenity and the production of wood, fodder, tannin and other uses (Maslin and McDonald, 2004). Seeds and root sucker fragments are frequently transported on long distances with soil movements, wherein they can survive for long periods in a dormant stage before germinating. Human disturbance in suburban areas and along roads and railways, road works and constructions also favour species spread and local establishment (Cronk and Fuller, 1995; Muyt, 2001; Spooner *et al.*, 2004; Hobbs *et al.*, 2009; Gibson *et al.*, 2011; Wilson et al., 2011; Wilson et al., 2012)

713 Wilson *et al.*, 2011; Millar and Byrne, 2012).

714 Importantly, as documented in the Report on the implementation of the Action Points of 715 Recommendation No. 155 (2011) of the Standing Committee to the Bern Convention on the Illegal 716 Killing, Trapping and Trade of Wild Birds²³, *Acacia saligna* in **Cyprus** is nowadays mainly planted by 717 illegal bird trappers.

718 A. saligna is known to expand into large areas while creating homogenous landscapes (Witkowski, 719 1991a; Lehrer et al., 2013). In Israeli coastal dunes, its cover grew by 166% over 34 years, at an annual 720 growth rate of 2.92% which exceeds this of native vegetation; in this area, Acacia expansion is strongly 721 facilitated by the exploitation of sand quarries causing topsoil movements and runoff of surface water (Bar et al., 2004). In South Africa's Agulhas Plain, an active dispersion is observed from initial plantation 722 723 sites to undisturbed shrublands; local regression models predicted a cover of 50% and 5% for A. saligna, 724 respectively at 450 m and 5,000 m from sites of initial introduction as a result of combined effect of natural and human assisted spread (Rouget and Richardson, 2003; Yelenik et al., 2004). 725

Where planted or established far from watercourses and in absence of human mediation, *A. saligna* seeds will not be dispersed on long distances and the plant is unlikely to spread very fast in the environement. On the contrary, a much faster spread is expected in riparian zones and because of soil movements from invaded areas. As a consequence, the overall rate of spread within the European Union is assessed as moderate.

Magnitude of spread in the PRA area			
Rating of the magnitude of spread	Low	MODERATE	High

²³ Council of Europe, Bern Convention, document T-PVS/Inf (2013) 13, Strasbourg, 22 July 2013, Second Conference on the Illegal killing, Trapping and Trade of Wild Birds, Tunis (31 May 2013). As reported in Scalera *et al.* (2017), *Acacia* spp. are favored by locals involved in illegal bird trapping activities (lime-sticks) due to their ability to vigorously grow and occupy an area. It is a common practice for them to plant and tend these species since they provide resting places for birds and a perfect spot for placing limesticks. Bird-trapping creates a negative image for the island abroad, with serious impact on tourism (LIFE13 NAT/CY/000176).

Rating of uncertainty	LOW	Moderate	High

733 **2.12 Impact in the current area of distribution**

734 The belief in 'miracle' plants like Australian acacias that can lift people quickly out of poverty is 735 problematical, because such plants have the attributes of weeds - vigorous growth in degraded conditions - and often escape human control, degrading rather than improving land (Low, 2012). As described in 736 737 section 2.2, Australian acacias often acquire, utilize and conserve limiting resources in invaded 738 ecosystems better than native plants, which give them a strong competitive advantage and allows them to 739 faster reach high size and biomass both as seedlings and as adults. Their initial high relative growth rates 740 allow them to overtop native vegetation and outcompete natives for light that can hardly survive under its 741 dense canopy (A. saligna is 123 % taller than a fynbos biome species in South Africa, Protea repens). 742 Greater below-ground investment combined with mycorrhizal and N₂-fixing symbioses enables access to 743 both water and nutrients needed to sustain growth (Witkowski, 1991b; Morris et al., 2011). Another important invasive key trait of A. saligna is the accumulation of massive persistent seed banks in the soil 744 that may exceed 40,000 per m^2 under tree canopy²⁴ and which enables it to rapidly accumulate biomass 745 and become dominant after soil and fire disturbances promoting seed germination, thus establishing a 746 747 reinforcing feedback loop that promotes its own abundance (Holmes et al., 1987; Le Maitre et al., 2011; 748 Gaertner et al., 2014).

A. *saligna* strongly impacts native biodiversity and ecosystems it invades, especially where it makes dense thickets. Negative consequences of its establishment and spread are documented from different regions in the world, mainly from South Africa where it is recognized as a major invader (Nel *et al.*, 2004), but also from Eastern Australia, Middle East and Chile (CABI, 2017).

753 Similarly to other Australian acacias (see Figure 1 in Appendix 3), A. saligna is considered as a 754 transformer species that affects the ecosystems functions and processes as: structural and chemical soil 755 modifications, nitrogen fixation (which provide a competitive advantage over the indigenous vegetation 756 in the impoverished soils of the fynbos), and litter accumulation (Witkowski and Mitchell, 1987; Witkowski, 1991; Musil, 1993; Stock et al., 1995; Yelenik et al., 2004; Jovanovic et al., 2009; Abd El 757 758 Gawad and El-Amier, 2015). In general, acacias provide litter with different C-sources composition that 759 can affect nutrient cycling and decomposition (Ens et al., 2009). In particular, A. saligna modifies 760 nitrogen cycling through the production of higher amounts of litter, resulting in more N being returned to the soil and an increase in the availability of inorganic nitrogen (Yelenik et al., 2004). 761

762

763 2.12.1 - Impacts on biodiversity

764 The invasion of natural habitats by A. saligna strongly affect biodiversity. In the species-rich fynbos 765 vegetation (shrublands) of the Cape Floristic Region of South Africa, tall, dense and persistent acacia 766 stands that develop and regenerate after fire strongly reduce abundance, species richness and diversity 767 both of the standing vegetation and the seed bank. Native species richness exhibits a marked declining trend with increasing invasion cycles; dense A. saligna thickets threaten endemic plant species adapted to 768 769 a nutrient impoverished environment due to both shading and a strong increase of soil N, available P, pH 770 and organic matter (Musil and Midgley, 1990; Musil, 1993; Holmes and Cowling, 1997; Richardson and van Wilgen, 2004; Yelenik et al., 2004, 2007; Gaertner et al., 2009; Mostert et al., 2017). Areas cleared 771 of A. saligna in this area hardly recover in terms of soil chemical properties and vegetation composition; 772 773 the increase in soil pH and N availability favours the development of secondary invasion of weedy 774 grasses (e.g. Cynodon dactlylon and Ehrharta calycina) and fossorial mammals after acacia stands are

 $^{^{24}}$ The maximum recorded value of seed bank of *A. saligna* in South Africa is 46,000 seeds/m2 (Holmes *et al.*, 1987 as reported by Richardson and Kluge, 2008). In Cyprus, as reported in the final Report of the project LIFE12 NAT/CY/000758, several samples (25 x 25 cm) were taken from soil in three layers. The average number of seeds per square meter at the soil surface was estimated to be 1,648 seeds, at 0-10 cm depth was 2,160 seeds and at 10-20 cm was 400 seeds.

cleared for restoration purposes (Yelenik et al., 2004; Holmes, 2008; Le Maitre et al., 2011; Mostert et

al., 2017, Nsikani *et al.*, 2017). In this region, Gibson *et al.* (2012, 2013) demonstrated that prolifically flowering *A. saligna* were very attractive to honeybees and caused reduced flower visitation rate of at

1778 least one native plant species (*Roepera fulva*) with similar flowering time due to competition for 1779 pollinators whose reproductive success may be subsequently jeopardised. Its dense canopies along 1780 watercourses (35% of records in South Africa are found in riparian habitats after Morris *et al.* (2011) also 1781 shade out the habitat and threaten several species of endemic dragonflies (Samways and Taylor, 2004). 1782 Lastly, encroachment of the fynbos ecosystem by *A. saligna* affect both richness and composition of 1783 provide the several species of endemic dragonflies (Samways and Taylor, 2004).

avian communities (Dures and Cumming, 2010).

784 Similar effects were observed in Israeli and Egyptian coastal sand dune ecosystems invaded by A. 785 saligna spreading from nearby plantations. Invasion substantially modify the structure of vegetation cover 786 and consequently the character of these habitats. It leads the formation of a dense cover of trees instead of an open, discountinuous, dwarf shrubs and herbaceous cover and causes a strong decrease of native plant 787 788 species abundance and richness and the replacement of endemic taxa accustomed to open habitats by 789 opportunistic species due to shading, leaf-litter accumulation, modification of soil properties and 790 groundwater level decrease (Bar et al., 2004; El-Bana, 2008; Dufour-Drop, 2012; Cohen and Bar, 2017). 791 Invasion of coastal dunes by A. saligna also affects small mammal communities; the stabilization of sand 792 dunes by the alien shrub favours human commensals such as mice and rats at the expense of the 793 psammophile rodents (e.g. Gerbillus pyramidum, G. andersoni allenbyi and Jaculus jaculus) (Anglister et 794 al., 2005; Manor et al., 2008). Similar impacts have been reported in halophytic wetlands in Cyprus 795 (Christodoulou, 2003).

In South Australia, A. saligna is known to spread outside plantations, easily establishing amongst
 existing vegetation, make dense thickets, become dominant and outcompete native plants, incl. the local
 Acacia pycnantha. It is considered as an invasive weed with a very high WRA score in 4 different regions
 (Muyt, 2001; Melland and Virtue, 2002; Virtue and Melland, 2003).

800

Impact on biodiversity			
Rating of the magnitude of impact in the current area of distribution	Low	Moderate	HIGH
Rating of uncertainty	LOW	Moderate	High

801

802 2.12.2 - Impact on ecosystem services

803 Acacia saligna, as other Australian acacias, is a typical example of an alien plant species that modify 804 ecosystems and their disturbance regimes in ways that enhance their own persistence and suppress that of 805 native species through reinforcing feedback processes (Mehta et al., 2000; Gaertner et al., 2014, 2017). It 806 causes a wide range of impacts on ecosystems that increase with time and disturbance, transform habitats 807 and originate modifications that are difficult to reverse (regime shift). It affects the delivery of ecosystem 808 services and the benefits that society derives from them; it is known to disrupt provisioning, regulating, 809 supporting and cultural services as demonstrated by studies performed in South African fynbos and 810 riparian areas (e.g. Le Maitre et al., 2011; Gaertner et al., 2014).

811 In South Africa, several studies highlighted that economic benefits derived from the use of A. saligna 812 and other Australian acacias are often exceeded by the cost of negative impacts. For example, the benefits 813 associated to black wattle (Acacia mearnsii) use by commercial growers (pulp, tannin and charcoal industry) and rural users (firewood) amounted to 512 US\$ million in 1998 (1 US\$ = approximately 7 814 815 South African Rands) while the costs of lost streamflow (see below) are valued at 1 371 US\$ million, which result in a benefit-cost ratio far below 1 (De Wit et al., 2001; van Wilgen et al., 2012). In 816 817 comparison to A. mearnsii, A. saligna is much less planted and used by industrial growers in South Africa 818 and in other regions of the world, the benefit-cost ratio is likely to be even lower and landowners often 819 consider it as highly problematic. There are however two major exceptions to this general trend, where 820 benefits typically exceed negative impacts: (i) A. saligna is used in its native range for revegetation and

- restoration purposes without causing substantial environemntal damage and (ii) it is also used as a multipurpose species in arid ecosystems of **northern Africa**, where is not reported to cause adverse environmental impacts so far (Hobbs *et al.*, 2009; Kull *et al.*, 2011; Griffin *et al.*, 2011; Wilson *et al.*, 2011).
- 825
- 826
- 827
- 828 *Provisioning services*

829 The strongest documented impact of Australian acacias on ecosystem services is the reduction of both 830 river flow (surface runoff) and groundwater recharge - termed water flows - which reduces the amount of 831 water available for agriculture, industry and other human uses in Mediterranean areas, as well as for the flows required to sustain ecosystems downstream. Invasion in riparian habitats may even lead to complete 832 833 cessation of flow during the dry season (van Wilgen et al., 2008; Le Maitre et al., 2015; Gaertner et al., 834 2017). Due to high biomass, persistent foliage, high leaf area index and deep root system compared to native species, these invasive trees better intercept precipitation, have greater access to groundwater and 835 836 have increased evapotranspiration rates which cause water flows reduction (Le Maitre *et al.*, 2000, 2011; 837 Morris et al., 2011; Catford, 2017). van Wilgen et al. (2008) assessed that acacias (A. cyclops, A. 838 longifolia, A. mearnsii, A. melanoxylon and A. saligna) and other woody plants (Eucalyptus spp., Hakea 839 spp., Pinus pinaster and Prosopis glandulosa) reduce river flow in fynbos ecosystems by 15% (1 064 million m³ per year) and could potentially reduce it up to 37% (2,494 million m³ per year) if infestation of 840 alien plants were to reach their full potential (see graphs in Appendix 3). Similarly, alien woody plants 841 established in riparian ecosystems in the fynbos biome cause an annual recharge reduction of 842 843 groundwater aquifers of 4.4 million m³, which can extend to 36.1 million m³ for future levels of infestations. Depending on sources, time considered, and model used, the reduction of surface water 844 845 runoff due to Acacia saligna alone ranges from 11.7 million m³ to 209.9 million m³; although being 846 highly significant, this reduction is less than this estimated for A. cyclops (28.9-487.6 million m³) and A. 847 mearnsii (483.2-1077.4 million m³), both of them covering larger areas (Le Maitre et al., 2000; Le Maitre 848 *et al.*, 2016).

Australian acacias are also known to affect other provisioning services. They have been shown to increase vegetation biomass (Milton and Siegfried, 1981; Le Maitre *et al.*, 2011), but decrease the grazing capacity

- 851 of pristine vegetation in South Africa (van Wilgen *et al.*, 2008).
- 852

853 *Regulating and supporting services*

854 Studies in dense stands of A. saligna in the South African fynbos have documented drastic changes in 855 litterfall dynamics and nutrient cycling leading to a strong increase in organic matter and soil and 856 groundwater nitrogen levels (Witkowski, 1991b; Richardson and van Wilgen, 2004; Yelenik et al., 2004; 857 Jovanovic et al., 2009). It has been suggested that these changes may have marked effects on fire regime 858 and that fires will be more difficult to contain and potentially more damaging to ecosystems than fires in 859 natural vegetation because of the strong increase of fuel loads caused by the high biomass of A. saligna 860 and the relative accumulation of soil organic matter. But invasion is not likely to increase significantly 861 fire hazard compared to native shrubland under current normal weather conditions because of lower fuel 862 energy contents and higher moisture content of foliage; however, A. saligna may act to enhance fire 863 intensity under extreme weather conditions in fynbos ecosystems, that may be favoured by climate 864 change (i.e. air temperature > 30 °C, relative humidity < 20% and windspeed > 35 km/h) (van Wilgen and 865 Richardson, 1985; van Wilgen and Scott 2001; Richardson and van Wilgen, 2004; Le Maitre et al., 2011).

- 866
- 867 *Cultural services*

868 The presence of *A. saligna* also reduces the aesthetic and recreational quality of the fynbos due to 869 disappearance of its beautiful ericaceous flowers which attract tourists and nature photographers (Mehta,

870 2000). Acacia invasion is also considered to have strongly reduced the aesthetic value of 2,000 ha of the

- 871 Nizzanim LTER nature reserve, a unique coastal dune ecosystem in Israel, and have affected tourism
- 872 industry in this region (Lehrer *et al.*, 2013).
- 873 874

Ecosystem service (ES)	Does the pest impact on this ES	Short description of impact	Reference
Provisioning	Yes	Decreased diversity of fibre and food resource available, wood supply increased, water supply reduced.	Le Maitre (2000); Richardson and van Wilgen (2004); van Wilgen <i>et al.</i> (2008); Le Maitre <i>et al.</i> (2011)
Regulating and supporting	Yes	Nutrient cycling enhanced, alteration of native soil bacterial communities, microclimate altered, flood mitigation altered, habitats simplified and original ecosystem processes disrupted	Witkowski (1991b); Richardson and van Wilgen (2004); Yelenik <i>et al.</i> (2004); Jovanovic <i>et al.</i> (2009); Le Maitre <i>et al.</i> (2011); Crisóstomo <i>et al.</i> (2013)
Cultural	Yes	Recreational areas degraded and tourist experience reduced	Mehta (2000); Le Maitre <i>et al.</i> (2011); Lehrer <i>et al.</i> (2013)

Impact on ecosystem services			
Rating of the magnitude of impact in the current area of distribution	Low	Moderate	HIGH
Rating of uncertainty	Low	MODERATE	High

876

877 2.12.3 - Socio-economic impact

The cost of invasion of South African fynbos shrublands by invasive woody plants is huge. It has been 878 assessed that they have reduced the value of those ecosystems by over US\$ 11.75 billion amongst which 879 880 streamflow lost caused by Acacia mearnsii invasion amounts to US\$ 1.4 billion (Higgins et al., 1997; van 881 Wilgen et al., 2001). The annual loss of ecosystem services due to current level of infestation by A. 882 cyclops, A. longifolia, A. mearnsii and A. saligna in fynbos ecosystems amounted to 210 US\$ million for water provisioning, 21 US\$ million for the provision of grazing for livestock and 22 US\$ million for 883 biodiversity support (data calculated from tables 3 and 4 in De Lange and van Wilgen, 2010). 884 885 Unfortunately, no detailed assessment is available for the cost of A. saligna only regardless of the huge 886 surfaces it covers in South Africa (i.e. 1 850 000 ha invaded in 2000, for a condensed area of 108 000 887 ha²⁵) (Le Maitre *et al.*, 2000).

888 The strong hydrological impact of Australian acacias in **South Africa** (see above) led to the 889 implementation of a highly coordinated program to control invasive alien tree called 'Working for 890 Water'. It was initiated by the national government in 1995 to alleviate poverty (20,000 employment

²⁵ The condensed area is the mathematical equivalent of the total invaded area with the canopy cover adjusted to 100%.

- 891 opportunities over 15 years) and restore hydrological services by cutting down invasive woody species. 892 Over 1.2 million hectares were cleared within the first 8 years of the program, at a yearly cost of US\$ 35 893 million. Management costs to clear one hectare invaded by A. saligna including the use of fire to deplete 894 the soil-stored seed bank are greater than the costs of 1 man-year of labour. Clearing costs of A. saligna in 895 the fynbos biome incurred through the working for water program between 1995 and 2008 were valued 896 around US\$ 1 million per year (MacDonald and Wissel, 1992; van Wilgen et al., 2008; van Wilgen et al., 897 2012; Catford, 2017). The total cost of bringing invasive alien trees and shrubs under control in South 898 Africa is estimated to be around US\$ 1.2 billion, or roughly US\$ 60 million per year for the estimated 20 899 years that it will take to deal with the problem. However, by introducing biological control as a factor, it 900 was estimated that clearing costs over 20 years could be reduced to US\$ 400 million (or US\$ 20 million 901 per year), a far more manageable target. Concerning specifically A. saligna, it has been assessed that the 902 introduction of biocontrol agents since 1987 has effectively eliminated the need to proceed with 903 expensive mechanical control programmes, yielding a return on investment of \$ 800 for every \$ 1
- 904 invested in the research (van Wilgen *et al.*, 2000, 2001; Impson *et al.*, 2011).

Less data concerning the socio-economic impact of *A. saligna* are available from other regions. Lehrer and Bar (2011) and Lehrer *et al.* (2013) conducted a cost-benefit analysis of the conservation management program developed to reduce the risk of *A. saligna* invasion at the Nizzanim LTER nature reserve in **Israel**. Depending on technique adopted, the total eradication treatment costs ranged from 774 to 1,590 US\$ per acre; one-time cost to contain or eradicate the alien tree ranges between US\$ 195,000 and US\$ 400,000 which is less expensive that the annual mean willingness to pay (WTP) by visitors to protect this nature reserve.

912 In the **European Union** *A. saligna* is tackeld by many LIFE projects, thus a piece of information exists 913 on control costs, e.g., LIFE08NAT/IT/000353 (\notin 9.40 per square meter), LIFE13 NAT/IT/000433 914 (\notin 17,000.00 per ha) or LIFE13 NAT/CY/000176 (\notin 10,000.00 per ha labor cost, excluding the costs of the 915 herbicide) (data from Scalera *et al.*, 2017), while reports from another project from Cyprus have 916 estimated the labor cost of control at \notin 8,630 per ha (www.care-mediflora.eu).

- 917 Among potential socio-economic impacts of *A. saligna*, it is important to take into account that this alien
- 918 tree can be a host for *Xylella fastidiosa*-Codiro strain. Importantly, *Olea europaea* and *Acacia saligna* are
- 919 very commonly closely cultivated or planted in the Mediterranean region in the European Union.
- 920 Finally, *A. saligna* pollen grains have shown to be allergenic in Iran, according to Irian *et al.* (2013).
- 921

Impact on socio-economics			
Rating of the magnitude of impact in the current area of distribution	Low	Moderate	HIGH
Rating of uncertainty	Low	MODERATE	High

922

923 **2.13. Potential and actual impact in the PRA area**

In the European Union, *A. saligna* impacts on biodiversity mirrors the negative consequences documented
in Mediterranean-type shrublands and littoral dunes of the current areas of distribution (South Africa,
Middle East and Eastern Australia). Especially, sand dune ecosystems and riparian habitats are known to
be invaded by large and dense thickets of the invasive shrub (i.e. the so-called 'wattle forests'). In the
European Union *A. saligna* is tackeld by many LIFE projects, such as LIFE13 NAT/CY/000176,
LIFE13 NAT/ES/000586, LIFE08NAT/IT/000353, LIFE13 NAT/IT/000433, LIFE12 NAT/MT/000182
(data from Scalera *et al.*, 2017).

In **Cyprus**, the species has been widely planted and is currently considered amongst the most problematic

932 invasive alien plants in the country. It creates wattle forests replacing natural vegetation and threatens

933 several red listed plant species (e.g., Aegilops bicornis (Forssk.) Jaub. & Spach, Anthemis tomentosa,

934 Argyrolobium uniflorum Jaub. & Spach, Cladium mariscus (L.) Pohl, Crypsis factorovskyi Eig, Filago

935 mareotica Delile, Isolepis cernua (Vahl) Roem. & Schult., Juncus maritimus Lam., Linum maritimum L.,

- 936 Malcolmia nana (DC.) Boiss. var. glabra Meikle, Neurada procumbens L., Ononis diffusa Ten., Tamarix
- hampeana Boiss. & Heldr., Tsintides *et al.*, 2007) in sand dune ecosystems but also in riparian wetlands
- and salt marshes on the margins of the Akrotiri and the Larnaka lakes (EC habitats 1310, 1410 and 1420)
 and in arborescent matorrals with *Ziziphus* (EC habitats 5220*) (Hadjikyriakou and Hadjisterkotis, 2002;
- and in arborescent matorrals with *Ziziphus* (EC habitats 5220*) (Hadjikyriakou and Hadjisterkotis, 2002;
 Christodoulou, 2003; Hadjichambis, 2005; Delipetrou *et al.*, 2008; Peyton and Mountford, 2015;
- 940 Christodoulou, 2003; Hadjichambis, 2005; Delipetrou *et al.*, 2008; Peyton and Mountford, 2015; 941 Manolaki *et al.*, 2017). Importantly, all subpopulations of the endangered plant *Aegilops bicornis*
- 942 (Forssk.) Jaub. & Spach growing on sandy beaches and stabilized dunes near sea level are threatened by
- A. saligna invasion and by tourism development (Tsintides et al., 2007; Della et al., 2007; Christou et al.,
 2014). In addition, Lansdown et al. (2016) report the risk posed by A. saligna on Callitriche pulchra
- 945 Schotsm.

In Italy, as a result of frequent escape from plantations established during the 1950s for 946 947 reforestation/afforestation and for sand dune stabilization purposes, it forms dense monospecific stands in 948 Italian Mediterranean dune ecosystems (especially coastal pine dune wood (EC habitat 2270*) but also 949 Juniper dune scrublands (EC habitat 2250*) and dune sclerophyllous scrubs (EC habitat 2260*) where it 950 favours the development of ruderal grass species at the expense of plants typical of those protected 951 habitats (Del Vecchio et al., 2013). In Sardinia (Italy) it outcompetes the endemic species (Endangered 952 according to IUCN classification) Anchusa crispa Viv. subsp. maritima (Vals.) Selvi et Bigazzi (Farris et 953 al., 2013) on fixed coastal dunes with herbaceous vegetation ("grey dunes", HD 2130*). Similarly, in the 954 island of Sicily (Italy), Acacia saligna plantations are outcompeting the endemic species Anthyllis 955 hermanniae L. subsp. brutia Brullo et Giusso, which is Critically Endangered (according to IUCN 956 classification, IUCN 2001, 2003, 2006) in its Sicilian type locality (locus classicus et unicus), as reported 957 by Caruso (2012). A significant number of LIFE projects in Italy are locally eradicating or controlling A. 958 saligna in protected areas, e.g. from the habitat 2270* (HD, Wooded dunes with Pinus pinea and/or Pinus 959 pinaster) as in the case of the LIFE project LIFE NAT/IT/000262 "MAESTRALE", where the presence 960 of the non-native acacia reduces the total native diversity within the Pinus stands (Stanisci et al., 2012), 961 and in the Life PROVIDUNE (LIFE07NAT/IT/000519) and LIFE RES MARIS Project (LIFE13 NAT/IT/000433), both in the island of Sardinia (Italy) aiming to reduce negative impacts due to the 962 963 presence of A. saligna in the priority habitats 2250* and 2270* (Pinna et al., 2015; Acunto et al., 2017). 964 In the case of the LIFE NAT/IT/000262, the presence of A. saligna was shown to determine an increase 965 of the presence of ruderal and nitrophilous species such as Geranium purpureum e Oryzopsis miliacea 966 while reducing the presence of the species that typically characterize the dune habitats *2270 and *2250, 967 such as Smilax aspera and Pistacia lentiscus (Calabrese et al., 2017).

968 In Malta, *Tetraclinis articulata* (Regionally Endangered, IUCN) is jeopardized by habitat modification 969 and/or destruction (including land reclamation and the clearance of the vegetation) and human-induced 970 disturbance, including the introduction of alien species such as *Acacia saligna* and *Eucalyptus* spp. 971 Afforestation and reforestation programmes in its distribution range with indigenous and alien trees, 972 which do not form part of its biotope are also important threats. Competition from invasive species such 973 as alien *Pinus* spp. and particularly the native *P. halepensis* are also seen as threats (Sánchez Gómez *et al.*, 2011).

975 In Sesimbra County, **Portugal**, after being introduced for afforestation purposes, A. saligna has proven to 976 be very invasive in riparian habitats and sand dunes ecosystems and threatens several priority 977 conservation habitats: fixed coastal dunes with herbaceous vegetation (EC habitat 2130*), Atlantic 978 decalcified fixed dunes (EC habitat 2150*) and also Juniper dune scrublands (EC habitat 2250*) 979 (Gutierres et al., 2011). Crisóstomo et al. (2013) conducted a study to assess the diversity of symbiotic 980 root-nodulating bacteria associated with Acacia saligna, in newly colonized areas in Portugal and 981 Australia. their results supported the hypothesis that exotic *Bradyrhizobia* might have been co-introduced 982 with A. saligna in Portugal. This result highlights the risks of introducing exotic inoculants that might 983 facilitate the invasion of new areas and modify native soil bacterial communities, hindering the recovery 984 of ecosystems.

Although no study specifically addresses the effect of *A. saligna* on ecosystem services or its socioeconomic impacts within the European Union, the authors of the present PRA consider that they are similar to those documented within the current area of distribution because of similar ecological conditions and plant's behaviour. It is also assumed that *A. saligna* has a strong effect on water provisioning services and alters water balance (i.e. soil water depletion caused by increased evapotranspiration) in coastal dune ecosystems of the Mediterranean basin, as it was shown for another
invasive Australian acacia (*A. longifolia*) in the same habitat (Rascher *et al.*, 2011). Depending on
invasion stage, shrub density and management objective (eradication, containment or mitigation), control
costs may take very different values but is always dependent on the availability of substantial budgets
(Dufour-Dror, 2013a; Reynolds, 2017).

- 995
- 996 Will impacts be largely the same as in the current area of distribution? YES
- 997

998 2.14 Identification of the endangered area

999 According to the climatic modelling (Appendix 4, Figure 5. a b c d) the endangered area in the European 1000 Union is composed by significant parts of the land included in the Mediterranean Biogeographical region 1001 in Croatia, Cyprus, France, Greece, Italy, Malta, Portugal, Slovenia and Spain and in the generality 1002 of the Mediterranean islands (with the exception of the highest mountainous regions in Sicily, Sardinia, 1003 Corsica, Crete). In addition, the endangered area includes also part of the Atlantic Region in Northern 1004 Portugal and Spain and in Western France. Part of the Continental Region in Italy is included as well. The 1005 suitability maps for the 4 Acacia saligna subspecies have a very similar trend and shape; however, the 1006 total size of endangered area is higher for A. saligna subsp. lindlevi, A. saligna subsp. pruinescens, A. 1007 saligna subsp. stolonifera, than in the case of A. saligna subsp. saligna. For example, the Continental 1008 region in Italy and the Atlantic region in France are very likely not at risk from the A. saligna subsp. 1009 saligna but only from the other three subspecies. The Black sea coast (Bulgaria and Romania) also 1010 appears to be marginally suitable for the establishment of the 'pruinescens' subspecies.

1011 The main limiting factor preventing further predicted suitability appears to be low winter temperatures.

1012 Broad habitat types at risk in the endangered area include coastland, riparian wetlands, salt marshes,

1013 heathland and scrub.

1014 We considered in the modelling the four subspecies commonly described for Acacia saligna. 1015 Nevertheless, A. saligna subsp. saligna is the most important subspecies that has been commonly used as 1016 an ornamental and in re-vegetation programmes and is likely to be the subspecies most commonly utilised for agroforestry worldwide. Genetic contamination among the different genotypes are very likely to occur 1017 in the native and invasive range (Millar et al., 2008a). Importantly, the genetic studies in South Africa 1018 1019 show introduction efforts of A. saligna have led to an invasion that is characterized by unstructured, high 1020 genetic diversity that is divergent from that found in pure native lineages in Western Australia (Thompson 1021 *et al.*, 2012).

1022

1023 **2.15 Climate change**

1024 Climate change is altering - and will modify also in the long run - vital aspects of the environment like 1025 temperature and precipitation, the frequency of extreme weather events, as well as atmospheric 1026 composition and land cover. The temperature, atmospheric concentration of carbon dioxide (CO₂) and 1027 available nutrients are the key factors that will drive species survival; changes in these factors will most likely stress the ecosystems and the chances of invasions (Dukes and Money, 1999; Simberloff, 2000; 1028 1029 Dainese et al., 2017). Many scientists agree that climate change will alter destination habitat and increase 1030 vulnerability to invasion because of resource scarcity and increased competition among native fauna and 1031 flora. It remains uncertain whether increasing concentrations of CO_2 in the atmosphere will generally favour non-native plant species over native plant species. Some research is suggesting that elevated CO₂ 1032 1033 concentrations might hinder the pace of recovery of some native ecosystems after a major disturbance, 1034 like flood or fire. This could potentially lead to increased dominance of invaders in some regions (Dukes 1035 and Money, 1999).

1036 In addition, global environmental changes could create novel environments and directly increase the 1037 availability of plant resources. Alien plants often exhibit broad environmental tolerance and high 1038 phenotypic plasticity, facilitating their successful growth in novel environments with high resource 1039 availability (Jia *et al.*, 2016 and references cited therein).

According to the climatic projection for 2070, the endangered area in the European Union will increase 1040 1041 compared with the projection in the current climate (Appendix 4, Figure 6). The model outputs 1042 highlighted a high suitability for Acacia saligna s.l. in the Mediterranean Biogeographical region in Croatia, Cyprus, Italy, France, Greece, Malta, Portugal, Slovenia and Spain, and in the generality of the 1043 1044 Mediterranean islands, as well as in the Black Sea Biogeographical region in Bulgaria and Romania. In 1045 addition, the model outputs showed a high suitability also in the Atlantic Region of Belgium, Denmark, 1046 France, Netherlands, North Germany and Southern England. Part of the Continental Region in Denmark, 1047 Poland and Boreal Region in South Sweden are included as well. The Alpine Region is unsuitable to the 1048 establishment of A. saligna. The suitability maps for the four Acacia saligna subspecies have a very 1049 similar trend and shape, however, the total size of endangered area is higher for A. saligna subsp. lindlevi 1050 and A. saligna subsp. pruinescens, than in the case of A. saligna subsp. saligna and A. saligna subsp. 1051 stolonifera. For example, for A. saligna subsp. saligna and A. saligna subsp. stolonifera in East Europe 1052 are very likely not at risk, possibly because they may be conditioned by low temperatures. On the 1053 contrary, A. saligna subsp. lindleyi and A. saligna subsp. pruinescens are likely to occupy a larger part of 1054 the Continental biogeographical region and are also predicted to be able to establish in the Pannonian 1055 biogeographical region (Hungary).

1056 In the current climate the main limiting factor preventing further suitability appears to be low winter 1057 temperatures. Nevertheless, this factor in the future projection has been overcome, since it is shown a 1058 high suitability in colder regions. For example, A. saligna subsp. lindlevi and A. saligna subsp. 1059 pruinescens, would have in the future a high probability of establishment in Germany, Poland, Denmark 1060 and South Sweden, i.e. where the suitability was almost zero before. The 2070 model projection may 1061 underestimate the suitable range in the colder areas, since the key factor limiting spread in the EU is considered to be the severity and frequency of frosts. This may be linked to the coarse-scale modelling 1062 1063 that does not capture local/habitat environmental conditions. Certain changes would favour Acacia 1064 species, however, if frosts are still likely to occur, or increase in severity and frequency, then this will 1065 more than counter any positive effects or global warming.

1066 Important insight can be drawn for Mediterranean islands from an experiment conducted in the island of 1067 Sardinia (Italy) by Meloni et al. (2013). They showed that the optimal temperature range for germination 1068 of all populations of A. saligna (seeds collected in Sardinia) was 15-20 °C, but germination was also 1069 rather high at 25 °C. Increasing salt concentration influenced the germination capacity, causing a 1070 decrease in final percentages. In the presence of salt A. saligna germination is higher at low temperatures 1071 and it progressively decreases as the temperature increases. This is ecologically significant, in particular 1072 in coastal areas, since it indicates a need for a reduction in soil salinity for seed germination to occur, 1073 because the germination in saline environments usually occurs in spring when the temperatures are lower 1074 and soil salinity is reduced by precipitation in the late winter and spring. The investigations carried out by 1075 the Meloni et al. (2013) suggest, on the one hand, that the projected increase in temperatures and in 1076 summer drought length could limit the distribution of this species. On the other hand, A. saligna shows a 1077 tolerance to NaCl at the germination stage. A. saligna germination capacity is therefore one among the 1078 factors that will likely contribute, both in Sardinia and in other Mediterranean countries and territories, to 1079 an expansion of its populations in the framework of the future global change. In humid regions like 1080 Sydney, projected changes in the climate caused by atmospheric CO₂ enrichment (Clarke et al., 2011) 1081 have implications for dormancy in *A. saligna* and thus its potential to develop dormant seed banks.

Finally, climate change is expected to alter the geographic distribution of wildfires, a complex abiotic process that responds to a variety of spatial and environmental gradients (Krawchuk *et al.*, 2009), a process that could promote further establishment of *Acacia saligna* close to plantations and invaded sites and may also increase species flammability and reinforce a positive feedback loop between fire disturbance and invasion (van Wilgen and Richardson, 1985; Gaertner *et al.*, 2017).

1087

1088 2.15.1 - Define which climate projection is being used from 2050 to 2100

1089 Climate projection RCP 8.5 2070

- 1090 **Note:** RCP²⁶ 8.5 is the most extreme of the RCP scenarios, and may therefore represent the worst-case scenario for reasonably anticipated climate change.
- 1092

1093 2.15.2 - Components of climate change considered most relevant for A. saligna

- 1094Temperature (YES)Precipitation (YES) CO_2 levels (YES)1095Sea level rise (NO)Salinity (YES)Nitrogen deposition (NO)1096Acidification (NO)Land use change (YES)
- 1097

1098 2.15.3 - Influence of projected climate change scenarios on A. saligna

1099

Are the pathways likely to change due to climate change? (If yes, provide a new rating for likelihood and uncertainty)	Reference
The pathways are unlikely to change due to climate change	Expert opinion
Is the likelihood of establishment likely to change due to climate change? (If yes, provide a new rating for likelihood and uncertainty)	Reference
The likelihood of establishment is likely to increase in certain areas as a result of the increase in wildfires and winter and summer temperatures, but there is no specific evidence to support a new rating	Expert opinion; Webber <i>et al.</i> (2011); Gallardo <i>et al.</i> (2017)
Is the magnitude of spread likely to change due to climate change? (If yes , provide a new rating for the magnitude of spread and uncertainty)	Reference
The magnitude of spread is unlikely to change due to climate change	Expert opinion
Will impacts in the PRA area change due to climate change? (If yes, provide a new rating of magnitude of impact and uncertainty for biodiversity, ecosystem services and socio-economic impacts separately)	Reference
The impacts in the PRA may change due to climate change but there is no specific evidence to support a new rating	Expert opinion

²⁶ RCP stands for representative concentration pathways. The RCP8.5 combines assumptions about high population and relatively slow income growth with modest rates of technological change and energy intensity improvements, leading in the long term to high energy demand and GHG emissions in absence of climate change policies. Compared to the total set of Representative Concentration Pathways (RCPs), RCP8.5 thus corresponds to the pathway with the highest greenhouse gas emissions (Riahi *et al.*, 2011).

2.16 - Overall assessment of risk

Pathways for entry: Plants for planting			
Rating of the likelihood of entry for the pathway, plants or seeds for planting	LOW	Moderate	High
Rating of uncertainty	LOW	Moderate	High
Rating of the likelihood of establishment in the natural environment	nt in the PRA	A area	
Rating of the likelihood of establishment in the natural environment	Low	Moderate	HIGH
Rating of uncertainty	LOW	Moderate	High
Rating of the likelihood of establishment in the managed environm	ent in the Pl	RA area	
Rating of the likelihood of establishment in the managed environment	Low	Moderate	HIGH
Rating of uncertainty	LOW	Moderate	High
Magnitude of spread in the PRA area			
Rating of the magnitude of spread	Low	MODERATE	High
Rating of uncertainty	LOW	Moderate	High
Impact on biodiversity			
Rating of the magnitude of impact in the current area of distribution	Low	Moderate	HIGH
Rating of uncertainty	LOW	Moderate	High
Impact on ecosystem services			
Rating of the magnitude of impact in the current area of distribution	Low	Moderate	HIGH
Rating of uncertainty	Low	MODERATE	High
Impact on socio-economics			
Rating of the magnitude of impact in the current area of distribution	Low	Moderate	HIGH
Rating of uncertainty	Low	MODERATE	High

Will impacts in the PRA area be largely the same as in the current area of distribution? YES

1107 Uncertainty

Acacia saligna is a well-studied species (a large number of scientific papers are available on the Web of Science database) and has been introduced since a long time in the PRA area, where is presently described as naturalised and/or invasive in many sites, therefore the Authors would rank the uncertainty

- 1111 of the present PRA, in the whole document, as **LOW**.
- 1112

1113 Remarks

- 1114 A significant number of other Acacia species (e.g., A. dealbata and A. longifolia) are present and affect
- 1115 biodiversity and the related ecosystem services in the European Union, therefore the Authors of the
- 1116 present PRA would suggest to consider them in the context of the Regulation (EU) No. 1143/2014.
- 1117

2.21 – REFERENCES

- 1119 Abd El-Gawad, A. M. & El-Amier, Y. A. (2015). Allelopathy and Potential Impact of Invasive *Acacia saligna* (Labill.) Wendl. on 1120 Plant Diversity in the Nile Delta Coast of Egypt. *International Journal of Environmental Research*, 9(3): 923–932.
- Acunto, S., Bacchetta, G., Bordigoni, A., Cadoni, N., Cinti, M. F., Duràn Navarro, M., Frau, F., Lentini, L., Liggi, M. G., Masala, V., Meloni, F., Pinna, R., Podda, L. & Sanna, A. (2017). The LIFE+ project "RES MARIS Recovering Endangered habitats" in the Capo Carbonara MARIne area, Sardinia": first results. *Plant Sociology*, 54(1): 85–95. DOI 10.7338/pls2017541S1/11.
- Adair, R. J. (2008). Biological control of Australian native plants, in Australia, with an emphasis on acacias. *Muelleria*, 26(1): 67– 78.
- Amrani, S., Noureddine, N. E., Bhatnagar, T., Argandoña, M., Nieto, J. J. & Vargas, C. (2010). Phenotypic and genotypic characterization of rhizobia associated with Acacia saligna (Labill.) Wendl. in nurseries from Algeria. *Systematic and applied microbiology*, 33(1): 44–51.
- Anglister, N., Motro, U. & Yom-Tov, Y. (2005) The effect of *Acacia saligna* and dune stabilization on rodent populations in Ashdod-Nitzanim sands. In: F.A. Comin (Ed.), Abstract book of the World Conference on Ecological Restoration, Zaragoza, Spain, p 27.
- Arianoutsou, M., Bazos, I., Delipetrou, P. & Kokkoris, Y. (2010). The alien flora of Greece: taxonomy, life traits and habitat preferences. *Biological Invasions*, 12(10): 3525–3549.
- 1134 Arrigoni, P. V. (2010). Flora dell'Isola di Sardegna, Vol. III. Sassari: Carlo Delfino Ed. p. 550.
- Atkin, O. K., Schortemeyer, M., McFarlane, N. & Evans, J. R. (1998). Variation in the components of relative growth rate in 10
 Acacia species from contrasting environments. *Plant, Cell & Environment*, 21(10): 1007–1017.
- Bar, P., Cohen, O. & Shoshany, M. (2004). Invasion rate of the alien species *Acacia saligna* within coastal sand dune habitats in Israel. *Israel Journal of Plant Sciences*, 52(2): 115–124.
- Bazan, G. & Speciale, M. (2002). Processi di spontaneizzazione in Sicilia di Acacia saligna (Mimosaceae, Magnoliophyta).
 Quaderni di Botanica Ambientale e Applicata, 12: 99–100.
- Bennett, D. & George, R. (1993). Performance of tree species on the coastal plain. Department of Agriculture, unpublished report,
 Bunbury, Western Australia.
- 1143 Bennett, S. J. & Virtue, J. G. (2005). Salinity mitigation versus weed risks—can conflicts of interest in introducing new plants be 1144 resolved? *Australian Journal of Experimental Agriculture*, 44(12): 1141–1156.
- 1145 Ben Salem, H., Nefzaoui, A., Ben Salem, L. & Tisserand, J. L. (1997). Effect of *Acacia cyanophylla* Lindl. foliage supply on intake and digestion by sheep fed lucerne hay-based diets. *Animal Feed Science and Technology*, 68: 101–113.
- 1147Biegel, H.M. (1977). Check-list of ornamental plants used in Rhodesian parks and gardens. Rhodesia Agricultural Journal.1148Research Report No. 3. Page 18. (http://www.zimbabweflora.co.zw/speciesdata/literature-display.php?literature_id=16).
- Blanco-Canqui, H. (2016). Growing dedicated energy crops on marginal lands and ecosystem services. Soil Science Society of America Journal, 80(4): 845–858.
- Boufennara, S., Bouazza, L., Bodas, R., Bousseboua, H. & López S. (2013). Nutritive evaluation of foliage from some *Acacia* trees characteristic of Algerian arid and semi-arid areas. In: Ben Salem, H. & López-Francos, A. (Eds.). Feeding and management strategies to improve livestock productivity, welfare and product quality under climate change. Zaragoza: CIHEAM / INRAT / OEP / IRESA / FAO, 2013. p. 63–68 (Options Méditerranéennes : Série A. Séminaires Méditerranéens ; n. 107).
- 1155Bowen, M. R. (1988). A survey of tree planting in Somalia 1925-1985. O.F.I. Occasional Papers, No. 36, Oxford Forestry Institute,1156DepartmentofPlantSciences,UniversityofOxford,UK,40pp.1157(http://www.bodley.ox.ac.uk/users/millsr/isbes/ODLF/OP36.pdf).
- 1158 CABI (2017). Acacia saligna (Port Jackson wattle). http://www.cabi.org/isc/datasheet/2402 [Accessed 5th October 2017].
- Calabrese, V., Frate, L., Iannotta, F., Prisco, I. & Stanisci, A. (2017). *Acacia saligna*: specie invasiva delle coste molisane.
 Forest@14: 28-33 [online 2017-01-31] URL: http://www.sisef.it/forest@/contents/?id=efor2211-013.
- Carabias, J., Arriaga, V. & Cervantes Gutiérrez, V. (2007). Las políticas públicas de la restauración ambiental en México:
 limitantes, avances, rezagos y retos. Boletín de la Sociedad Botánica de México, 80 (Suplemento): 85–100 (http://www.redalyc.org/articulo.oa?id=57708009).
- Cariddi C., Saponari, M., Boscia, D., De Stradis, A., Loconsole, G., Nigro, F., Porcelli, F., Potere, O. & Martelli G.P. (2014).
 Isolation of a *Xylella fastidiosa* strain infecting olive and oleander in Apulia, Italy. *Journal of Plant Pathology*, 96(2): 425–429.
- 1166 Caruso, G. (2012). *Anthyllis hermanniae* L. subsp. *brutia* Brullo et Giusso. Schede per una Lista Rossa della flora vascolare e crittogamica Italiana. *Informatore Botanico Italiano*, 44(2): 411–413.
- 1168 Carruthers, J., Robin, L., Hattingh, J. P., Kull, C. A., Rangan, H. & van Wilgen, B. W. (2011). A native at home and abroad: the history, politics, ethics and aesthetics of acacias. *Diversity and Distributions*, 17: 810–821. DOI 10.1111/j.1472-
- 1170 4642.2011.00779.x.

- Catford, J. A. (2017). Hydrological impacts of biological invasions. In *Impact of Biological Invasions on Ecosystem Services* (pp. 63–80). Springer International Publishing.
- Celesti-Grapow, L., Alessandrini, A., Arrigoni, P. V., Banfi, E., Bernardo, L., Bovio, M., Brundu, G., Cagiotti, M. R., Camarda, I.,
 Carli E., Conti, F., Fascetti, S., Galasso, G., Gubellini, L., La Valva, V., Lucchese, F., Marchiori, S., Mazzola, P., Peccenini, S.,
 Poldini, L., Pretto, F., Prosser, F., Siniscalco, C., Villani, M. C., Viegi, L., Wilhalm, T. & Blasi, C. (2009). Inventory of the
 non-native flora of Italy. *Plant Biosystems*, 143(2): 386–430.
- Celesti-Grapow, L., Pretto, F., Carli, E. & Blasi, C. (2010). Flora vascolare alloctona e invasiva delle regioni d'Italia. Università
 degli Studi di Roma La Sapienza. p. 208.
- Celesti-Grapow, L., Bassi, L., Brundu, G., Camarda, I., Carli, E., D'Auria, G., Del Guacchio, E., Domina, G., Ferretti, G., Foggi,
 B., Lazzaro, L., Mazzola, P., Peccenini, S., Pretto, F., Stinca, A. & Blasi, C. (2016). Plant invasions on small Mediterranean
 islands: An overview. *Plant Biosystems*,150(5): 1119–1133.
- 1182 Chambouleyron, M. (2012). Contribution a la connaissance de la flore de la péninsule Tingitane (Maroc). Lagacalia, 32: 35–227.
- Christodoulou, C. S. (2003). The impact of *Acacia saligna* invasion on the autochthonous communities of the Akrotiri salt marshes.
 B.Sc. thesis. Department of Forestry, University of Central Lancashire.
- Christou, E., Bareka, P. & Kamari, G. (2014). Biosystematic study of 11 plant taxa from Cyprus. *Caryologia*, 191–198. DOI 10.1080/00087114.2014.931643.
- 1187 Clarke, H. G., Smith, P. L. & Pitman, A. J. (2011). Regional signatures of future fire weather over eastern Australia from global climate models. *International Journal of Wildland Fire*, 20: 550–562.
- Cohen, O., Riov, J., Katan, J., Gamliel, A. & Bar, P. (2008). Reducing persistent seed banks of invasive plants by soil solarization—the case of *Acacia saligna. Weed Science*, 56(6): 860–865.
- 1191 Cohen, O. & Bar, P. (2017). The impact of *Acacia saligna* invasion on the indigenous vegetation in various coastal habitats in 1192 Israel and its implication for nature conservation. *Israel Journal of Plant Sciences*, 1–11.
- CoNABio, (2008). Capital natural de México, vol. III; Políticas públicas y perspectivas de sustentabilidad. Comisión Nacional para el Conocimiento y Uso de la Biodiversidad, México.
- Coutts-Smith, A. & Downey, P. (2006). Impact of weeds on threatened biodiversity in New South Wales. CRC for Australian
 Weed Management, Glen Osmond.
- 1197 Correia, M., Castro, S., Ferrero, V., Crisóstomo, J. A. & Rodríguez-Echeverría, S. (2014). Reproductive biology and success of 1198 invasive Australian acacias in Portugal. *Botanical Journal of the Linnean Society*, 174: 574–588. DOI 10.1111/boj.12155.
- 1199 Crisóstomo, J. A., Rodríguez-Echeverría, S. & Freitas, H. (2013). Co-introduction of exotic rhizobia to the rhizosphere of the 1200 invasive legume Acacia saligna, an intercontinental study. *Applied Soil Ecology*, 64: 118–126.
- 1201 Crompton, H. (1992). Acacia saligna for dryland fodder and soil stabilization. NFT highlights 92–03. Nitrogen Fixing Tree
 Association: Hawaii.
- 1203 Cronk, Q. C. B. & Fuller, J. L. (1995). Plant invaders: the threat to natural ecosystems. Chapman & Hall Ltd, London, 241 pp.
- 1204 Crosti, R., Cascone, C. & Cipollaro, S. (2010). Use of a weed risk assessment for the Mediterranean region of Central Italy to 1205 prevent loss of functionality and biodiversity in agro-ecosystems. *Biological Invasions*, 12(6): 1607–1616.
- Dainese, M., Aikio, S., Hulme, P. E., Bertolli, A., Prosser. F. & Marini, L. (2017). Human disturbance and upward expansion of plants in a warming climate. *Nature Climate Change*, 7: 577–580. DOI 10.1038/nclimate3337.
- 1208 Dale, R.I. (1953). A Descriptive List of the Introduced Trees of the Uganda Protectorate. Government of Uganda. 76 pp.
- 1209 Danin, A. (2000). The inclusion of adventive plants in the second edition of Flora Palaestina. *Willdenowia*, 30(2): 305–314.
- 1210 Da Silva Vieira, (2002). Flora da Madeira. Plantas vasculares naturalizadas no Arquipélago de Madeira. Bol. Mus. Mun. Funchal, supl. N. 8: 5–281.
- Dauber, J., Brown, C., Fernando, A. L., Finnan, J., Krasuska, E., Ponitka, J. & Weih, M. (2012). Bioenergy from "surplus" land:
 environmental and socio-economic implications. *BioRisk*, 7: 5–50.
- 1214 Degen, A. A., Becker, K., Makkar, H. P. & Borowy, N. (1995). Acacia saligna as a fodder tree for desert livestock and the 1215 interaction of its tannins with fibre fractions. *Journal of the Science of Food and Agriculture*, 68(1): 65–71.
- 1216 Delipetrou, P., Makhzoumi, J., Dimopoulos, P. & Georghiou, K. (2008). Cyprus. In Mediterranean Island Landscapes. Springer 1217 Netherlands, (pp. 170–203).
- Della, A., Hadjichambis, A. & Paraskeva-Hadjichambi, D. (2007). *Aegilops bicornis* (Forssk.) Jaub & Spach. In: Tsintides, T.,
 Christodoulou, C.S., Delipetrou, P., Georghiou, K. (Eds.). The Red Data Book of the flora of Cyprus. Nicosia: Cyprus Forestry
 Association; p. 84.
- 1221 Del Vecchio, S., Acosta, A. & Stanisci, A. (2013). The impact of *Acacia saligna* invasion on Italian coastal dune EC habitats. *C. R.* 1222 *Biologies*, 336: 364–369.

- 1223 De Lange, W. J. & van Wilgen, B. W. (2010). An economic assessment of the contribution of biological control to the management 1224 of invasive alien plants and to the protection of ecosystem services in South Africa. *Biological Invasions*, 12(12): 4113–4124.
- 1225 Derbel, S., Cortina, J. & Chaieb, M. (2009). *Acacia saligna* plantation impact on soil surface properties and vascular plant species composition in central Tunisia. *Arid land research and management*, 23(1): 28–46.
- 1227 De Wit, M. P., Crookes, D. J. & Van Wilgen, B. W. (2001). Conflicts of interest in environmental management: estimating the costs and benefits of a tree invasion. *Biological invasions*, 3(2): 167–178.
- Di Castri, F., Hansen, A. J. & Debussche, M. (Eds.) (1990). Biological Invasion in Europe and the Mediterranean Basin. Springer
 Science & Business Media, 463 pp.
- 1231 Domina, G. & Mazzola, P. (2008). Flora ornamentale delle isole circumsiciliane. Quad. Bot. Amb. Appl., 19: 107-119.
- Doran, J. C. & Turnbull, J. W. (1997). Australian trees and shrubs: species for land rehabilitation and farm planting in the tropics.
 Ed. John W. Turnbull. Vol. 24. Canberra: Australian Centre for International Agricultural Research.
- 1234 Droppelman, K. J., Ephrath, J. E. & Berliner, P. R. (2000). Tree/crop complementarity in an arid zone runoff agroforestry system in 1235 northern Kenya. *Agroforestry Systematics*, 50: 1–16.
- 1236 Dufour-Dror, J. M. (2012) Alien invasive plants in Israel. Ahva, Jerusalem, 217 pp.
- 1237 Dufour-Dror, J. M. (2013a) Guide for the Control of Invasive Trees in Natural Areas in Cyprus: Strategies and Technical Aspects.
 1238 Department of Forests, Republic of Cyprus. p.25.
- 1239 Dufour-Dror, J. M. (2013b). Israel's Least Wanted Alien Ornamental Plant Species First Edition, July 2013. 1240 http://www.sviva.gov.il/English/env topics/biodiversity/Documents/InvasiveSpecies-July2013.pdf [Accessed 16th May 2017].
- 1241 Dukes, J. S. & Mooney, H. A. (1999). Does global change increase the success of biological invaders? *Trends in Ecology & Evolution*, (4): 135–139.
- 1243 Dures, S. G. & Cumming, G. S. (2010). The confounding influence of homogenising invasive species in a globally endangered and 1244 largely urban biome: Does habitat quality dominate avian biodiversity? *Biological Conservation*, 143(3): 768–777.
- Ebinger, J. E. & Seigler, D. S. (2014). A Genus Treatment for *Acacia* from Legumes of Arizona: An Illustrated Flora and Reference. *Desert Plants*, 30(1); 19–28. http://arizona.openrepository.com/arizona/handle/10150/621584
- EFSA (European Food Safety Authority), (2016). Scientific report on the update of a database of host plants of *Xylella fastidiosa*.
 EFSA Journal, 14(2): 4378, 40 pp. DOI 10.2903/j.efsa.2016.4378.
- EFSA PLH Panel (EFSA Panel on Plant Health), (2015). Scientific Opinion on the risks to plant health posed by *Xylella fastidiosa* in the EU territory, with the identification and evaluation of risk reduction options. *EFSA Journal*, 13(1): 3989, 262 pp., DOI 10.2903/j.efsa.2015.3989.
- El-Bana, M. I. (2008). Effect of Invasion by Exotic *Acacia saligna* (Labill.) H. Wendl. on Native Species Diversity Across an
 Aridity Gradient Along the Coastal Mediterranean Dunes of Sinai Peninsula. *Catrina*, 3(2): 41–48.
- Elbeaino, T., Yaseen, T., Valentini, F., Ben Moussa, I. E., Mazzoni V. & D'Onghia, A. M. (2014). Identification of three potential
 insect vectors of *Xylella fastidiosa* in southern Italy. *Phytopathologia Mediterranea*, 53(2): 328–332.
- El Lakany, M. H. (1987). Use of Australian acacias in North Africa. In: Australian acacias in developing countries. In: Turnbull, J.
 W. (Ed.), ACIAR Proceedings, 16, Canberra, 118–125 (http://aciar.gov.au/files/node/13315/pr16_pdf_11161.pdf).
- El Shaer, H. (2000). Utilization of *Acacia saligna* as livestock fodder in arid and semi-arid areas in Egypt. In: Sulas, L. (Ed.).
 Legumes for Mediterranean forage crops, pastures and alternative uses. Zaragoza: CIHEAM, 2000. p. 213–217 (Cahiers Options Méditerranéennes; n. 45).
- Ens, E. J., French, K. & Bremner, J. B. (2009). Evidence for allelopathy as a mechanism of community composition change by an invasive exotic shrub *Chrysanthemoides monilifera* spp. *rotundata*. *Plant Soil*, 316: 125–137.
- 1263 Facciotto, G. & Nervo, G. (2011). Biomass production of fast growing species in a short rotation coppice in Sicily (Italy). *Orion*, 94: 1–7.
- Fadl, M. A., Farrag, H. F. & Al-Sherif, E. A. (2015). Floristic composition and vegetation analysis of wild legumes in Taif district,
 Saudi Arabia. International Research Journal of Agricultural Science and Soil Science (ISSN: 2251-0044) Vol. 5(2) pp. 74–80,
 DOI 10.14303/irjas.2015.032.
- Farris. E., Carbini, C., Cabriolu, A. M. & Pisanu, S. (2013). Anchusa crispa Viv. subsp. maritima (Vals.) Selvi et Bigazzi. Schede
 per una Lista Rossa della flora vascolare e crittogamica Italiana. Informatore Botanico Italiano, 45(2): 319-390
 (http://www.societabotanicaitaliana.it/SBI/IBI%2045%20(2)%202013/319-
- 1271 390%20Schede%20per%20una%20Lista%20Rossa%20della%20Flora%20vascolare%20e%20crittogamica%20Italiana.pdf).
- Fill, J. M., Forsyth, G. G., Kritzinger-Klopper, S., Le Maitre, D. C. & van Wilgen, B. W. (2017). An assessment of the effectiveness of a long-term ecosystem restoration project in a fynbos shrubland catchment in South Africa. *Journal of environmental management*, 185: 1–10.
- 1275 French, K. & Major, R. E. (2001). Effect of an exotic Acacia (Fabaceae) on ant assemblages in South African fynbos. *Austral* 1276 *Ecology*, 26(4): 303–310.

- 1277 Fried, G. (2010). Prioritization of Potential Invasive Alien Plants in France. In Proceedings of the International Workshop 1278 "Invasive Plants in Mediterranean Type Regions of the World" (pp. 2–6).
- 1279 Fried, G. (2012). Guide des plantes invasives. Ed. Belin, France, 272 pp.
- 1280 García, R. A., Pauchard, A. & Peña, E. (2007). Seed bank, regeneration and growth of *Teline monspessulana* (L.) K.Koch after a 1281 forest fire. *Gayana Botánica*, 64: 201–210.
- Gaertner, M., Den Breeyen, A., Hui, C. & Richardson, D. M. (2009). Impacts of alien plant invasions on species richness in Mediterranean-type ecosystems: a meta-analysis. *Progress in Physical Geography*, 33(3), 319–338.
- Gaertner, M., Nottebrock, H., Fourie, H., Privett, S. D. & Richardson, D. M. (2012). Plant invasions, restoration, and economics:
 Perspectives from South African fynbos. *Perspectives in plant ecology, evolution and systematics*, 14(5): 341–353.
- 1286 Gaertner, M., Biggs, R., Te Beest, M., Hui, C., Molofsky, J. & Richardson, D. M. (2014). Invasive plants as drivers of regime 1287 shifts: identifying high-priority invaders that alter feedback relationships. *Diversity and Distributions*, 20(7): 733–744.
- Gaertner, M., Le Maitre, D. C. & Esler, K. J. (2017). Alterations of disturbance regimes by plant and animal invaders. In *Impact of Biological Invasions on Ecosystem Services* (pp. 249–259). Springer International Publishing.
- Galanos, C. J. (2015). The alien flora of terrestrial and marine ecosystems of Rodos island (SE Aegean), Greece. Willdenowia, 45(2): 261-278. https://doi.org/10.3372/wi.45.45211
- Galatowitsch, S. & Richardson, D. M. (2005). Riparian scrub recovery after clearing of invasive alien trees in headwater streams of the Western Cape, South Africa. *Biological Conservation*, 122(4): 509–521.
- Gallardo, B., Aldridge, D. C., González-Moreno, P., Pergl, J., Pizarro, M., Pyšek, P., Thuiller, W., Yesson, C. & Vilà, M. (2017).
 Protected areas offer refuge from invasive species spreading under climate change. *Global Change Biology*, 1–13.
- García Gallo, A., Wildpret de la Torre, W. & Martín Rodríguez, V. (2008). Especies vegetales consideradas invasoras de hábitats,
 en la Historia Natural de Canarias. *Lazaroa*, 29: 49–67.
- Gasol, C. M., Brun, F., Mosso, A., Reieradevall, J. & Gabarrell, X. (2010). Economic assessment and comparison of acacia energy ropy with annual traditional crops in Southern Europe. *Energy Policy*, 38: 592–597.
- Gassó, N., Basnou, C. & Vila, M. (2010). Predicting plant invaders in the Mediterranean through a weed risk assessment system.
 Biological Invasions, 12(3): 463–476.
- George, N., Byrne, M. & Yan, G. (2008). Mixed mating with preferential outcrossing in *Acacia saligna* (Labill.) H.Wendl.
 (Leguminosae: Mimosoideae). *Silvae Genetica*, 57: 139–145.
- Gibson, M. R., Richardson, D. M., Marchante, E., Marchante, H., Rodger, J. G., Stone, G. N., Byrne, M., Fuentes-Ramírez, A.,
 George, N., Harris, C., Johnson, S. D., Le Roux, J. J., Miller, J. T., Murphy, D. J., Pauw, A., Prescott, M. N., Wandrag E. M. &
 Wilson, J. R. U. (2011). Reproductive biology of Australian acacias: important mediator of invasiveness? *Diversity and Distributions*, 17(5): 911–933.
- Gibson, M. R., Richardson, D. M. & Pauw, A. (2012). Can floral traits predict an invasive plant's impact on native plant–pollinator communities? *Journal of Ecology*, 100(5): 1216–1223.
- Gibson, M. R., Pauw, A. & Richardson, D. M. (2013). Decreased insect visitation to a native species caused by an invasive tree in the Cape Floristic Region. *Biological Conservation*, 157: 196–203.
- 1312 Giovanetti, M., Vuković, N. & Jelaska, S. D. (2014). Australian acacias across eastern Adriatic abundant but not aggressive.
 1313 Periodicum Biologorum, 116(3): 275–283.
- Giovanetti, M., Mariotti Lippi, M., Foggi, B. & Giuliani, C. (2015) Exploitation of the invasive *Acacia pycnantha* pollen and nectar resources by the native bee Apis mellifera. *Ecological Research*, 30 (6): 1065–1072. https://doi.org/10.1007/s11284-015-1308-9
- Griffin, A. R., Midgley, S. J., Bush, D., Cunningham, P. J. & Rinaudo, A. T. (2011). Global uses of Australian acacias: recent trends and future prospects. *Diversity and Distributions*, 17. DOI 10.1111/j.1472-4642.2011.00814.x.
- 1319 Groves, R. H. (1994). Australian Vegetation, Second volume. Cambridge University Press, New York.
- Gutierres, F., Gil, A., Reis, E., Lobo, A., Neto, C., Calado, H. & Costa, J. C. (2011). *Acacia saligna* (Labill.) H. Wendl in the Sesimbra Council: Invaded habitats and potential distribution modeling. *Journal of Coastal Research*, SI 64 (Proceedings of the 11th International Coastal Symposium), Szczecin, Poland, ISSN 0749-0208.
- 1323Gwaze, D. P. (1987). Status of Australian Acacias in Zimbabwe. In: Australian acacias in developing countries. J. W. Turnbull1324(ed.), ACIAR Proceedings, 16, Canberra, 126–127. (http://aciar.gov.au/files/node/13315/pr16_pdf_11161.pdf).
- Hadjichambis, A. Ch. (2005). Conservation biology of threatened coastal habitats of Cyprus: flora, vegetation, ecology and management. Ph.D. Thesis. Department of Biology, University of Athens, Athens. (In Greek).
- Hadjikyriakou, G. & Hadjisterkotis, E. (2002). The adventive plants of Cyprus with new records of invasive species. Zeitschrift für Jagdwissenschaft, 48(1): 59–71.
- Hadjisterkotis, E. (2008). Review of biodiversity research results from Cyprus that directly contribute to the sustainable use of
 biodiversity in Europe. University of Nicosia, Unit of Environmental Studies, Nicosia, Cyprus.

- 1331 Hall, N. & Turnbull, J. W. (1976). Australian acacias. CSIRO Division of Forest Research 4.
- Hand, R., Hadjikyriakou, G. N. & Christodoulou, C. S. (eds.) (2011– continuously updated). Flora of Cyprus a dynamic checklist. Published at http://www.flora-of-cyprus.eu/; (http://www.flora-of-cyprus.eu/cdm_dataportal/taxon/e3e90ca6-d95e-41fc-815f-9b2740569bee)
- Heenan, P. B., de Lange, P. J., Cameron, E. K., Ogle, C. C. & Champion, P. D. (2004). Checklist of dicotyledons, gymnosperms, and pteridophytes naturalised or casual in New Zealand: additional records 2001–2003. *New Zealand Journal of Botany*, 42: 797–814.
- Henderson, L. (2001). Alien weeds and invasive plants: a complete guide to declared weeds and invaders in South Africa.
 Handbook No. 12. 300 pp. Roodeplaat, South Africa, ARC. Plant Protection Research Institute.
- Hernández, L., Martínez-Fernández, J., Cañellas, I. & de la Cueva, A. V. (2014). Assessing spatio-temporal rates, patterns and determinants of biological invasions in forest ecosystems. The case of *Acacia* species in NW Spain. *Forest Ecology and Management*, 329: 206–213.
- Higgins, S. I., Turpie, J. K., Costanza, R., Cowling, R. M., Le Maitre, D. C., Marais, C. & Midgley, G. F. (1997). An ecological economic simulation model of mountain fynbos ecosystems: dynamics, valuation and management. *Ecological Economics*, 22(2): 155–169.
- Hijmans R. J., S. E. Cameron, J. L. Parra, P. G. Jones & Jarvis, A. (2005). Very high resolution interpolated climate surfaces for
 global land areas. *International Journal of Climatology*, 25: 1965–1978.
- Hobbs, T.J., Bartle, J. & Bennell, M. (2009) Reviews of High Priority Species for Woody Biomass Crops in Lower Rainfall
 Southern Australia, Rural Industries Research and Development Corporation (RIRDC) Publication No 09/044, 191 pp.
- Hoffman, M. T. & Mitchell, D. T. (1986). Root morphology of legume spp. in the south-western Cape and the relationship of vesicular-arbuscular mycorrhizas with dry mass and phosphorus content of *Acacia saligna* seedlings. *South African Journal of Botany*, 52: 316–320.
- 1353 Holmes, P. M. (1990a). Dispersal and predation in alien Acacia. Oecologia, 83(2): 288–290.
- Holmes, P. M. (1990b). Dispersal and predation of alien *Acacia* seeds: Effects of season and invading stand density. *South African Journal of Botany*, 56: 428–34.
- Holmes, P. M. (2008). Optimal ground preparation treatments for restoring lowland Sand Fynbos vegetation on old fields. *South African Journal of Botany*, 74(1): 33–40.
- Holmes, P. M., Macdonald, I. A. W. & Juritz, J. (1987). Effects of clearing treatment on seed banks of the alien invasive shrubs
 Acacia saligna and *Acacia cyclops* in the southern and south-western Cape, South Africa. *Journal of Applied Ecology*, 1045–1051.
- Holmes, P. M. & Cowling R. M. (1997). The effects of invasion by *Acacia saligna* on the guild structure and regeneration
 capabilities of South African fynbos shrublands. *Journal of Applied Ecology*, 34: 317–32.
- Holmes, P. M., Richardson, D. M., Van Wilgen, B. W. & Gelderblom, C. (2000). Recovery of South African fynbos vegetation
 following alien woody plant clearing and fire: implications for restoration. *Austral Ecology*, 25(6): 631–639.
- House, S., Nester, M., Taylor, D., King, J. & Hinchley, D. (1998). Selecting trees for the rehabilitation of saline sites. Technical
 Paper 52. Queensland Department of Primary Industries. Australia.
- 1367 Iglewicz, B. & Hoaglin, D. C. (1993). How to Detect and Handle Outliers. Milwaukee, WI: ASQ Quality Press.
- Impson, F. A. C., Kleinjan, C. A., Hoffmann, J. H., Post, J. A. & Wood, A. R. (2011). Biological control of Australian Acacia species and *Paraserianthes lophantha* (Willd.) Nielsen (*Mimosaceae*) in South Africa. *African Entomology*, 19(2): 186–207.
- Irian, S., Majd, A., Hoseinizadeh, A. & Jonubi, P. (2013). A comparative study on the allergenicity, structure, and ultrastructure of two *Acacia* pollen grains in guinea pigs. *Aerobiologia*, 29: 333–339. DOI 10.1007/s10453-012-9283-x
- 1372 IUCN. (2001). IUCN Red List Categories and Criteria: version 3.1. Gland & Cambridge: IUCN Species Survival Commission.
- 1373 IUCN. (2003). Guidelines for Application of IUCN Red List Criteria at Regional Levels: version 3.0. Gland & Cambridge: IUCN
 1374 Species Survival Commission.
- 1375 IUCN. (2006). Guidelines for Using the Red List Categories and Criteria: version 6.1. Standards and Petitions Working Group for1376 the IUCN SSC Biodiversity Assessments Sub-Committee.
- 1377 Jaccard, P. (1926). Les dunes des Mogador et leur fixation. Jour. Forest. Suisse, 77: 196-202.
- 1378 Jeanmonod, D. (Ed.) (2015). Notes on Corsican flora, XXV. *Candollea* 70: 109–140. In French, English and French abstracts.
 1379 DOI: http://dx.doi.org/10.15553/c2015v701a10
- Jeger, M. J., Pautasso, M., Stancanelli, G. & Vos, S. (2016). The EFSA assessment of *Trichilogaster acaciaelongifoliae* as biocontrol agent of the invasive alien plant *Acacia longifolia*: a new area of activity for the EFSA Plant Health Panel? *EPPO Bulletin*, 46(2): 270–274.
- Jia, J., Dai. Z., Li, F. & Liu, Y. (2016). How Will Global Environmental Changes Affect the Growth of Alien Plants? *Frontiers in Plant Science*. DOI: 10.3389/fpls.2016.01623.

- Jolly, W., Cochrane, M. A., Freeborn, P. H., Holden, Z. A., Brown, T. J., Williamson, G. J. & Bowman, D. M. J. S. (2015).
 Climate-induced variations in global wildfire danger from 1979 to 2013. *Nature Communications*, 6: 7537. DOI: 10.1038/ncomms8537
- Jovanovic, N. Z., Israel, S., Tredoux, G., Soltau, L., Le Maitre, D., Rusinga, F., Rozanov, A. & Van der Merwe, N. (2009).
 Nitrogen dynamics in land cleared of alien vegetation (*Acacia saligna*) and impacts on groundwater at Riverlands Nature Reserve (Western Cape, South Africa). *Water SA*, 35(1): 37–44.
- Kessy, B. S. (1987). Growth of Australian Acacias in Tanzania. In: Turnbull, J. W. (Ed.), Australian acacias in developing countries. ACIAR Proceedings, 16, Canberra, 123–125 (http://aciar.gov.au/files/node/13315/pr16 pdf 11161.pdf).
- Killeen. T. J., García, E. E. & Beck, S. G. (Eds.) (1993). Guía de Arboles de Bolivia. Herbario Nacional de Bolivia & Missouri
 Botanical Garden, 958 pp.
- 1395 Knight, A., Blott, K., Portelli, M. & Hignett, C. (2002). Use of tree and shrub belts to control leakage in three dryland cropping 1396 environments. *Australian Journal of Agricultural Research*, 53(5): 571–586.
- Krawchuk, M. A., Moritz, M. A., Parisien, M-A., Van Dorn, J. & Hayhoe, K. (2009). Global Pyrogeography: The Current and Future Distribution of Wildfire. PLoS ONE4(4): e5102. DOI 10.1371/journal.pone.0005102
- 1399Krupek, A., Gaertner, M., Holmes, P. M. & Esler, K. J. (2016). Assessment of post-burn removal methods for Acacia saligna in
Cape Flats Sand Fynbos, with consideration of indigenous plant recovery. South African Journal of Botany, 105: 211–217.
- 1401
 Kull, C. A., Shackleton, C. M., Cunningham, P. J., Ducatillon, C., Dufour-Dror, J.-M., Esler, K. J., Friday, J. B., Gouveia, A. C., Griffin, A. R., Marchante, E., Midgley, S. J., Pauchard, A., Rangan, H., Richardson, D. M., Rinaudo, T., Tassin, J., Urgenson, L. S., von Maltitz, G. P., Zenni, R. D. & Zylstra, M. J. (2011). Adoption, use and perception of Australian acacias around the world. *Diversity and Distributions*, 17: 822–836. DOI 10.1111/j.1472-4642.2011.00783.x.
- 1405 27-44. Kunkel. G. (1969). Aliens to the Canary Flora. Cuadernos de botánica canaria. 5: 1406 http://www.mdc.ulpgc.es/cdm/ref/collection/cbotanica/id/163
- Lansdown, R. V., Kefalas, K. & Bazos, I. (2016). New information on the status and distribution of *Callitriche pulchra* (Plantaginaceae), including a first record from Cyprus. *Willdenowia*, 46: 379–385. DOI: http://dx.doi.org/10.3372/wi.46.46306
- Lazzaro, L., Ferretti, G., Giuliani, C. & Foggi, B. (2014). A checklist of the alien flora of the Tuscan Archipelago (Italy). Webbia, 69: 157–176.
- Lehmann, J., Weigl, D., Peter, I., Droppelmann, K., Gebauer, G., Goldbach, H. & Zech, W. (1999). Nutrient interactions of alley cropped *Sorghum bicolor* and *Acacia saligna* in a runoff irrigation system in Northern Kenya. *Plant and Soil*, 210: 249–262.
- Le Houérou, H. N. (2000). Utilization of Fodder Trees and Shrubs in the Arid and Semiarid Zones of West Asia and North Africa.
 Arid Soil Research and Rehabilitation, 14(2): 101–135.
- 1415 Le Houérou, H. N. (2002). Multipurpose germplasm of fodder shrub and trees for the rehabilitation of arid and semi-arid land in the Mediterranean isoclimatic zone. CIHEAM: Centre International de Hautes Etudes Agronomiques Méditerranéennes, Série
 1417 B: Etudes et Recherches No. 37 Options Mediterraneennes, Zaragoza.
- 1418 Le Houérou, H. N. & Pontanier, P. (1987). Les plantations sylvo-pastorales dans la zone aride de Tunisie. Notes techniques du 1419 MAB, No 18. UNESCO, Paris.
- Lehrer, D., Becker, N. & Bar, P. K. (2011). The economic impact of the invasion of *Acacia saligna* in Israel. *International Journal* of Sustainable Development & World Ecology, 18(2): 118–127.
- Lehrer, D., Becker, N. & Bar, P. K. (2013). The value of coastal sand dunes as a measure to plan an optimal policy for invasive plant species: the case of the *Acacia saligna* at the Nizzanim LTER coastal sand dune nature reserve, Israel. In: M. L. Martínez *et al.* (Eds.), Restoration of coastal dunes, Springer Berlin Heidelberg, pp. 273–288.
- Leino, M.W. & Edqvist, J. (2010). Germination of 151-year old Acacia spp. seeds. Genet Resour Crop Evol, 57: 741.
 https://doi.org/10.1007/s10722-009-9512-5.
- Le Maitre, D. C., Versfeld, D. B. & Chapman, R. A. (2000). Impact of invading alien plants on surface water resources in South Africa: A preliminary assessment. *Water SA*, 26(3): 397–408.
- Le Maitre, D. C., Gaertner, M., Marchante, E., Ens, E. J., Holmes, P. M., Pauchard, A., O'Farrell, P. J., Rogers, A. M., Blanchard, R., Blignaut, J. & Richardson, D. M. (2011). Impacts of invasive Australian acacias: implications for management and restoration. *Diversity and Distributions*, 17(5): 1015–1029.
- Le Maitre, D. C., Gush, M. B. & Dzikiti, S. (2015). Impacts of invading alien plant species on water flows at stand and catchment scales. *AoB Plants*, 7: plv043. DOI 10.1093/aobpla/plv043.
- Le Maitre, D. C., Forsyth, G. G., Dzikiti, S. & Gush, M. B. (2016). Estimates of the impacts of invasive alien plants on water flows in South Africa. *Water SA*, 42(4): 659–672.
- Lorenzo, P., González, L. & Reigosa, M. J. (2010a). The genus *Acacia* as invader: the characteristic case of Acacia dealbata Link
 in Europe. *Annals of Forest Science*, 67(1): 101.
- Lorenzo, P., Rodríguez-Echeverría, S., González, L., Freitas, H. (2010b). Effect of invasive Acacia dealbata Link on soil
 microorganisms as determined by PCR-DGGE. Applied Soil Ecology, 44: 245–251.

- 1440 Low, T. (2012). Australian acacias: weeds or useful trees? *Biological invasions*, 14(11): 2217–2227.
- LPWG (Legume Phylogeny Working Group) (2017). A new subfamily classification of the Leguminosae based on a taxonomically comprehensive phylogeny. *Taxon*, 66(1): 44–77.
- 1443 Lubke, R. A. (1985). Erosion of the beach at St Francis Bay, Eastern Cape, South Africa. *Biological conservation*, 32(2): 99–127.
- Macdonald, I. A. W. & Wissel, C. (1992). Determining optimal clearing treatments for the alien invasive shrub *Acacia saligna* in the southwestern Cape, South Africa. *Agriculture, ecosystems & environment*, 39(3–4): 169–186. https://doi.org/10.1016/0167-8809(92)90052-D
- 1447 Macdonald, I. A. W. (1984). Is the fynbos biome especially susceptible to invasion by alien plants-a reanalysis of available data. 1448 South African Journal of Science, 80: 369–377.
- McDonald, M., O'Sullivan, W. & Maslin, B. (2007). Variation in *Acacia saligna* (Mimosaceae) has Implications for its domestication. In: Beadle, C. L. & Brown, A. G. (Eds.), Acacia Utilisation and Management: Adding Value. RIRDC Publication No. 07/095, Rural Industries Research and Development Corporation, Canberra, pp. 91–96.
- 1452 Maniero F. (2000). Fitocronologia d'Italia. Collana Giardini e Paesaggio. Firenze: Olschki Ed., Italy. 290 pp.
- Manolaki, P., Andreou, M. & Christodoulou, C. (2017). Layman's report EC LIFE+ Project "Improving the conservation status of the priority habitat types *1520 and *5220 at the Rizoelia National Forest Park' (LIFE12 NAT/CY/000758).
- Manor, R., Cohen, O. & Saltz, D. (2008). Community homogenization and the invasiveness of commensal species in
 Mediterranean afforested landscapes. *Biological Invasions*, 10(4): 507–515.
- 1457 Marais, C. & Wannenburgh, A. M. (2008). Restoration of water resources (natural capital) through the clearing of invasive alien 1458 plants from riparian areas in South Africa—Costs and water benefits. *South African Journal of Botany*, 74(3): 526–537.
- Marchante, E., Kjøller, A., Struwe, S. & Freitas, H. (2009). Soil recovery after removal of the N2-fixing invasive *Acacia longifolia*: consequences for ecosystem restoration. *Biological Invasions*, 11(4): 813–823.
- Marchante, H., López-Núñez, F. A., Freitas, H., Hoffmann, J. H., Impson, F. & Marchante, E. (2017). First report of the establishment of the biocontrol agent *Trichilogaster acaciaelongifoliae* for control of invasive *Acacia longifolia* in Portugal. *EPPO Bulletin*, 47(2): 274–278.
- Marchante, E. & Marchante, H. (2005). Acacia saligna (Labill.) H. L. Wendl. Plants invasoras em Portugal. Coimbra, Portugal:
 Project Invader, University of Coimbra. http://www1.pt/invasoras/files/20acacia saligna.pdf
- 1466 Maslin, B. R. (1974). Studies in the genus Acacia-3. The taxonomy of A. saligna (Labill.) H.Wendl. Nuytsia, 1: 332-340.
- Maslin, B. R. & McDonald, M. W. (2004). AcaciaSearch. Evaluation of *Acacia* as a woody crop option for southern Australia.
 RIRDC Report 03/017. Rural Industries Research and Development Corporation, Canberra.
- 1469 Maslin, B. R., McDonald, M. W. & O'Sullivan, W. (2006). 'Acacia saligna (Coojong).' Available at 1470 http://www.worldwidewattle.com/infogallery/projects/saligna.php
- Maslin, B., O'Sullivan, W. & McDonald, M. W. (2011). Understanding *Acacia saligna*. In Proceedings of the wattle we eat for dinner workshop. *Alice Springs*, Australia (Vol. 16, p. 18).
- Maslin, B. R. & McDonald, M. (2007). AcaciaSearch: evaluation of *Acacia* as a woody crop option for southern Australia. In:
 Beadle, C. L. & Brown, A. G. (Eds.), Acacia Utilisation and Management: Adding Value. RIRDC Publication No. 07/095,
 Rural Industries Research and Development Corporation, Canberra, pp. 86–90.
- McDonald, M., O'Sullivan, W. & Maslin, B. (2007). Variation in *Acacia saligna* (Mimosaceae) has Implications for its
 Domestication. In: Beadle, C. L. & Brown, A. G. (Eds.), Acacia Utilisation and Management: Adding Value. RIRDC
 Publication No. 07/095, Rural Industries Research and Development Corporation, Canberra, pp. 91–96.
- 1479 Mehta, S. (2000). The Invasion of South African fynbos by an Australian immigrant: The story of Acacia saligna.
- 1480 Meikle, R. D. (1977). Flora of Cyprus. Vol. 1. London: Bentham-Moxon Trust, Royal Botanic Gardens, Kew, pp. 597-598.
- Melland, R. L. & Virtue, J. G. (2002). Weed risk assessment of twenty plant species used for revegetation or farm forestry in South
 Australia. In: 13th Australian Weeds Conference: weeds" threats now and forever?", Sheraton Perth Hotel, Perth, Western
 Australia, 8-13 September 2002: papers and proceedings. Plant Protection Society of Western Australia Inc., pp. 51–54.
- Meloni, F., Dettori, C. A., Mascia, F., Podda, L. & Bacchetta, G. (2013). What does the germination ecophysiology of the invasive
 Acacia saligna (Labill.) Wendl. (Fabaceae) teach us for its management? *Plant Biosystems* An International Journal Dealing
 with all Aspects of Plant Biology: Official Journal of the Società Botanica Italiana. DOI 10.1080/11263504.2013.797032.
- 1487 Meneses, R. R., Olivares V. Y., Martinoli S. M. & Flores P. H. (2012). Effect of feeding *Acacia saligna* (Labill.) H.L. Wendl. on 1488 goats stabled during late pregnancy and lactation. *Chilean Journal of Agricultural Research*, 72(4): 550–555.
- MEPA, (2013). Guidelines on managing non-native plant invaders and restoring native plant communities in terrestrial settings in the Maltese Islands.
- Midgley, S. J. & J. W. Turnbull. (2003). Domestication and use of Australian acacias: case studies of five important species.
 Australian Systematic Botany, 16.1: 89–102.

- Millar, M. A. & Byrne, M. (2012). Biogeographic origins and reproductive mode of naturalised populations of *Acacia saligna*.
 Australian Journal of Botany, 60(5): 383–395.
- 1495 Millar, M. A., Byrne, M., Nuberg, I. K. & Sedgley. M. (2008a). High outcrossing and random pollen dispersal in a planted stand of *Acacia saligna* subsp. *saligna* revealed by paternity analysis using microsatellites. *Tree Genetics and Genomes*, 4: 367–377.
- 1497 Millar, M. A., Byrne, M., Nuberg, I. K. & Sedgley. M. (2008b). A rapid PCR-based diagnostic test for the identification of subspecies of *Acacia saligna*. *Tree Genetics & Genomes*, 4: 625–635. DOI 10.1007/s11295-008-0138-0.
- 1499 Millar, M. A., Byrne, M. & O'Sullivan, W. (2011). Defining entities in the *Acacia saligna* (Fabaceae) species complex using a 1500 population genetics approach. *Australian Journal of Botany*, 59: 137–148.
- Millar, M. A., Byrne, M., Nuberg, I. K. & Sedgley. M. (2012), High Levels of Genetic Contamination in Remnant Populations of *Acacia saligna* from a Genetically Divergent Planted Stand. *Restoration Ecology*, 20: 260–267. DOI 10.1111/j.1526-100X.2010.00758.x.
- Milton, S. J. & Hall, A. V. (1981). Reproductive biology of Australian *Acacias* in the south-western Cape province, South Africa.
 Transactions of the Royal Society of South Africa, 44: 465–487.
- 1506 Milton, S. J. & Moll, E. J. (1982). Phenology of Australian acacias in the S.W. Cape, South Africa, and its implications for 1507 management. *Botanical Journal of the Linnean Society*, 84: 295–327. DOI: 10.1111/j.1095-8339.1982.tb00367.x
- 1508 Milton, S. J. & Siegfried, W. R. (1981). Above-ground biomass of Australian acacias in the Southern Cape, South Africa. *Journal* 1509 of South African Botany, 47: 701–716.
- Ministry of Environment, Republic of Iraq, (2014). Fifth National Report to the Convention of Biological Diversity, Iraq, 174 pp.
 (https://www.cbd.int/doc/world/iq/iq-nr-05-en.pdf).
- Mmolotsi, R. M., Chisupo, O., Mojeremane, W., Rampart, M., Kopong, I. & Monekwe, D. (2013). Dimensional Relations and
 Physical Properties of Wood of Acacia saligna, an Invasive Tree species growing in Botswana. *Research Journal of Agriculture and Forestry Sciences*, 1(6): 12–15.
- 1515 Mora, F. & Meneses, R. (2004). Performance of *Acacia saligna* (Labill.) H.L.Wendl. provenances in the Coquimbo Region, Chile. 1516 *Ciência Florestal*, 14: 103–109.
- 1517 Mora, F., Perret, S., Scapim, C. A. & Arnhold, Emmanuel. (2010). Genetic parameters of growth and survival in *Acacia saligna* 1518 shrubs. *Ciencia e investigación agraria*, 37(2): 5–14. https://dx.doi.org/10.4067/S0718-16202010000200001
- 1519 Moran, V. C. & Hoffmann, J. H. (2012). Conservation of the fynbos biome in the Cape Floral Region: the role of biological control 1520 in the management of invasive alien trees. *BioControl*, 57(2): 139–149.
- 1521 Morris, M. J. (1997). Impact of the gall-forming rust fungus *Uromycladium tepperianumon* the invasive tree *Acacia saligna* in South Africa. *Biological Control*, 10(2): 75–82.
- 1523 Mostert, E., Gaertner, M., Holmes, P. M., Rebelo, A. G. & Richardson, D. M. (2017). Impacts of invasive alien trees on threatened 1524 lowland vegetation types in the Cape Floristic Region, South Africa. *South African Journal of Botany*, 108: 209–222.
- 1525 Musil, C. F. (1993). Effects of invasive Australian acacias on the regeneration, growth and nutrient chemistry of South African 1526 lowland fynbos. *Journal of Applied Ecology*, 30: 361–372.
- 1527 Musil, C. F. & Midgley, G. F. (1990). The relative impact of invasive Australian acacias, fire and season on the soil chemical status 1528 of a sand plain lowland fynbos community. *South African Journal of Botany*, 56(4): 419–427.
- 1529 Muyt, A. (2001). Bush Invaders of South-East Australia. R. G. and F. J. Richardson: Meredith, Victoria.
- Nakos, G. (1977). Acetylene reduction (N2-fixation) by nodules of *Acacia cyanophylla*. Soil Biology and Biochemistry, 9(2): 131–133.
- National Academy of Sciences (N.A.S.) (1980). Firewood crops. Shrub and tree species for energy production. Washington, DC:
 US National Academy of Sciences.
- Nel, J. L., Richardson, D. M., Rouget, M., Mgidi, T., Mdzeke, N. P., Le Maitre, D. C., van Wilgen, B. W., Schonegevel, L.,
 Henderson, L. & Neser, S. (2004). A proposed classification of invasive alien plant species in South Africa: towards
 prioritizing species and areas for management action: working for water. *South African Journal of Science*, 100(1-2): 53–64.
- Nsikani, M. M., Novoa, A., Wilgen, B. W., Keet, J. H. & Gaertner, M. (2017). *Acacia saligna*'s soil legacy effects persist up to 10 years after clearing: Implications for ecological restoration. Austral Ecology, 42(8): 880–889.
- 1539 Odat, N., Al Khateeb, W., Muhaidat, R., Al U'datt, M. & Irshiad, L. (2011). The effect of exotic *Acacia saligna* tree on plant biodiversity of Northern Jordan. *International Journal of Agriculture and Biology*, 13: 823–826.
- 1541 O'Dowd, D. J. & Gill, A. M. (1986). Seed dispersal syndromes in Australian *Acacia*. In: Seed dispersal, ed. Murray, D. R., 1542 Academic Press, Australia, pp. 87–121.
- 1543 Paiva, J. (1999). Acacia Mill. In: Talavera S. et al. (Eds.), Flora Iberica 7(1): 11-25, Real Jardín Botaníco, CSIC. Madrid.
- 1544 Pavari, A. & De Philippis, A. (1941). La sperimentazione di specie forestali esotiche in Italia. Roma, Tipografia Failli, 646 pp.

- Perret, S. D., Delard, C. R., Mora, P. F. & Jara, M. R. (2001). Monografia de *Acacia saligna* (Labill.) H.Wendl. INFOR, Santiago
 de Chile, 120 pp. (http://biblioteca.infor.cl/DataFiles/8540.pdf)
- Perrino, E. V. & Calabrese, G. (2014). Vascular flora of the ancient olive groves of Apulia (southern Italy). *Nat. Croat.*, 23(1): 189–218.
- Pescott, O. L., Harris, S. E., Peyton, J. M., Onete, M., Martinou, A. F. & Mountford, J. O. (2018). The Forest on the Peninsula: Impacts, Uses and Perceptions of a Colonial Legacy in Cyprus. In: Queiroz, A. & Pooley, S. (eds.) Histories of Bioinvasions in the Mediterranean. Environmental History, vol 8, pp. 195-217. Springer, Cham, Switzerland.
- Pheloung, P. C., Williams, P. A. & Halloy, S. R. (1999). A weed risk assessment model for use as a biosecurity tool evaluating plant introductions. *Journal of Environmental Management*, 57: 239–251. DOI:10.1006/jema.1999.0297.
- Pieterse, P. J. & Boucher, C. (1997). Is burning a standing population of invasive legumes a viable control method? Effects of a wildfire on an *Acacia mearnsii* population. *South African Forestry Journal*, 180: 15–21.
- Pinna, M. S., Cañadas, E. M., Fenu, G. & Bacchetta, G. (2015). The European *Juniperus* habitat in the Sardinian coastal dunes:
 Implication for conservation. Estuarine. *Coastal and Shelf Science*, 164: 214–220.
- 1558 Peyton, J. & Mountford, O. (2015). COST Action short term scientific mission-Lake Akrotiri, Cyprus.
- Poynton, R. J. (2009). Tree planting in southern Africa, volume 3: Other genera. Department of Agriculture, Forestry and Fisheries, Pretoria, South Africa.
- Rakaj, M., Pifkó, D., Shuka, L. & Barina, Z. (2013). Catalogue of newly reported and confirmed vascular plant taxa from Albania (1990–2012). *Wulfenia*, 20: 17–42.
- Rascher, K. G., Große-Stoltenberg, A., Máguas, C. & Werner, C. (2011). Understory invasion by *Acacia longifolia* alters the water balance and carbon gain of a Mediterranean pine forest. *Ecosystems*, 14(6): 904. https://doi.org/10.1007/s10021-011-9453-7
- Rejmánek, M., Huntley, B. J., Le Roux, J. J. & Richardson, D. M. (2017). A rapid survey of the invasive plant species in western
 Angola. African Journal of Ecology, 55: 56–69. DOI 10.1111/aje.12315.
- Reubens, B., Moeremans, C., Poesen, J., Nyssen, J., Tewoldeberhan, S., Franzel, S., Deckers, J.; Orwa, C. & Muys, B. (2011). Tree
 species selection for land rehabilitation in Ethiopia: from fragmented knowledge to an integrated multi-criteria decision
 approach. *Agroforestry Systems*, 82(3): 303–330.
- 1570 Reynolds, D. (2017) Acacia Management on the British Sovereign Bases Cyprus. Sanctuary 46: 68–69.
- Riahi, K., Rao, S., Krey, V., Cho, C., Chirkov, V., Fischer, G., Kindermann, G. Nakicenovic, N. & Rafaj, P. (2011). RCP 8.5 A scenario of comparatively high greenhouse gas emissions. *Climatic Change*, 109: 33–57. DOI: 10.1007/s10584-011-0149-y
- Richardson, D. M. & Kluge, R. L. (2008). Seed banks of invasive Australian Acacia species in South Africa: role in invasiveness and options for management. *Perspectives in Plant Ecology, Evolution and Systematics*, 10(3): 161–177.
- Richardson, D. M., MacDonald, I. A. W. & Forsyth, G. G. (1989). Reductions in plant species richness under stands of alien trees and shrubs in the fynbos biome. *South African Forestry Journal*, 149: 1–15.
- Richardson, D. M., Pyšek, P., Rejmánek, M., Barbour, M.G., Panetta, F. D. & West, C.J. (2000). Naturalization and invasion of
 alien plants: concepts and definitions. *Diversity and Distributions*, 6: 93–107.
- Richardson, D. M., Carruthers, J., Hui, C., Impson, F. A. C., Miller, J. T., Robertson, M. P., Rouget, M., Le Roux, J. J. & Wilson,
 J. R. U. (2011). Special Issue: Human-mediated introductions of Australian acacias a global experiment in biogeography. *Diversity and Distributions*, 17(5): 771–1075.
- Richardson, D. M. & van Wilgen, B. W. (2004). Invasive alien plants in South Africa: how well do we understand the ecological impacts? Working for water. *South African Journal of Science*, 100(1-2): 45–52.
- 1584Richmond, G. B. (1963). Species Trials at the Waiakea Arboretum Hilo, Hawaii. Berkeley, Calif., Pacific SW. Forest & Range1585Exp. Sta. 21 pp., illus. (U.S. Forest Serv. Res. Paper PSW- 4). (https://www.fs.fed.us/psw/publications/).
- Rinaudo, A., Patel, P. & Thomson, L. A. J. (2002). Potential of Australian Acacias in combating hunger in semi-arid lands.
 Conservation Science Western Australia, 4(3): 161–169.
- Rinaudo, A. & Cunningham, P. (2008). Australian acacias as multi-purpose agroforestry species for semi-arid regions of Africa.
 Muelleria, 26(1): 79–85.
- 1590 Robertson, M. (2005). Stop Bushland Weeds, 2nd Edition, The Nature Conservation Society of South Australia Inc.
- 1591Rojas, P. (2011). Results of Acacia saligna growing in Chile and exploration of new food products. In Proceedings of the wattle we1592eat for dinner workshop. Alice Springs, Australia (Vol. 16, p. 87).
- Rojas, P., González, M., Benedetti, S., Yates P., Sotomayor, A. & Dube, F. (2016) Silvopastoral Systems in Arid and Semiarid
 Zones of Chile. In: Peri P., Dube F., Varella A. (Eds.) Silvopastoral Systems in Southern South America. Advances in
 Agroforestry, vol 11. Springer, Cham.
- Rouget, M. & Richardson, D. M. (2003). Inferring process from pattern in plant invasions: a semimechanistic model incorporating
 propagule pressure and environmental factors. *The American Naturalist*, 162(6): 713–724.

- Roy, H., Schonrogge, K., Dean, H., Peyton, J., Branquart, E., Vanderhoeven, S., Copp, G., Stebbing, P., Kenis, M., Rabitsch, W.,
 Essl, F., Schindler, S., Brunel, S., Kettunen, M., Mazza, L., Nieto, A., Kemp, J., Genovesi, P., Scalera, R. & Stewart, A. (2014).
 Invasive alien species framework for the identification of invasive alien species of EU concern. Brussels, European
- 1601 Commission, 298pp. (ENV.B.2/ETU/2013/0026).
- Roy, H. E., Rabitsch, W., Scalera, R., *et al.* (2017). Developing a framework of minimum standards for the risk assessment of alien species. *J Appl Ecol.*, 00:1–13. https://doi.org/10.1111/1365-2664.13025
- Scalera, R., Cozzi, A., Caccamo, C. & Rossi, I. (2017). A catalogue of LIFE projects contributing to the management of alien species in the European Union. Platform Meeting on Invasive Alien Species (IAS) 29-30 November 2017, Milan (Italy). LIFE14 IP/IT/000018 Nature Integrated Management to 2020 (GESTIRE 2020), 140 pp.
- 1607 Simmons, M. H. (1981). Acacias of Australia. 325 pp. Melbourne, Australia: Nelson.
- Samways, M. J. & Taylor, S. (2004). Impacts of invasive alien plants on Red-Listed South African dragonflies (Odonata): working for water. *South African Journal of Science*, 100(1-2): 78–80.
- Sánchez Gómez, P., Stevens, D, Fennane, M, Gardner, M. & Thomas, P. (2011). *Tetraclinis articulata*. The IUCN Red List of Threatened Species 2011: e.T30318A9534227. DOI 10.2305/IUCN.UK.2011-2.RLTS.T30318A9534227.en. Downloaded on 23 October 2017.
- Sandys-Winsch, D. C. & Harris, P. J. C. (1992). Agroforestry and forestry on the Cape Verde Islands. Agroforestry Systems 19:
 79–91.
- Sanz-Elorza, M., Dana, E. D. & Sobrino, E. (2004). Atlas de las plantas alóctonas invasoras en España. Dirección General para la Biodiversidad, Madrid.
- Saponari, M., Boscia, D., Nigro, F. & Martelli, G. P. (2013). Identification of DNA sequences related to *Xylella fastidiosa* in oleander, almond and olive trees exhibiting leaf scorch symptoms in Apulia (Southern Italy). *Journal of Plant Pathology*, 95(3): 668–668.
- 1620SBBA (2017). The Administration is the civil government of the Sovereign Base Areas. Acacia saligna.1621(https://www.sbaadministration.org/index.php/biodiversity/31-eco-invasives/56-aceic-bio-invasives-acacia), [Acessedd 271622October 2017].
- Scott, D. F. & van Wyk, D. B. (1990). The effects of wildfire on soil wettability and hydrological behaviour of an afforested catchment. *Journal of Hydrology*, 121: 239–256.
- Shine, C., Kettunen, M., Genovesi, P., Gollasch, S., Pagad, S. & Starfinger, U. (2008). Technical support to EU strategy on invasive species (IAS) Policy options to control the negative impacts of IAS on biodiversity in Europe and the EU (Final module report for the European Commission). Institute for European Environmental Policy (IEEP), Brussels, Belgium. 104 pp. + Annexes.
- 1629 Simberloff, D. (2000). Global climate change and introduced species in United States forests. *The Science of the Total Environment*, (262): 253–261.
- Souza-Alonso, P., Rodríguez, J., González, L. & Lorenzo, P. (2017). Here to stay. Recent advances and perspectives about *Acacia* invasion in Mediterranean areas. *Annals of Forest Science*, 74(3): 55. https://doi.org/10.1007/s13595-017-0651-0
- 1633 Spooner, P. G., Lunt, I. D., Briggs, S. V., & Freudenberger, D. (2004). Effects of soil disturbance from roadworks on roadside shrubs in a fragmented agricultural landscape. *Biological Conservation*, 117(4): 393–406.
- Stanisci, A., Carranza, M. L., Loy, A., Berardo, F., Del Vecchio, S., Iannotta, F., Roscioni, F. & Fusco, S. (2012). Studi preliminari
 e indicazioni tecniche per gli interventi previsti nell'ambito del progetto LIFE NAT/IT/000262 MAESTRALE.
 www.lifemaestrale.eu (http://lifemaestrale.eu/public/news/documenti/102 KP8Qz.pdf).
- Stanisci, A., Acosta, A. T. R., Carranza, M. L., De Chiro, M., Del Vecchio, S., Di Martino, L., Frattaroli, A. R., Fusco, S., Izzi, C.
 F. & Prisco, I. (2014). EU habitats monitoring along the coastal dunes of the LTER sites of Abruzzo and Molise (Italy). *Plant Sociology*, 51(1): 51–56.
- 1641 Stanley, T. D. & Ross, E. M. (1983). Flora of south-eastern Queensland. Vol. 1. Brisbane: Queensland Government, Dept. of Primary Industries.
- 1643 Stock, W. D., Wienand, K. T. & Baker, A. C. (1995). Impacts of invading N2-fixing *Acacia* species on patterns of nutrient cycling in two Cape ecosystems: evidence from soil incubation studies and 15N natural abundance values. *Oecologia*, 101: 375–382.
- 1645Stocker, T. F., Qin, D., Plattner, G. K., Tignor, M. M., Allen, S. K., Boschung, J., Nauels, A., Xia, Y., Bex, V. & Midgley, P. M.1646(2013). Climate Change 2013: The physical science basis. Contribution of working group I to the fifth assessment report of1647IPCC1648report/ar5/wg1/WG1AR51648report/ar5/wg1/WG1AR5
- 1649 Street, B.J. (1962). Exotic forest trees in the British Commonwealth. Clarendon Press, Oxford, 765 pp.
- Strydom, M., Esler, K. J. & Wood, A. R. (2012). Acacia saligna seed banks: sampling methods and dynamics, Western Cape,
 South Africa. South African journal of botany, 79: 140–147.
- 1652 Strydom, M., Veldtman, R., Ngwenya, M. Z. & Esler, K. J. (2017). Invasive Australian Acacia seed banks: Size and relationship 1653 with stem diameter in the presence of gall-forming biological control agents. *PloS One*, 12(8), e0181763.

- 1654 Tamir, B. & Asefa, G. (2009). Effects of different forms of Acacia saligna leaves inclusion on feed intake, digestibility and body 1655 weight gain in lambs fed grass hay basal diet. *Animal Feed Science and Technology*, 153: 39–47.
- Thompson, G. D., Robertson, M. P., Webber, B. L., Richardson, D. M., Le Roux, J. J. & Wilson, J. R. U. (2011). Predicting the subspecific identity of invasive species using distribution models: *Acacia saligna* as an example. *Diversity and Distributions*, 17: 1001–1014. DOI 10.1111/j.1472-4642.2011.00820.x.
- Thompson, G. D., Bellstedt, D. U., Byrne, M., Millar, M. A., Richardson, D. M., Wilson, J. R. U. & LE Roux, J. J. (2012).
 Cultivation shapes genetic novelty in a globally important invader. Molecular Ecology, 21: 3187–3199. DOI 10.1111/j.1365-294X.2012.05601.x.
- 1662Thompson, G. D., Bellstedt, D. U., Richardson, D. M., Wilson, J. R. U. & Le Roux, J. J. (2015). A tree well-travelled: global1663genetic structure of the invasive tree Acacia saligna. Journal of Biogeography, 42: 305–314. DOI 10.1111/jbi.12436.
- 1664Thuiller, W., Georges, D. & Engler, R. (2014). biomod2: Ensemble platform for species distribution modeling. R package version16653.3-7 Available at: https://cran.r-project.org/web/packages/biomod2/index.html.
- Thuiller, W., Lafourcade, B., Engler. R. & Araújo, M. B. (2009). BIOMOD A platform for ensemble forecasting of species distributions. *Ecography*, 32: 369–373.
- 1668 Thulin, M. (1993). Flora Somalia, Vol 1, Royal Botanic Gardens, Kew.
- 1669 Tiedeman, J. A. & Johnson, D. E. (1992). Acacia cyanophylla for forage and fuelwood in North Africa. Agroforestry Systems, 17(2): 169–180.
- 1671 Tsintides, T. & Christou, A. (2011). Policy of the Forestry Department for the production and establishment of forest plants.
 1672 Lefkosia: Department of Forests, Ministry of Agriculture, Natural Resources and Environment, (in Greek).
- 1673 Tsintides, T., Christodoulou, C. S., Delipetrou, P. & Georghiou, K. (Eds.) (2007). The Red Data Book of the Flora of Cyprus. Cyprus Forestry Association, 466 pp.
- 1675 Uludağ, A., Aksoy, N., Yazlık, A., Arslan, Z. F., Yazmış, E., Üremiş, I., Cossu, T. A., Groom, Q., Pergl, J., Pyšek, P. & Brundu,
 1676 G. (2017). Alien flora of Turkey: checklist, taxonomic composition and ecological attributes. *NeoBiota*, 35: 61–85. DOI 10.3897/neobiota.35.12460.
- 1678 van Wilgen, B. W., Forsyth, G. G., Le Maitre, D. C., Wannenburgh, A., Kotzé, J. D., van den Berg, E. & Henderson, L. (2012). An assessment of the effectiveness of a large, national-scale invasive alien plant control strategy in South Africa. *Biological Conservation*, 148(1): 28–38.
- van Wilgen, B. W., Dyer, C., Hoffmann, J. H., Ivey, P., Le Maitre, D. C., Moore, J. L., Richardson, D. M., Rouget, M.,
 Wannenburgh, A. & Wilson, J. R. U. (2011). National-scale strategic approaches for managing introduced plants: insights from
 Australian acacias in South Africa. *Diversity and Distributions*, 17: 1060–1075.
- van Wilgen, B. W., Reyers, B., Le Maitre, D. C., Richardson, D. M. & Schonegevel, L. (2008). A biome-scale assessment of the impact of invasive alien plants on ecosystem services in South Africa. *Journal of Environmental Management*, 89(4): 336–349.
- 1686 van Wilgen, B. W., Richardson, D. M., Le Maitre, D. C., Marais, C. & Magadlela, D. (2001). The economic consequences of alien
 plant invasions: examples of impacts and approaches to sustainable management in South Africa. *Environment, Development* and Sustainability, 3(2): 145–168.
- van Wilgen, B. W., Van der Heyden, F., Zimmermann, H. G., Magadlela, D. & Willems, T. (2000). Big returns from small organisms: developing a strategy for the biological control of invasive alien plants in South Africa. *South African Journal of Science*, 96:148–152.
- van Wilgen, B. W. & Scott, D. F. (2001). Managing fires on the Cape Peninsula, South Africa: dealing with the inevitable. *Journal of Mediterranean Ecology*, 2: 197–208.
- van Wilgen, B. W. & Richardson, D. M. (1985). The effects of alien shrub invasions on vegetation structure and fire behaviour in
 South African fynbos shrublands: A simulation study. *Journal of Applied Ecology*, 22: 955–966.
- 1696 Virtue, J. G. (2000). Weed assessment guide 2000. Animal and Plant Control Commission, Adelaide, South Australia. (Unpublished, available on application).
- Virtue, J. G. & Melland, R. L. (2003). The environmental weed risk of revegetation and forestry plants. Adelaide: Department of
 Water, Land and Biodiversity Conservation, 182 pp.
- Webber, B. L., Yates, C. J., Le Maitre, D. C., Scott, J. K., Kriticos, D. J., Ota, N., McNeill, A., Le Roux, J. J. & Midgley, G. F.
 (2011). Modelling horses for novel climate courses: insights from projecting potential distributions of native and alien Australian acacias with correlative and mechanistic models. *Diversity and Distributions*, 17: 978–1000.
- 1703 Weber, E. & Gut, D. (2004). Assessing the risk of potentially invasive plant species in central Europe. *Journal for Nature* 1704 *Conservation*, 12(3): 171–179.
- Werner, C., Zumkier, U., Beyschlag, W. & Máguas, C. (2010). High competitiveness of a resource demanding invasive acacia
 under low resource supply. *Plant ecology*, 206(1): 83–96.
- Wildlife Conservation Society WCS; Center for International Earth Science Information Network CIESIN Columbia
 University (2005) Last of the Wild Project, Version 2, 2005 (LWP-2): Global Human Influence Index (HII) Dataset

- 1709 (Geographic). Palisades, NY: NASA Socioeconomic Data and Applications Center (SEDAC), 1710 http://dx.doi.org/10.7927/H4M61H5F
- Wilson, J. R. U., Gairifo, C., Gibson, M. R., Arianoutsou, M., Bakar, B. B., Baret, S., Celesti-Grapow, L., DiTomaso, J. M.,
 Dufour-Dror, J.-M., Kueffer, C., Kull, C. A., Hoffmann, J. H., Impson, F. A. C., Loope, L. L., Marchante, E., Marchante, H.,
 Moore, J. L., Murphy, D. J., Tassin, J., Witt, A., Zenni, R. D. & Richardson, D. M. (2011). Risk assessment, eradication, and
 biological control: global efforts to limit Australian acacia invasions. *Diversity and Distributions*, 17(5): 1030–1046.
- 1715 Witkowski, E. T. F. (1991a). Growth and competition between seedlings of *Protea repens* (L.) L. and the alien invasive, *Acacia saligna* (Labill.) Wendle. in relation to nutrient availability. *Functional Ecology*, 5: 101–110.
- Witkowski, E. T. F. (1991b). Effects of invasive alien acacias on nutrient cycling in the coastal lowlands of the Cape Fynbos.
 Journal of Applied Ecology, 28: 1–15.
- 1719 Witkowski, E. T. F. (1994). Growth of seedlings of the invasives, *Acacia saligna* and *Acacia cyclops*, in relation to soil phosphorus. *Australian Journal of Ecology*, 19(3): 290–296.
- 1721 Witkowski, E. T. F. & Mitchell, D. T. (1987). Variations in soil phosphorus in the fynbos biome, South Africa. *The Journal of Ecology*, 75(4): 1159–1171.
- 1723 Wood, A. R. (2012). Uromycladium tepperianum (a gall-forming rust fungus) causes a sustained epidemic on the weed Acacia 1724 saligna in South Africa. Australasian Plant Pathology, 41(3): 255–261.
- Wood, A. R. & Morris, M. J. (2007). Impact of the gall-forming rust fungus Uromycladium tepperianum on the invasive tree
 Acacia saligna in South Africa: 15 years of monitoring. *Biological Control*, 41(1): 68–77.
- 1727 WorldWideWattle, (2017). *Acacia saligna* (Coojong). WorldWideWattle, Ver. 2. Published on the Internet at: 1728 www.worldwidewattle.com [Accessed 20th September 2017].
- 1729 Yannitsaros, A. (1998). Additions to the flora of Kithira (Greece) I. *Willdenowia*, 28(1/2):77–94. 1730 https://doi.org/10.3372/wi.28.2808
- Yaseen, T., Drago, S., Valentini, F., Elbeaino, T., Stampone, G., Digiaro, M. & D'Ongjia, A.M. (2015). On-site detection of *Xylella fastidiosa* in host plants and in "spy insects" using the real-time loop mediated isothermal amplification method.
 Phytopathologia Mediterranea, 54(3): 488–496. DOI 10.14601/Phytopathol_Mediterr-15250.
- Yelenik, S. G., Stock, W. D. & Richardson, D. M. (2004). Ecosystem level impacts of invasive *Acacia saligna* in the South African
 Fynbos. *Restoration Ecology*, 12: 44–51.
- Yelenik, S. G., Stock, W. D. & Richardson, D. M. (2007). Functional group identity does not predict invader impacts: differential
 effects of nitrogen-fixing exotic plants on ecosystem function. *Biological Invasions*, 9(2): 117–125.
- 1738 Zegada-Lizarazu, W., Garcia-Apaza, E., Ephrath, J. & Berliner, P. (2007). Above and below ground development of *Acacia* 1739 *saligna* shrubs grown under different irrigation frequencies in an arid environment. *Plant and Soil*, 297: 157–169.





Appendix 1. Relevant illustrative pictures (for information)

Figure 1. Acacia saligna - inflorescences (Brundu 2017, Sardinia, IT)



Figure 2. Acacia saligna - glands at the base of the phyllode (Brundu 2017, Sardinia, IT)



Figure 3. Acacia saligna – pods and seeds (Brundu 2017, Sardinia, IT)



1760 1761

Figure 4. Acacia saligna resprouts after a wildfire (Brundu 2017, Sardinia, IT)





Figure 5. Acacia saligna in South Africa (Brundu 2009, South Africa)





Figure 7. Dense litter layer of Acacia saligna in Sardinia, Italy (Brundu 2017)





Figure 8. Courtesy of EPPO, EPPO Global database

Appendix 2. Biological traits and soil factors for *Acacia saligna* subspecies

Table 1. Biological traits and potentially undesirable attributes for the four subspecies of Acacia saligna, in the native range, as reported in the FloraBank web-site [Accessed 25 October 2017].

	Biological tr	aits under cultiva	ntion			Potentially undesirable attributes					
Acacia saligna subspecies	Habit	Longevity	Growt h rate	Coppicing ability	Root system	Erosion control potential	Carbon sequestration potential	Fire sensitivity	Foliage	Growth habit	Weediness
A. saligna subsp. lindleyi	evergreen shrub < 2 m, 5 m or tree 5–10 m tall	short-lived <15 years	fast	nil or negligible	fixes nitrogen via root symbiot, forms root suckers	excellent for clayey - sandy sites	moderate- high	killed by severe fires	highly (susceptible to browsing by animals)	shallow roots may outcompete adjacent plants	declared weed or high potential
A. saligna subsp. pruinescens	evergreen shrub or small tree < 5 m tall	short-lived <15 years	fast	vigorous, responds to pruning	fixes nitrogen via root symbiot, forms root suckers	excellent for sandy sites	high	killed by severe fires	low - moderate (susceptibilit y to browsing)	shallow roots may outcompete adjacent plants	declared weed or high potential
A. saligna subsp. saligna	evergreen shrub or small tree < 5 m or shrub or tree 5–10 m tall	short-lived <15 years	fast	vigorous, responds to pruning	fixes nitrogen via root symbiot, forms root suckers	excellent for sandy sites	high	killed by severe fires	low - moderate (susceptibilit y to browsing)	shallow roots may outcompete adjacent plants	declared weed or high potential
A. saligna subsp. stolonifera	evergreen shrub < 2 m or shrub - small tree < 5 m tall	short-lived <15 years	fast	nil or negligible	fixes nitrogen via root symbiot, forms root suckers	excellent for sandy sites	moderate	some plants coppice back or killed by severe fires	low - moderate (susceptibilit y to browsing)	propensity to root sucker or shallow roots may outcompete adjacent plants	declared weed or high potential

Table 2. Soil factors and tolerances for the four subspecies of *Acacia saligna*, in the **native range**, as reported in the FloraBank web-site [Accessed 25 October 2017].

	So	Tolerance of adverse soils					
Acacia saligna subspecies	Texture	Soil pH reaction	Drainage	Salinity	Extremes in pH	Salinity (dS m-1)	Soil waterlogging tolerance
A. saligna subsp. lindleyi	sandy, clay, loam, or sand	acidic (< 6.5) neutral (6.5–7.5)	well-drained	highly-moderately saline, or non-saline	acidity	high (9–16), moderate (–8) or slight (2–4)	nil - sensitive to waterlogged soils
A. saligna subsp. pruinescens	sandy, clay, loam	acidic (<6.5) neutral (6.5–7.5)	well-drained or poorly to imperfectly drained	slightly-moderately saline, or non-saline	acidity	moderate (- 8) or slight (2-4)	drainage may be sluggish at times
A. saligna subsp. saligna	sandy, clay, loam, or sand	neutral (6.5–7.5) or alkaline (>7.5)	well-drained	highly-moderately saline, or non-saline	alkalinity	moderate (- 8) or slight (2-4)	nil - sensitive to waterlogged soils
A. saligna subsp. stolonifera	sandy, clay, loam	acidic (<6.5) neutral (6.5–7.5)	well-drained	non-saline	acidity	nil - sensitive to saline soils or slight (2–4)	nil - sensitive to waterlogged soils

Appendix 3. Impact of Australian acacias on ecosystem functioning and services

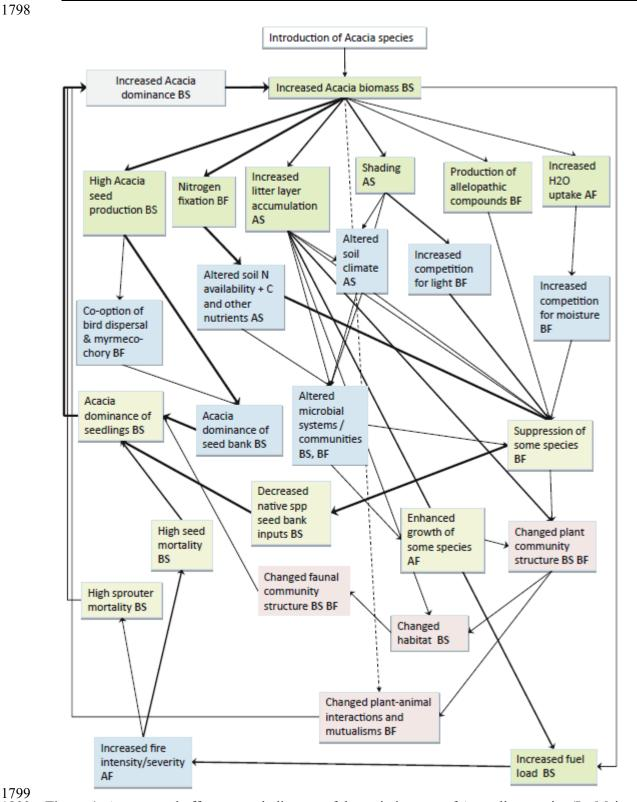


Figure 1: A cause-and-effect network diagram of the main impacts of Australian acacias (Le Maitre et al., 2011). B = biotic, A = abiotic, S = structure and F = function.

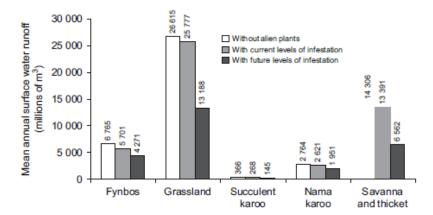


Fig. 2. Estimates of the current and potential impacts of invasive alien plants on surface water runoff in five biomes in South Africa.

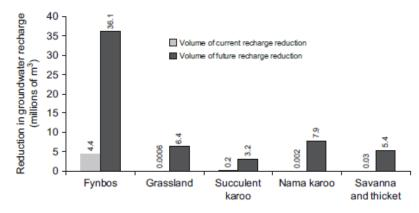


Fig. 3. Estimates of the current and potential impacts of invasive alien plants on groundwater recharge in five biomes in South Africa.

Figure 2: Effect of invasive woody species on water provisioning services in South Africa after van 1806 Wilgen *et al.* (2008).

Appendix 4. Projection of climatic suitability for *Acacia saligna* establishment

1815

1816 **4.1 - Aim**

To project the suitability for potential establishment (naturalisation) of the four subspecies of *Acacia saligna*: *Acacia saligna* (Labill.) H.L.Wendl. subsp. *saligna* (autonym) 'Cyanophylla' variant, *Acacia saligna* (Labill.) H.L.Wendl. subsp. *stolonifera* M.W.McDonald & Maslin ms 'Forest' variant, *Acacia saligna* (Labill.) H.L.Wendl. subsp. *pruinescens* M.W.McDonald & Maslin ms 'Tweed River' variant and *Acacia saligna* (Labill.) H.L.Wendl. subsp. *lindleyi* (Meisn.) 'Typical' variant, in the European Union, under current and predicted future climatic conditions.

1823

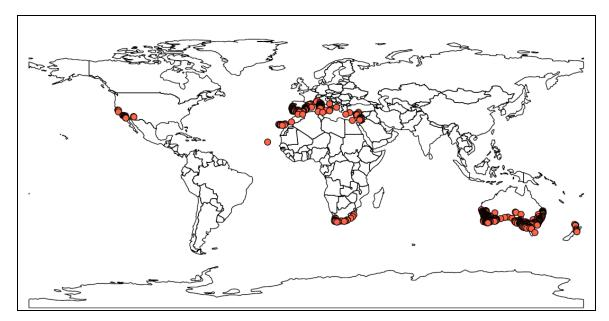
1824 **4.2 - Data for modeling**

1825 Climate data were taken from 'Bioclim' variables contained within the WorldClim database (Hijmans *et al.*, 2005) originally at 5 arcminute resolution (0.083×0.083 degrees of longitude/latitude) and aggregated to a 0.25×0.25 degree grid for use in the model. Based on the biology of the focal species, the following climate variables were used in the modelling:

- 1829• Mean minimum temperature of the coldest month (Bio6) reflecting exposure to frost. A. saligna
 1830 subspecies exhibits frost sensitivity, and damage is likely to be severe if the temperature falls below -5
 1831 °C, suggesting this is its minimum tolerance (see climate profile in table 1).
- 1832• <u>Mean temperature of the warmest quarter</u> (Bio10) reflecting the growing season thermal regime. *Acacia saligna* is reported to require annual mean temperatures between 15 and 21°C under natural and cultivated conditions (see climate profile in table 2).
- 1835• Precipitation of warmest quarter (Bio18 log+1 transformed mm), also reflecting a preference for arid and
- 1836 semi-arid environments but not prolonged dry periods. The mean annual rainfall for the semi-arid zone is
- 1837 low as 300 mm (Doran and Turnbull 1997). Mean annual precipitation requirement range from 250–1200
- 1838 mm, length of dry season 0-12 months (see climate profile in table 1 and 2).
- 1839• <u>Precipitation of Coldest Quarter</u> (Bio19 log+1 transformed mm).
- 1840 The variables were also chosen based on *Acacias* modelling by Richardson *et al.* (2011) and Thompson *et al.* (2011).
- 1842 To estimate the effect of climate change on the potential distribution, equivalent modelled future climate
- 1843 conditions for the 2070s under the Representative Concentration Pathway (RCP) 8.5 were also obtained.
- 1844 This assumes an increase in atmospheric CO_2 concentrations to approximately 850 ppm by the 2070s.
- 1845 Climate models suggest this would result in an increase in global mean temperatures of 3.7 °C by the end 1846 of the 21st century. The above variables were obtained as averages of outputs of eight Global Climate
- 1846 of the 21st century. The above variables were obtained as averages of outputs of eight Global Chinate 1847 Models (BCC-CSM1-1, CCSM4, GISS-E2-R, HadGEM2-AO, IPSL-CM5A-LR, MIROC-ESM, MRI-
- 1848 CGCM3, NorESM1-M), downscaled and calibrated against the WorldClim baseline (see
- 1849 http://www.worldclim.org/cmip5 5m). RCP8.5 is the most extreme of the RCP scenarios, and may
- 1850 therefore represent the worst-case scenario for reasonably anticipated climate change.
- 1851 In the models we also included the following variable:
- Human influence index as A. saligna, like many invasive species, is likely to associate with 1852• anthropogenically disturbed habitats. We used the Global Human Influence Index Dataset of the Last of 1853 the Wild Project (Wildlife Conservation Society - WCS & Center for International Earth Science 1854 Information Network - CIESIN - Columbia University, 2005), which is developed from nine global data 1855 layers covering human population pressure (population density), human land use and infrastructure (built-1856 up areas, night-time lights, land use/land cover) and human access (coastlines, roads, railroads, navigable 1857 rivers). The index ranges between 0 and 1 and was log+1 transformed for the modelling to improve 1858 1859 normality.
- 1860 Species occurrence data were obtained from the Global Biodiversity Information Facility (GBIF), 1861 iNaturalist, USGS Biodiversity Information Serving Our Nation (BISON), Integrated Digitized 1862 Biocollections (iDigBio) and supplemented with data from the literature and from **original data collected**

by the authors of this PRA in the field in the period 2015–2017. We scrutinised occurrence records from regions where the species is not known to be well established and removed any that appeared to be dubious or where the georeferencing was too imprecise (e.g. records referenced to a country or island centroid) or outside of the coverage of the predictor layers (e.g. small island or coastal occurrences). The remaining records were gridded at a 0.25 x 0.25-degree resolution for modelling (Figure 1). Following this, there were 4490 georeferenced records and 707 grid cells with established occurrence records available for the modelling (Figure 1).

1870



1871

Figure 1. The selection of occurrence records of *Acacia saligna* (naturalised and casual occurrences) usedin the modelling of climatic suitability in current and future climate.

1874

1888

1889

1890

1875 *Species distribution model*

1876 A presence-background (presence-only) ensemble modelling strategy was employed using the BIOMOD2 1877 R package v3.3-7 (Thuiller et al., 2009; Thuiller et al., 2014). These models contrast the environment at 1878 the species' occurrence locations against a random sample of the global background environmental conditions (often termed 'pseudo-absences') in order to characterise and project suitability for occurrence. 1879 This approach has been developed for distributions that are in equilibrium with the environment. Because 1880 1881 invasive species' distributions are not at equilibrium and subject to dispersal constraints at a global scale, we took care to minimise the inclusion of locations suitable for the species but where it has not been able 1882 1883 to disperse to. Therefore, the background sampling region included:

- The area accessible by native *A. saligna* populations, in which the species is likely to have had sufficient time to disperse to all locations. To define the native range, we divided Australian records into native west coast populations and non-native populations on the south east. Then the accessible region was defined as a polygon bounding all native occurrences in Australia; AND
 - A relatively small 25 km buffer around all non-native occurrences (including Australian ones), encompassing regions likely to have had high propagule pressure for introduction by humans and/or dispersal of the species; AND
- Regions where we have an *a priori* expectation of high unsuitability for the species (see Figure 2). Absence from these regions is considered to be irrespective of dispersal constraints. The following rules were applied to define a region expected to be highly unsuitable for *A. saligna* at the spatial scale of the model:
- Mean minimum temperature of the coldest month (Bio6). *A. saligna* is sensitive to severe frosts and the coldest occurrence has Bio6 = 0 to -5 °C suggesting this is its minimum tolerance.
- Mean temperature of the warmest quarter (Bio10). All *A. saligna* were in regions warmer than this, with the exception of a single outlying record that had Bio10 = 15 °C.

1899 Within this sampling region there will be substantial spatial biases in recording effort, which may 1900 interfere with the characterisation of habitat suitability. Specifically, areas with a large amount of recording effort will appear more suitable than those without much recording, regardless of the 1901 underlying suitability for occurrence. Therefore, a measure of vascular plant recording effort was made 1902 by querying the Global Biodiversity Information Facility application programming interface (API) for the 1903 1904 number of phylum Tracheophyta records in each 0.25 x 0.25-degree grid cell. The sampling of background grid cells was then weighted in proportion to the Tracheophyte recording density. Assuming 1905 1906 Tracheophyte recording density is proportional to recording effort for the focal species, this is an 1907 appropriate null model for the species' occurrence.

1908 To sample as much of the background environment as possible, without overloading the models with too 1909 many pseudo-absences, ten background samples of 10,000 randomly chosen grid cells were obtained 1910 (Figure 2).

1911

1912 Table 1. Climate profiles for the four main 'variants' described for *Acacia saligna* based on
1913 meteorological data representative of natural populations in the native range (data generated from
1914 Houlder *et al.*, 2000 and the Bureau of Meteorology website as reported by McDonald *et al.*, 2007).

1915

Variant	Altitudinal range (m)	Mean max. hottest month (°C)	Mean min. coldest month (°C)	Lowest min. temperature recorded (°C)	Mean annual rainfall (mm)
'Typical'	100-350	28-39	5–9	- 5	250-650
'Tweed River'	150-300	30–31	4–6	- 4	700–1000
'Cyanophylla'	0–90	28–33	8-10	0	750–900
'Forest'	5-300	27-30	6–8	- 4	800–1000

1916

1917

1918 Table 2. Climate profiles for the four subspecies described for *Acacia saligna* in the native range based1919 on FloraBank [Accessed 25 October 2017].

~~~

1920

|                                       | Climate parameters / tolerances |                                 |                                                       |                                                       |                    |  |  |  |  |  |
|---------------------------------------|---------------------------------|---------------------------------|-------------------------------------------------------|-------------------------------------------------------|--------------------|--|--|--|--|--|
| Acacia saligna<br>subspecies          | Mean annual<br>rainfall (mm)    | Mean annual<br>temperature (°C) | Mean max.<br>temperature of the<br>hottest month (°C) | Mean min.<br>temperature of the<br>coldest month (°C) | Frosts per<br>year |  |  |  |  |  |
| A. saligna subsp.<br>lindleyi         | 250-650                         | 15–21                           | 28–39                                                 | 5–9                                                   | up to 20           |  |  |  |  |  |
| A. saligna subsp.<br>'pruinescens' ms | 350-1200                        | 15-18                           | 26–30                                                 | 4–9                                                   | up to 20           |  |  |  |  |  |
| A. saligna subsp.<br>saligna          | 500–900                         | 15–21                           | 26–33                                                 | 7–10                                                  | frost free         |  |  |  |  |  |
| A. saligna subsp.<br>'stolonifera' ms | 800-1200                        | 15–18                           | 27–30                                                 | 6–8                                                   | frost free         |  |  |  |  |  |

1921

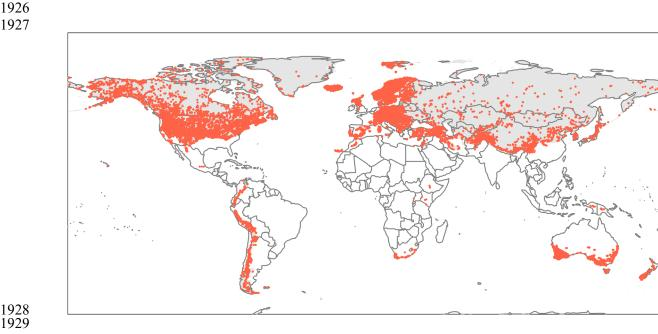
| Cl              | imate parame | ters / tolerances |  |
|-----------------|--------------|-------------------|--|
| Frost intensity | Altitudo     | Drought           |  |

| Acacia saligna<br>subspecies                          | Frost intensity                                | Altitude<br>(metres) | Drought    | Fire                       |
|-------------------------------------------------------|------------------------------------------------|----------------------|------------|----------------------------|
| A. saligna subsp.<br>lindleyi                         | light-moderate<br>(0 to - 5 °C)                | 100–350              | moderately | killed by<br>damaging fire |
| A. saligna subsp.<br>'pruinescens' ms                 | light–moderate $(0 \text{ to} - 5 \text{ °C})$ | 80–420               | sensitive  | killed by<br>damaging fire |
| A. saligna subsp.<br>saligna                          | light–moderate $(0 \text{ to} - 5 \text{ °C})$ | 0–90                 | sensitive  | killed by<br>damaging fire |
| <i>A. saligna</i> subsp.<br>' <i>stolonifera</i> ' ms | light–moderate $(0 \text{ to} - 5 \text{ °C})$ | 5-300                | _          | killed by damaging fire    |

1922

1923

1924



1930 Figure 2. Randomly selected background absences in the modelling of *Acacia saligna*, mapped as red 1931 points. Points are sampled from the native range, a small buffer around non-native occurrences and from 1932 areas expected to be highly unsuitable for the species (grey background region) and weighted by a proxy 1933 for plant recording effort.

1934

1935 Each dataset (i.e. combination of the presences and the individual background samples) was randomly 1936 split into 80% for model training and 20% for model evaluation. With each training dataset, nine 1937 statistical algorithms were fitted with the default BIOMOD2 settings and rescaled using logistic 1938 regression, except where specified below:

- 1939• Generalised linear model (GLM)
- 1940• Generalised boosting model (GBM)
- 1941• Generalised additive model (GAM) with a maximum of four degrees of freedom per smoothing spline.
- 1942• Classification tree algorithm (CTA)
- 1943• Artificial neural network (ANN)
- 1944• Flexible discriminant analysis (FDA)
- 1945• Multivariate adaptive regression splines (MARS)
- 1946• Random forest (RF)
- MaxEnt 1947•

1948 Since the background sample was much larger than the number of occurrences, prevalence fitting weights 1949 were applied to give equal overall importance to the occurrences and the background. Normalised 1950 variable importance was assessed and variable response functions were produced using BIOMOD2's 1951 default procedure. Model predictive performance was assessed by calculating the Area Under the 1952 Receiver-Operator Curve (AUC) for model predictions on the evaluation data, that were reserved from 1953 model fitting. AUC can be interpreted as the probability that a randomly selected presence has a higher 1954 model-predicted suitability than a randomly selected absence.

- 1955 An ensemble model was created by first rejecting poorly performing algorithms with relatively extreme 1956 low AUC values and then averaging the predictions of the remaining algorithms, weighted by their AUC.
- 1957 To identify poorly performing algorithms, AUC values were converted into modified z-scores based on 1958 their difference to the median and the median absolute deviation across all algorithms (Iglewicz and
- 1959 Hoaglin, 1993). Algorithms with z < -2 were rejected. In this way, ensemble projections were made for
- 1960 each dataset and then averaged to give an overall suitability.

#### **1962 4.4 – Results: current climate**

- 1963 The ensemble model suggested that suitability for A. saligna was most strongly determined by the
- 1964 minimum temperature of the coldest month, mean temperature of the warmest quarter, and precipitation
- 1965 of warmest quarter (Table 1). From figure 3, the ensemble model estimated the optimum conditions for
- 1966 occurrence at approximately:
- 1967• Minimum temperature of the coldest month = >50% suitability for 0 12 °C;
- 1968• High Mean temperature of the warmest quarter;
- 1969• Low precipitation of the warmest quarter.
- 1970 Precipitation of coldest quarter and Human influence index had little influence on the model predictions
- (Table 1, Figure 3). All these estimates are conditional on the other predictors being at their median valuein the data used in model fitting.
- There was substantial variation among modelling algorithms in the partial response plots (Figure 3). In part this will reflect their different treatment of interactions among variables. Since partial plots are made with other variables held at their median, there may be values of a particular variable at which this does not provide a realistic combination of variables to predict from. It also demonstrates the value of an
- 1977 ensemble modelling approach in averaging out the uncertainty between algorithms.
- 1978 Global projection of the model in current climatic conditions indicates that the native and known invaded 1979 records generally fell within regions predicted to have high suitability (Figure 4). The model predicts 1980 potential for further expansion of the non-native range of the species into southeast Australia, south 1981 Africa, temperate and Mediterranean regions of South America, Mexico and the west coast of USA. 1982 Interestingly, several regions with unreliable records of A. saligna (see Figure 1) were also modelled as 1983 potentially suitable, including the east coast of USA and southeast Brazil. Elsewhere, large areas of 1984 Africa, the Middle East, India, south Asia and north Australia were projected as being potentially 1985 climatically suitable for A. saligna invasion (Figure 4).
- 1986 The projection of suitability in Europe and the Mediterranean region suggests that *A. saligna* may be 1987 capable of establishing further populations in Portugal and southern Spain, coast of France, Italy, the 1988 Adriatic coast, Cyprus and Greece (Figure 5). There are also areas of marginal suitability predicted for 1989 coastline of North Africa (Figure 5). The main limiting factor preventing further predicted suitability 1990 appeared to be low winter temperatures.
- 1991

#### 1992 **4.5 – Results: future climate projection**

1993 According to the climatic projection in 2070, the endangered area in the European Union will increase 1994 compared with the projection in the current climate. The model includes a high suitability in the 1995 Mediterranean Biogeographical region in Croatia, Cyprus, Italy, France, Greece, Malta, Portugal, Slovenia and Spain, and in the generality of the Mediterranean islands, as well as in the Black Sea 1996 1997 Biogeographical region in Bulgaria and Romania. The model includes a high suitability in the Atlantic 1998 Region in France, Southern England, Belgium, Netherlands and North Germany. Part of the Continental 1999 Region in Denmark is included as well. The Alpine Region is unsuitable to establishment of A. saligna. 2000 The suitability maps for the 4 Acacia saligna subspecies have a very similar trend and shape, however, 2001 the total size of endangered area is higher for A. saligna subsp. lindleyi and A. saligna subsp. pruinescens, 2002 than in the case of A. saligna subsp. saligna and A. saligna subsp. stolonifera. For example, for A. saligna 2003 subsp. saligna and A. saligna subsp. stolonifera in East Europe are very likely not at risk, possibly 2004 because they may be conditioned by low temperatures. On the contrary, A. saligna subsp. lindlevi and A. 2005 saligna subsp. pruinescens are likely to occupy a larger part of the Continental biogeographical region 2006 and are also predicted to be able to establish in the Pannonian biogeographical region (Hungary).

In the current climate the main limiting factor preventing further predicted suitability appears to be low winter temperatures. Nevertheless, this factor in the future projection has been overcome, since is shown a high suitability in colder regions. For example, for *A. saligna* subsp. *lindleyi* and *A. saligna* subsp. *pruinescens* where before the suitability was almost zero, in the future would seem an event with high probability of establishment, e.g., in **Germany**, **Poland**, **Denmark** and **South Sweden**. In this way, the 2010 2070 model projection may underestimate the suitable range in the colder areas like mentioned before,

- 2013 since the key factor limiting spread in the EU is considered to be the severity and frequency of frosts.
- This may be linked to the coarse-scale modelling that does not capture local/habitat environmental conditions. Certain changes would favour *Acacia* species, however, if frosts are still likely to occur, or increase in severity and frequency, then this will more than counter any positive effects.
- 2017
- 2018

Table 3. Summary of the cross-validation predictive performance (AUC) and variable importance of the fitted model algorithms and the ensemble (AUC-weighted average of the best performing seven algorithms) for the four subspecies of *A. saligna*. Results are the average from models fitted to ten different background samples of the data.

<sup>2025</sup> 

|           |                   | Variable importance for A. saligna subsp. lindleyi |                                        |                                        |                                  |                             |  |
|-----------|-------------------|----------------------------------------------------|----------------------------------------|----------------------------------------|----------------------------------|-----------------------------|--|
| Algorithm | Predictive<br>AUC | Minimum<br>temperature of<br>coldest month         | Mean temperature<br>of warmest quarter | Precipitation of<br>warmest<br>quarter | Precipitation of coldest quarter | Human<br>Influence<br>Index |  |
| GLM       | 0.9460            | 66.7                                               | 33.0                                   | 0.1                                    | 0.0                              | 0.1                         |  |
| GBM       | 0.9436            | 62.7                                               | 36.2                                   | 0.1                                    | 0.1                              | 0.9                         |  |
| GAM       | 0.9502            | 62.9                                               | 36.8                                   | 0.2                                    | 0.0                              | 0.1                         |  |
| CTA       | 0.9420            | 62.9                                               | 37.1                                   | 0.0                                    | 0.0                              | 0.0                         |  |
| ANN       | 0.9462            | 62.6                                               | 32.6                                   | 1.4                                    | 0.5                              | 1.4                         |  |
| FDA       | 0.9474            | 83.2                                               | 6.3                                    | 4.8                                    | 3.0                              | 0.2                         |  |
| MARS      | 0.9470            | 70.9                                               | 27.9                                   | 0.4                                    | 0.5                              | 0.0                         |  |
| RF        | 0.9072            | 58.6                                               | 19.4                                   | 7.9                                    | 5.1                              | 5.1                         |  |
| MAXENT    | 0.9426            | 72.2                                               | 7.6                                    | 15.5                                   | 0.5                              | 0.1                         |  |
| Ensemble  | 0.9476            | 68.7                                               | 25.8                                   | 3.2                                    | 0.7                              | 0.4                         |  |

2026

|           |                   | Variable importance for A. saligna subsp. pruinescens |                                        |                                        |                                  |                             |  |
|-----------|-------------------|-------------------------------------------------------|----------------------------------------|----------------------------------------|----------------------------------|-----------------------------|--|
| Algorithm | Predictive<br>AUC | Minimum<br>temperature of<br>coldest month            | Mean temperature<br>of warmest quarter | Precipitation of<br>warmest<br>quarter | Precipitation of coldest quarter | Human<br>Influence<br>Index |  |
| GLM       | 0.9450            | 68.2                                                  | 31.3                                   | 0.2                                    | 0.0                              | 0.2                         |  |
| GBM       | 0.9420            | 63.3                                                  | 35.6                                   | 0.2                                    | 0.1                              | 0.8                         |  |
| GAM       | 0.9464            | 64.4                                                  | 35.1                                   | 0.3                                    | 0.0                              | 0.1                         |  |
| CTA       | 0.9396            | 62.9                                                  | 37.1                                   | 0.0                                    | 0.0                              | 0.0                         |  |
| ANN       | 0.9482            | 65.0                                                  | 30.5                                   | 1.6                                    | 0.4                              | 1.2                         |  |
| FDA       | 0.9438            | 84.9                                                  | 5.4                                    | 4.6                                    | 2.5                              | 0.2                         |  |
| MARS      | 0.9432            | 72.5                                                  | 26.5                                   | 0.4                                    | 0.5                              | 0.0                         |  |
| RF        | 0.9066            | 58.6                                                  | 19.9                                   | 8.0                                    | 4.5                              | 5.0                         |  |
| MAXENT    | 0.9396            | 73.0                                                  | 7.1                                    | 15.2                                   | 0.3                              | 0.0                         |  |
| Ensemble  | 0.9454            | 68.7                                                  | 28.8                                   | 1.0                                    | 0.5                              | 0.3                         |  |

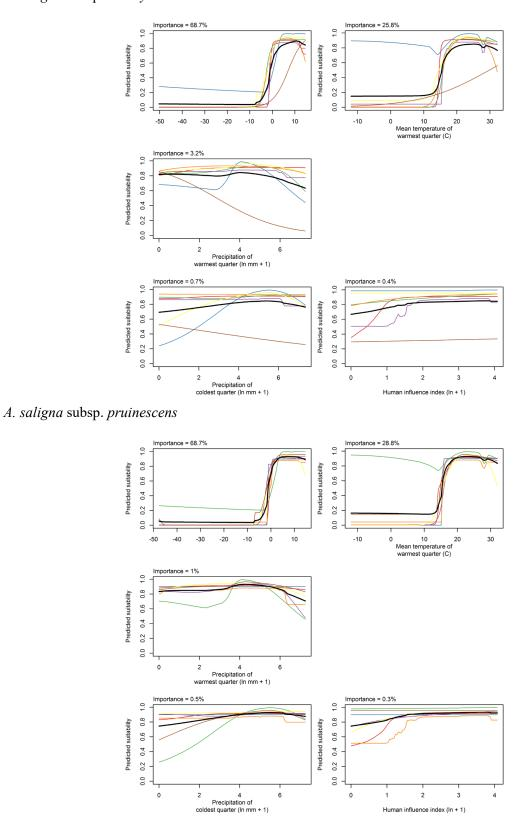
2027

#### Variable importance for A. saligna subsp. saligna

| Algorithm | Predictive<br>AUC | Minimum<br>temperature of<br>coldest month | Mean temperature<br>of warmest quarter | Precipitation of<br>warmest<br>quarter | Precipitation of coldest quarter | Human<br>Influence<br>Index |  |  |  |  |
|-----------|-------------------|--------------------------------------------|----------------------------------------|----------------------------------------|----------------------------------|-----------------------------|--|--|--|--|
| GLM       | 0.9504            | 76.2                                       | 22.6                                   | 0.7                                    | 0.0                              | 0.0                         |  |  |  |  |
| GBM       | 0.9480            | 71.3                                       | 28.0                                   | 0.2                                    | 0.1                              | 0.2                         |  |  |  |  |
| GAM       | 0.9514            | 74.0                                       | 25.0                                   | 0.8                                    | 0.1                              | 0.0                         |  |  |  |  |
| CTA       | 0.9406            | 70.6                                       | 28.7                                   | 0.0                                    | 0.1                              | 0.3                         |  |  |  |  |
| ANN       | 0.9506            | 70.5                                       | 22.6                                   | 2.8                                    | 0.7                              | 0.6                         |  |  |  |  |
| FDA       | 0.9490            | 92.9                                       | 2.4                                    | 3.1                                    | 0.8                              | 0.0                         |  |  |  |  |
| MARS      | 0.9508            | 79.8                                       | 19.6                                   | 0.4                                    | 0.2                              | 0.0                         |  |  |  |  |
| RF        | 0.9212            | 66.2                                       | 14.9                                   | 7.9                                    | 3.6                              | 3.5                         |  |  |  |  |
| MAXENT    | 0.9450            | 76.3                                       | 6.3                                    | 12.2                                   | 0.1                              | 1.0                         |  |  |  |  |
| Ensemble  | 0.9500            | 77.3                                       | 18.1                                   | 2.9                                    | 0.3                              | 0.3                         |  |  |  |  |

|           |                   | Variable importance for A. saligna subsp. stolonifera |                                        |                                        |                                  |                             |  |  |  |
|-----------|-------------------|-------------------------------------------------------|----------------------------------------|----------------------------------------|----------------------------------|-----------------------------|--|--|--|
| Algorithm | Predictive<br>AUC | Minimum<br>temperature of<br>coldest month            | Mean temperature<br>of warmest quarter | Precipitation of<br>warmest<br>quarter | Precipitation of coldest quarter | Human<br>Influence<br>Index |  |  |  |
| GLM       | 0.9480            | 69.1                                                  | 30.5                                   | 0.1                                    | 0.0                              | 0.2                         |  |  |  |
| GBM       | 0.9448            | 63.9                                                  | 34.7                                   | 0.1                                    | 0.1                              | 1.0                         |  |  |  |
| GAM       | 0.9516            | 65.6                                                  | 34.0                                   | 0.2                                    | 0.1                              | 0.1                         |  |  |  |
| CTA       | 0.9440            | 63.6                                                  | 36.4                                   | 0.0                                    | 0.0                              | 0.0                         |  |  |  |
| ANN       | 0.9494            | 65.3                                                  | 29.5                                   | 1.9                                    | 0.6                              | 1.5                         |  |  |  |
| FDA       | 0.9484            | 84.8                                                  | 5.6                                    | 4.5                                    | 2.5                              | 0.2                         |  |  |  |
| MARS      | 0.9486            | 73.0                                                  | 25.8                                   | 0.5                                    | 0.5                              | 0.0                         |  |  |  |
| RF        | 0.9134            | 58.9                                                  | 19.8                                   | 7.6                                    | 5.0                              | 4.8                         |  |  |  |
| MAXENT    | 0.9444            | 74.0                                                  | 7.4                                    | 14.2                                   | 0.6                              | 0.0                         |  |  |  |
| Ensemble  | 0.9488            | 70.8                                                  | 23.9                                   | 3.1                                    | 0.6                              | 0.4                         |  |  |  |

2036 A. saligna subsp. lindleyi







A. saligna subsp. saligna (right)

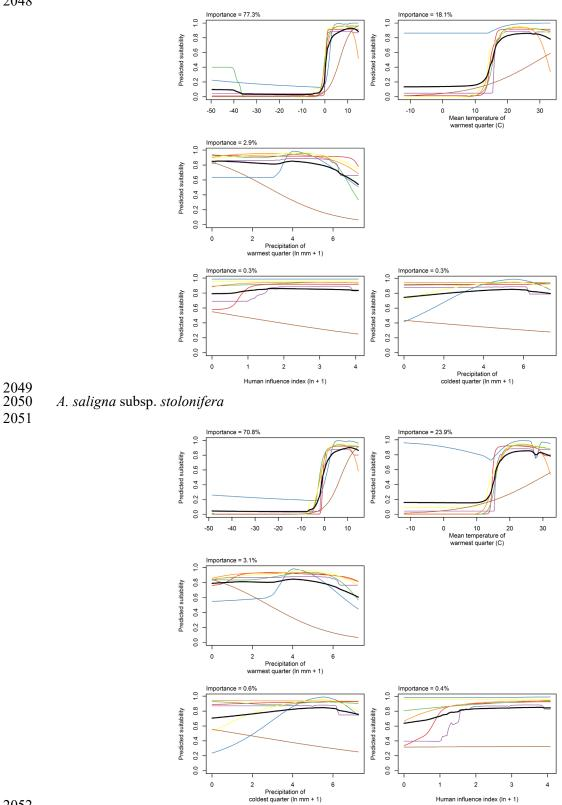
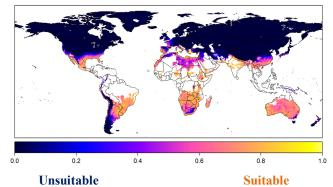


Figure 3. Partial response plots from the fitted models for the four subspecies of A. saligna, ordered from most to least important. Thin coloured lines show responses from the seven algorithms, while the thick black line is their ensemble. In each plot, other model variables are held at their median value in the training data. Some of the divergence among algorithms is because of their different treatment of interactions among variables.

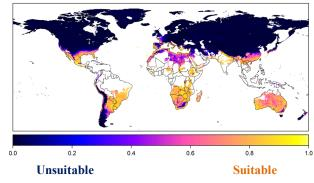
2059 2060 (a) *A* 

(a) *A. saligna* subsp. *lindleyi* 

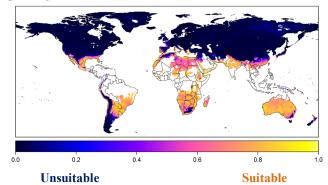


2061 2062

(b) A. saligna subsp. pruinescens

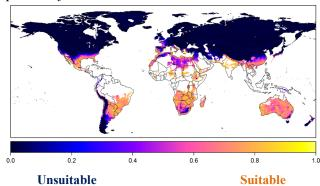


2063Unsuita2064(c) A. saligna subsp. saligna



2065 2066

(d) A. saligna subsp. stolonifera



2067

Figure 4. Projected global suitability for the four subspecies of *Acacia saligna* establishment in the current climate. For visualisation, the projection has been aggregated to a  $0.5 \times 0.5$ -degree resolution, by taking the maximum suitability of constituent higher resolution grid cells. Values > 0.5 may be suitable for the species. The white areas have climatic conditions outside the range of the training data so were excluded from the projection.



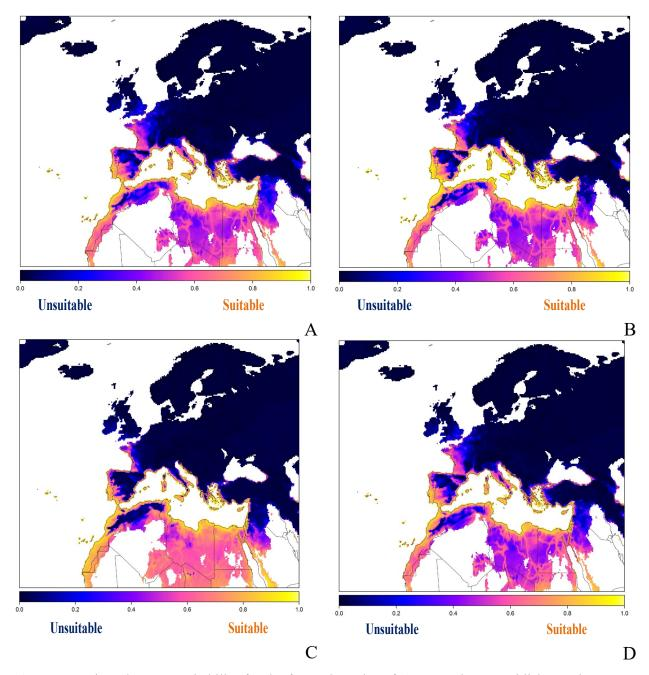


Figure 5. Projected current suitability for the four subspecies of *Acacia saligna* establishment in Europe and the Mediterranean region. The white areas have climatic conditions outside the range of the training data so were excluded from the projection. (A) *A. saligna* subsp. *lindleyi*, (B) *A. saligna* subsp. *pruinescens*, (C) *A. saligna* subsp. *saligna* and (D) *A. saligna* subsp. *stolonifera*. There are also areas of marginal suitability predicted for coastline of North Africa, as well as for the Black sea coast for the *pruinescens*' subspecies (Bulgaria and Romania).

- 2082
- 2083

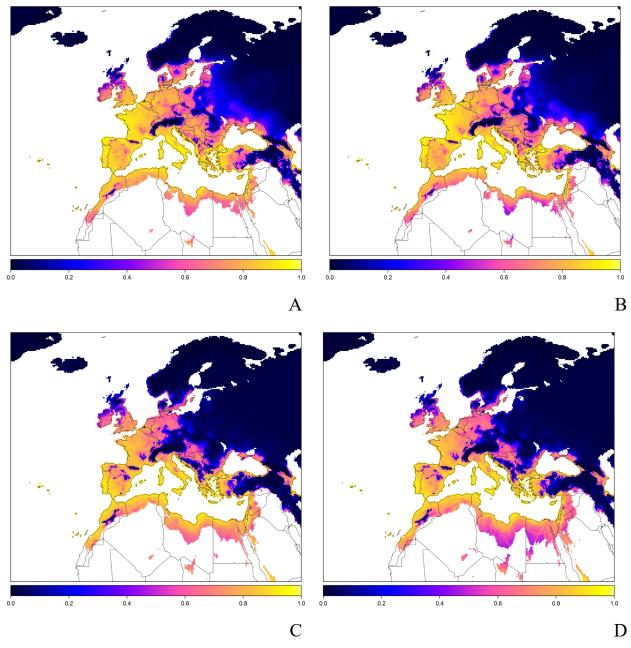


Figure 6. Projected suitability for the four subspecies of *Acacia saligna* establishment in Europe and the
Mediterranean region in the 2070s under climate change scenario RCP8.5. (A) *A. saligna* subsp. *lindleyi*,
(B) *A. saligna* subsp. *pruinescens*, (C) *A. saligna* subsp. *saligna* and (D) *A. saligna* subsp. *stolonifera*.

### 2091 MAPS DISCLAIMER

2092

The presentation of maps therein does not imply the expression of any opinion whatsoever by the Authors and the PRA itself concerning the legal status of any country, area or territory or of its authorities, or concerning the delimitation of its borders. The depiction and use of boundaries, geographic names and related data shown on maps and included in lists, tables, documents, and databases on this PRA are not warranted to be error free nor do they necessarily imply official endorsement or acceptance by the PRA document.

#### 2101 **Caveats to the modelling**

There was considerable uncertainty as to the status of the *A. saligna* distribution records obtained from global databases such as GBIF. We used expert opinion to filter out records that were potentially unreliable, but it is possible that some true *A. saligna* were lost. The potential effect of this could be to underestimate the range of conditions under which the species could establish.

2106 To remove spatial recording biases, the selection of the background sample was weighted by the density

- 2107 of Tracheophyte records on the Global Biodiversity Information Facility (GBIF). While this is preferable
- 2108 to not accounting for recording bias at all, a number of factors mean this may not be the perfect null
- 2109 model for species occurrence:
- 2110• The GBIF API query used to did not appear to give completely accurate results. For example, in a small
- 2111 number of cases, GBIF indicated no Tracheophyte records in grid cells in which it also yielded records of
- 2112 the focal species.
- 2113• We located additional data sources to GBIF, which may have been from regions without GBIF records.
- 2114 Other variables potentially affecting the distribution of the species, such as soil nutrients or soil pH were 2115 not included in the model.
- 2116 Model outputs were classified as suitable or unsuitable using a threshold of 0.5, effectively a 'prevalence
- 2117 threshold' given the prevalence weighting of model-fitting. There is disagreement about the best way to
- select suitability thresholds, so we evaluated the threshold selected by the commonly-used 'minROCdist'
- 2119 method. This would have selected a threshold of 0.48, slightly increasing the region predicted to be 2120 suitable.
- In an expected global warming scenario with higher temperatures and  $CO_2$  levels (IPCC 2013), with acacias growing at higher rates and producing canopies with denser foliage, reducing light availability for understory species, the invasiveness of these species could be severely increased (Souza-Alonso *et al.*)
- 2123 understory species, the invasiveness of these species could be severely increased (Souza-Alonso *et al.* 2124 2017).
- 2125
- 2126
- 2127